





TABLE OF CONTENTS

CUSTOMER SERVICE - QUICK REFERENCE GUIDE

pg.2

QUICK SHIP PROGRAM

pg.3

DISCONTINUED PRODUCT SUMMARY

pg.12

MEDICINE CABINETS

pg.14

NICHES

pg.130

LIGHTING

pg.134

MIRRORS

pg 168

VANITIES

pg.217

CRAFT SERIES - VANITIES, MEDICINE CABINETS, AND MIRRORS

pg 297

MAGNIFICATION MIRRORS

pg.361

ACCESSORIES

pg.363

SAMPLES

pg. 377

FREIGHT AND RETURN POLICY

pg.387

WARRANTY AND TERMS AND CONDITIONS

pg.389

WARRANTY REQUEST FORM

pg.390

MODEL NUMBER INDEX

pg.391

COLORS AND FINISHES

pg.420



Product updates will
happen throughout 2025.
Scan here to ensure you
have the latest pricing.





CUSTOMER SERVICE - QUICK REFERENCE GUIDE

CALL 800-877-2376 FOR:

Design Specification Questions

Installation Questions

Placing an Order

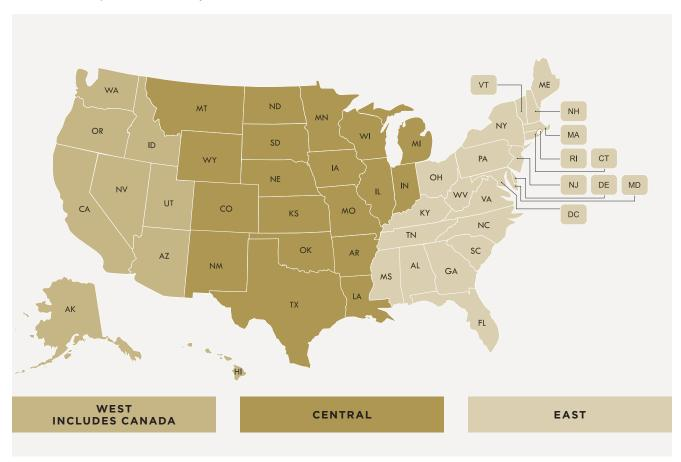
Order Status Check

Warranty

Replacement Parts

Returns

Commerical Specification Projects



If you prefer email, and are a HOMEOWNER OR CONTRACTOR contact us at:

CustomerService@Robern.com.

If you prefer email, and are a SHOWROOM, DISTRIBUTOR OR DESIGNER/SPECIFIER contact us at:

RobernEast@Robern.com = East Region

RobernCentral@Robern.com = Central Region

RobernWest@Robern.com = West Region

RobernCanada@Robern.com = Canada Region

If you prefer email, and are interested in CUSTOM PROJECT SOLUTIONS (for commercial specification projects), contact us at: Custom@Robern.com.

Hours of Operation: Monday - Friday, 8am - 6pm EST





Robern Quick Ship Program is intended for use by Robern's dealers only.

Robern Quick Ship orders must be placed on a separate P.O. Please clearly mark the order "Quick Ship". Maximum order value for Quick Ship order \$10,000 net.

Net order must exceed \$2000 to get freight pre-paid by Robern. If order does not exceed \$2000, shipping charges will apply.

All Robern sales and shipping conditions will apply.

Orders will ship within 72 hours of receipt of order.

Quick Ship orders are non-cancelable.

MODEL NO.	PRODUCT	PRICE USD	PRICE CAD	PAGE
Uplift _® Tech Medicine Cabine	ets			
UC30276FPNE2N	30" x 27" x 6", Non-Lit, Electric Upgrade	\$3,579	\$4,899	41
UC30276RP3E2N	$30^{\prime\prime}$ x $27^{\prime\prime}$ x $6^{\prime\prime},$ Perimeter Lit, Warm White (2700K), Dimmable, Electric Upgrade	\$4,299	\$5,899	41
UC30276RP3E4N	$30^{\prime\prime}$ x $27^{\prime\prime}$ x $6^{\prime\prime},$ Perimeter Lit, Warm White (2700K), Dimmable, Electric+ Upgrade	\$4,979	\$6,829	41
UC30276RPTE4N	$30^{\prime\prime}$ x $27^{\prime\prime}$ x $6^{\prime\prime}$, Perimeter Lit, Dimmable, Electric+ with TUN Upgrade	\$5,229	\$7,149	41
UC36276RP3E2N	$36^{\prime\prime} \times 27^{\prime\prime} \times 6^{\prime\prime},$ Perimeter Lit, Warm White (2700K), Dimmable, Electric Upgrade	\$4,979	\$6,829	41
UC36276RP3E4N	$36^{\prime\prime} \times 27^{\prime\prime} \times 6^{\prime\prime},$ Perimeter Lit, Warm White (2700K), Dimmable, Electric+ Upgrade	\$5,679	\$7,779	41
UC36276RPTE4N	$36^{\prime\prime} \times 27^{\prime\prime} \times 6^{\prime\prime},$ Perimeter Lit, Dimmable, Electric+ with TUN Upgrade	\$5,879	\$8,049	41
UC48276RP3E2N	$48^{\prime\prime}$ x $27^{\prime\prime}$ x $6^{\prime\prime}$, Perimeter Lit, Warm White (2700K), Dimmable, Electric Upgrade	\$5,879	\$8,049	41
UC48276RP3E4N	$48^{\prime\prime}$ x $27^{\prime\prime}$ x $6^{\prime\prime},$ Perimeter Lit, Warm White (2700K), Dimmable, Electric+ Upgrade	\$6,579	\$8,999	41
UC48276RPTE4N	$48^{\prime\prime}$ x $27^{\prime\prime}$ x $6^{\prime\prime}$, Perimeter Lit, Dimmable, Electric+ with TUN Upgrade	\$6,799	\$9,329	41
AiO _® Medicine Cabinets		PRICE USD	PRICE CAD	
AC2430D4P1LW	24"W×30"H×4"D, Left Hinge, LUM Lighting, 2700K	\$2,979	\$3,949	47
AC2430D4P1L	24"W × 30"H × 4"D, Left Hinge, LUM Lighting, 4000K	\$2,979	\$3,949	47
AC2430D4P1RW	24"W×30"H×4"D, Right Hinge, LUM Lighting, 2700K	\$2,979	\$3,949	47
AC2430D4P1R	24"W × 30"H × 4"D, Right Hinge, LUM Lighting, 4000K	\$2,979	\$3,949	47
AC2440D4P1LW	24"W × 40"H × 4"D, Left Hinge, LUM Lighting, 2700K	\$3,679	\$4,899	47
AC2440D4P1L	24" W × 40" H × 4" D, Left Hinge, LUM Lighting, 4000K	\$3,679	\$4,899	47
AC2440D4P1RW	24"W × 40"H × 4"D, Right Hinge, LUM Lighting, 2700K	\$3,679	\$4,899	47
AC2440D4P1R	24"W × 40"H × 4"D, Right Hinge, LUM Lighting, 4000K	\$3,679	\$4,899	47
AC3030D4P2LW	$30"\mathrm{W}\times30"\mathrm{H}\times4"\mathrm{D}$, Two Door, LUM Lighting, 2700K	\$3,549	\$4,729	47
AC3030D4P2L	$30"\mathrm{W}\times30"\mathrm{H}\times4"\mathrm{D}$, Two Door, LUM Lighting, $4000\mathrm{K}$	\$3,549	\$4,729	47
AC3040D4P2LW	$30"\mathrm{W}\times40"\mathrm{H}\times4"\mathrm{D}$, Two Door, LUM Lighting, 2700K	\$4,229	\$5,629	47
AC3040D4P2L	$30"\mathrm{W}\times40"\mathrm{H}\times4"\mathrm{D}$, Two Door, LUM Lighting, $4000\mathrm{K}$	\$4,229	\$5,629	47





MODEL NO.	PRODUCT	PRICE USD	PRICE CAD	PAGE
M Series Reserve™ Medic	cine Cabinets and Accessories			
MR2440D4FPE2	24" x 40" x 4", Polished Edge, Electric Upgrade	\$2,599	\$3,549	59
MR2436D4FPE2	24" x 36" x 4", Polished Edge, Electric Upgrade	\$2,349	\$3,229	58
MR2430D4FPE2	24" x 30" x 4", Polished Edge, Electric Upgrade	\$2,199	\$2,999	58
MR2440D4FPE4L	24" × 40" × 4", Polished Edge, Electric+ Upgrade, Left Hinge	\$3,799	\$5,199	59
MR2040D4FPE2	20" x 40" x 4", Polished Edge, Electric Upgrade	\$2,549	\$3,499	56
MR2440D6FPE2	24" x 40" x 6", Polished Edge, Electric Upgrade	\$2,899	\$3,979	59
MR2448D4FPE2	24" x 48" x 4", Polished Edge, Electric Upgrade	\$2,779	\$3,799	59
MR2036D4FPE2	20" x 36" x 4", Polished Edge, Electric Upgrade	\$2,299	\$3,149	56
MR2440D4FPE0	24" x 40" x 4", Polished Edge	\$1,949	\$2,679	59
MR2440D4FPE4R	24" × 40" × 4", Polished Edge, Electric+ Upgrade, Right Hinge	\$3,849	\$5,279	59
MR1640D4FPE2	16" x 40" x 4", Polished Edge, Electric Upgrade	\$2,349	\$3,229	54
MR3030D4FPE2	$30" \times 30" \times 4"$, Polished Edge, Electric Upgrade	\$3,199	\$4,379	61
MR2436D4FPE0	24" x 36" x 4", Polished Edge	\$1,699	\$2,329	58
MR2030D4FPE2	20" x 30" x 4", Polished Edge, Electric Upgrade	\$2,149	\$2,949	55
MR3030D4FPE0	30" x 30" x 4", Polished Edge	\$2,049	\$2,799	61
MR2030D4FPE0	20" x 30" x 4", Polished Edge	\$1,499	\$2,049	55
MR1630D4FPE2	16" x 30" x 4", Polished Edge, Electric Upgrade	\$1,899	\$2,599	53
MR2430D4FPE0	24" x 30" x 4", Polished Edge	\$1,549	\$2,129	58
MR3040D4FPE2	30" x 40" x 4", Polished Edge, Electric Upgrade	\$3,599	\$4,929	62
MR2436D6FPE2	24" x 36" x 6", Polished Edge, Electric Upgrade	\$2,649	\$3,629	59
MR2430D4FPE4L	24" × 30" × 4", Polished Edge, Electric+ Upgrade, Left Hinge	\$3,299	\$4,529	58
MR1636D4FPE2	16" x 36" x 4", Polished Edge, Electric Upgrade	\$2,049	\$2,799	53
MR2448D4FPE0	24" x 48" x 4", Polished Edge	\$2,129	\$2,929	59
MR1630D4FPE0	16" x 30" x 4", Polished Edge	\$1,249	\$1,699	53
MR2430D4FPE4R	24" × 30" × 4", Polished Edge, Electric+ Upgrade, Right Hinge	\$3,299	\$4,529	58
MR2040D4FPE0	20" x 40" x 4", Polished Edge	\$1,899	\$2,599	56
MR2436D4FPE4L	24" × 36" × 4", Polished Edge, Electric+ Upgrade, Left Hinge	\$3,499	\$4,799	58
VT-WIREORG	Wire Organizer, For M Series Reserve	\$49	\$69	365
HT-MAGORG	Magnetic Storage, For M Series Reserve	\$49	\$69	365
HT-ORGKIT	Organization Kit, 2 Storage Bins and Storage Tray, For M Series Reserve	\$109	\$149	365
VT-SPOMM	Adjustable Magnification Mirror, 5X Magnification	\$349	\$479	366
MPUSHKIT	Push-to-Open Kit	\$149	\$199	366
VT-PUSHKIT	Push-to-Open Kit, For M Series Reserve	\$119	\$149	366
EDGEPULL-84	Edge Pull Handle Kit, Polished Stainless Steel	\$199	\$279	366
P2SMKIT30D4P	Cabinet Side Kits, 4" x 30" x 2/25", Surface-Mount	\$149	\$199	367
P2SMKIT36D4P	Cabinet Side Kits, 4" x 36" x 2/25", Surface-Mount	\$349	\$449	367
P2SMKIT40D4P	Cabinet Side Kits, 4" x 40" x 2/25", Surface-Mount	\$349	\$449	368
P2SM-GKIT30D4P	Surface-Mount and Ganging Kits, 4" x 30" x 2/25"	\$329	\$429	370
P2SM-GKIT36D4P	Surface-Mount and Ganging Kits, 4" x 36" x 2/25"	\$449	\$599	370
P2SM-GKIT40D4P	Surface-Mount and Ganging Kits, 4" x 40" x 2/25"	\$449	\$599	370
HT-STORAGETRAY	Storage Tray, 6" W × ¼" H × 3" D	\$49	\$69	365





MODEL NO.	PRODUCT	PRICE USD	PRICE CAD	PAGE
Craft Series® Medicine Ca	abinets			
CC2444D4RC87TU	24" x 44" x 4", Aged Brass, Electric Upgrade	\$2,229	\$2,979	340
CC2034D4RC83TU	20" x 34" x 4", Matte Black, Electric Upgrade	\$1,899	\$2,529	340
CC2034D4RC87SC	20" x 34" x 4", Aged Brass, Slow-Close Hinges	\$1,579	\$2,099	340
CC2444D4RC84TU	24" x 44" x 4", Polished Stainless Steel, Electric Upgrade	\$2,229	\$2,979	340
CC2034D4RC87TU	20" x 34" x 4", Aged Brass, Electric Upgrade	\$1,899	\$2,529	340
CC2034D4RC83SC	20" x 34" x 4", Matte Black, Slow-Close Hinges	\$1,579	\$2,099	340
CC2034D4RC84SC	20" x 34" x 4", Polished Stainless Steel, Slow-Close Hinges	\$1,579	\$2,099	340
CC2034D4RC84TU	20" x 34" x 4", Polished Stainless Steel, Electric Upgrade	\$1,899	\$2,529	340
CC2444D4RC83TU	24" x 44" x 4", Matte Black, Electric Upgrade	\$2,229	\$2,979	340
CC2444D4RC84SC	$24^{\prime\prime}$ x $44^{\prime\prime}$ x $4^{\prime\prime}$, Polished Stainless Steel, Slow-Close Hinges	\$1,899	\$2,529	340
CC2444D4RC87SC	24" x 44" x 4", Aged Brass, Slow-Close Hinges	\$1,899	\$2,529	340
CC2444D4RC83SC	24" x 44" x 4", Matte Black, Slow-Close Hinges	\$1,899	\$2,529	340
CC2440D4TF68TU	24" x 40" x 4", Iron Black, Electric Upgrade	\$2,179	\$2,899	342
CC2440D4TF87TU	24" x 40" x 4", Aged Brass, Electric Upgrade	\$2,179	\$2,899	342
InLine 2.0 Lighting		PRICE USD	PRICE CAD	
MLC30IKSSVC	Modular, 3-1/2" x 30" x 15/16", Tunable (2700K - 5600K)	\$1,349	\$1,799	143
MLC40IKSSVC	Modular, 3-1/2" x 40" x 15/16", Tunable (2700K - 5600K)	\$1,599	\$2,129	143
MLC40IKSSVCK	Sconce, 3-1/2" x 40" x 1-1/4", Tunable (2700K - 5600K)	\$1,249	\$1,649	146
MLC48IKSS3D	Modular, 3-1/2" x 48" x 15/16", Dimmable (3000K)	\$1,379	\$1,829	143
MLC40IKSS3D	Modular, 3-1/2" x 40" x 15/16", Dimmable (3000K)	\$1,299	\$1,729	143
MLC36IKSS3D	Modular, 3-1/2" x 36" x 15/16", Dimmable (3000K)	\$1,249	\$1,649	143
MLC30IKSS3D	Modular, 3-1/2" x 30" x 15/16", Dimmable (3000K)	\$1,179	\$1,579	143
MLC40IKSS3DK	Sconce, 3-1/2" x 40" x 1-1/4", Dimmable (3000K)	\$1,079	\$1,429	146
MLC48IKSSVCK	Sconce, 3-1/2" x 48" x 1-1/4", Tunable (2700K - 5600K)	\$1,499	\$1,999	146
MLC30IKSS3DK	Sconce, 3-1/2" x 30" x 1-1/4", Dimmable (3000K)	\$1,029	\$1,379	146
MLC36IKSS3DK	Sconce, 3-1/2" x 36" x 1-1/4", Dimmable (3000K)	\$1,079	\$1,429	146
MLC48IKSSVC	Modular, 3-1/2" x 48" x 15/16", Tunable (2700K - 5600K)	\$1,849	\$2,449	143
MLC36IKSSVC	Modular, 3-1/2" x 36" x 15/16", Tunable (2700K - 5600K)	\$1,449	\$1,929	143
Tenor™ Lighting		PRICE USD	PRICE CAD	
JLA30DKSC3D77	Modular, 1-3/8" \times 30" \times 1-3/4", Diamond, Polished Nickel, Dimmable, (3000K)	\$979	\$1,349	155
JLA40RKSC3D76	Modular, 1-3/8" x 40" x 1-9/16", Round, Chrome, Dimmable, (3000K)	\$1,049	\$1,429	155
JLA40RKSC3D83	Modular, 1-3/8" x 40" x 1-9/16", Round, Matte Black, Dimmable, (3000K)	\$1,179	\$1,629	155
JLA40FKSCVC86	Modular, 1-3/8" x 40" x 2", Fluted, Brass, Tunable (2700K - 5600K)	\$1,728	\$2,379	155
JLA40FKSC3D83	Modular, 1-3/8" \times 40" \times 2", Fluted, Matte Black, Dimmable, (3000K)	\$1,179	\$1,629	155
JLA40FKSC3D77	Modular, 1-3/8" \times 40" \times 2", Fluted, Polished Nickel, Dimmable, (3000K)	\$1,179	\$1,629	155
JLA40DKSC3D76	Modular, 1-3/8" x 40" x 1-3/4", Diamond, Chrome Dimmable, (3000K)	\$1,049	\$1,429	155
JLA40FKSC3D76	Modular, 1-3/8" \times 40" \times 2", Fluted, Chrome, Dimmable, (3000K)	\$1,049	\$1,429	156





MODEL NO.	PRODUCT	PRICE USD	PRICE CAD	PAGE
JLA40FKSCVC83	Modular, 1-3/8" x 40" x 2", Fluted, Matte Black, Tunable (2700K - 5600K)	\$1,728	\$2,379	156
JLA36RKSC3D76	Modular, 1-3/8" \times 36" \times 1-9/16", Round, Chrome, Dimmable, (3000K)	\$949	\$1,299	157
JLA40RKSC3D86	Modular, 1-3/8" x 40" x 1-9/16", Round, Brass, Dimmable, (3000K)	\$1,179	\$1,629	157
JLA30FKSC3D77	Modular, 1-3/8" \times 30" \times 2", Fluted, Polished Nickel, Dimmable, (3000K)	\$979	\$1,349	156
JLA36FKSC3D76K	Sconce, 1-3/8" x 36" x 2", Fluted, Chrome, Dimmable, (3000K)	\$799	\$1,049	160
JLA36FKSCVC77	Modular, 1-3/8" \times 36" \times 2", Fluted, Polished Nickel, Tunable (2700K - 5600K)	\$1,628	\$2,229	156
JLA40FKSC3D76K	Sconce, 1-3/8" x 40" x 2", Fluted, Chrome, Dimmable, (3000K)	\$879	\$1,179	160
JLA40DKSCVC83	Modular, 1-3/8" x 40" x 1-3/4", Diamond, Matte Black, Tunable (2700K - 5600K)	\$1,728	\$2,379	155
JLA40DKSCVC76	Modular, 1-3/8" x 40" x 1-3/4", Diamond, Chrome, Tunable (2700K - 5600K)	\$1,598	\$2,199	155
JLA30RKSCVC77	Modular, 1-3/8" \times 30" \times 1-9/16", Round, Polished Nickel, Tunable (2700K - 5600K)	\$1,528	\$2,099	157
JLA40RKSC3D77	Modular, 1-3/8" x 40" x 1-9/16", Round, Polished Nickel, Dimmable, (3000K)	\$1,179	\$1,629	157
JLA40RKSCVC77	Modular, 1-3/8" \times 40" \times 1-9/16", Round, Polished Nickel, Tunable (2700K - 5600K)	\$1,728	\$2,379	157
JLA36RKSC3D83	Modular, 1-3/8" \times 36" \times 1-9/16", Round, Matte Black, Dimmable, (3000K)	\$1,079	\$1,479	157
JLA40RKSC3D76K	Sconce, 1-3/8" x 40" x 1-9/16", Round, Chrome, Dimmable, (3000K)	\$879	\$1,179	161
JLA30FKSC3D76	Modular, 1-3/8" x 30" x 2", Fluted, Chrome, Dimmable, (3000K)	\$849	\$1,149	156
JLA40DKSCVC77K	Sconce, 1-3/8" x 40" x 1-3/4", Diamond, Polished Nickel, Tunable (2700K - 5600K)	\$1,399	\$1,849	159
JLA36FKSCVC83K	Sconce, 1-3/8" x 36" x 2", Fluted, Matte Black, Tunable (2700K - 5600K)	\$1,329	\$1,779	160
JLA40FKSCVC86K	Sconce, 1-3/8" x 40" x 2", Fluted, Brass, Tunable 2700K - 5600K)	\$1,399	\$1,849	160
JLA36DKSC3D76	Modular, 1-3/8" \times 36" \times 1-3/4", Diamond, Chrome, Dimmable, (3000K)	\$949	\$1,299	155
JLA40RKSCVC83	Modular, 1-3/8" x 40" x 1-9/16", Round, Matte Black, Tunable (2700K - 5600K)	\$1,728	\$2,379	157
JLA36RKSC3D86	Modular, 1-3/8" x 36" x 1-9/16", Round, Brass, Dimmable, (3000K)	\$1,079	\$1,479	157
JLA40FKSC3D86	Modular, 1-3/8" x 40" x 2", Fluted, Brass, Dimmable, (3000K)	\$1,179	\$1,629	156
JLA40RKSCVC86K	Sconce, 1-3/8" x 40" x 1-9/16", Round, Brass, Tunable (2700K - 5600K)	\$1,399	\$1,849	161
JLA30DKSC3D76	Modular, 1-3/8" \times 30" \times 1-3/4", Diamond, Chrome, Dimmable, (3000K)	\$849	\$1,149	155
JLA40FKSC3D83K	Sconce, 1-3/8" x 40" x 2", Fluted, Matte Black, Dimmable, (3000K)	\$979	\$1,299	160





MODEL NO.	PRODUCT	PRICE USD	PRICE CAD	PAGE
JLA36FKSC3D86	Modular, 1-3/8" \times 36" \times 2", Fluted, Brass, Dimmable, (3000K)	\$1,079	\$1,479	156
JLA30FKSC3D77K	Sconce, 1-3/8" \times 30" \times 2", Fluted, Polished Nickel, Dimmable, (3000K)	\$829	\$1,099	160
JLA30DKSC3D83	Modular, 1-3/8" x 30" x 1-3/4", Diamond, Matte Black, Dimmable, (3000K)	\$979	\$1,349	155
JLA30FKSC3D86	Modular, 1-3/8" x 30" x 2", Fluted, Brass, Dimmable, (3000K)	\$979	\$1,349	156
JLA30DKSCVC76	Modular, 1-3/8" x 30" x 1-3/4", Diamond, Chrome, Tunable (2700K - 5600K)	\$1,398	\$1,929	155
JLA30DKSCVC76K	Sconce, 1-3/8" x 30" x 1-3/4", Diamond, Chrome, Tunable (2700K - 5600K)	\$1,149	\$1,529	159
JLA30RKSC3D83K	Sconce, 1-3/8" \times 30" \times 1-9/16", Round, Matte Black, Dimmable, (3000K)	\$829	\$1,099	161
Vesper _® Lighting		PRICE USD	PRICE CAD	
GLB30MLSS3D	2-3/4" W × 30" H × 4-5/8" D, Midline, 3000K	\$499	\$649	165
GLB36MLSS3D	2-3/4" W × 36" H × 4-5/8" D, Midline, 3000K	\$599	\$799	165
GLB40MLSS3D	2-3/4" W × 40" H × 4-5/8" D, Midline, 3000K	\$649	\$849	165
GLB30ULSS3D	2^{-3} // W × 30" H × 4-5/8" D, Outline, 3000 K	\$599	\$799	165
GLB36ULSS3D	2-3/4" W × 36" H × 4-5%" D, Outline, 3000K	\$649	\$849	165
GLB40ULSS3D	2-¾"W × 40"H × 4-%"D, Outline, 3000K	\$699	\$929	165
GLA30ELPS3D	1-¾"W × 30"H × 4-5%"D, Edgeline, 3000K	\$929	\$1,229	165
GLA36ELPS3D	1-3%"W × 36"H × 4-5%"D, Edgeline, 3000K	\$1,049	\$1,399	165
GLA40ELPS3D	1-3%"W × 40"H × 4-5%"D, Edgeline, 3000K	\$1,179	\$1,579	165
Vitality _® Lighted Mirrors		PRICE USD	PRICE CAD	
YM0030CPFPD3	30" Diameter × 1-¾"D, Perimeter, 3000K	\$1,279	\$1,699	199
YM0030CIFPD3	30" Diameter × 1-3/4" D, Inset, 3000K	\$1,329	\$1,779	199
YM0030CIFPD4	30" Diameter × 1-3/4" D, Inset, 4000K	\$1,329	\$1,779	199
YM0040CPFPD3	40" Diameter × 1-3/4" D, Perimeter, 3000K	\$1,529	\$2,029	199
YM0040CIFPD3	40" Diameter × 1-3/4"D, Inset, 3000K	\$1,649	\$2,199	199
YM0040CIFPD4	40" Diameter × 1-3/4"D, Inset, 4000K	\$1,649	\$2,199	199
YM2430RCFPD3	24" W × 30" H × 1-3/4" D, Column, 3000K	\$899	\$1,199	199
YM2430RCFPD4	24" W × 30" H × 1-3/4" D, Column, 4000K	\$899	\$1,199	199
YM2430RGFPD3	24" W × 30" H × 1-3/4" D, Glow, 3000 K	\$1,049	\$1,399	199
YM2430RSFPD3	24" W × 30" H × 1-¾" D, Edge Lit, 3000K	\$1,049	\$1,399	199
YM2430RPFPD3	24" W × 30" H × 1-3/4" D, Perimeter, 3000K	\$1,129	\$1,499	199
YM2430RIFPD3	24" W × 30" H × 1-3/4" D, Inset, 3000 K	\$1,199	\$1,599	199
YM2430RIFPD4	24" W × 30" H × 1-3/4" D, Inset, 4000 K	\$1,199	\$1,599	199
YM2430RPFPD3K	24" W × 30" H × 1-3/4" D, Perimeter, 3000K, Title 24	\$1,399	\$1,849	199
YM2440RCFPD3	24" W × 40" H × 1-3/4" D, Column, 3000 K	\$949	\$1,249	199
YM2440RCFPD4	24" W × 40" H × 1-3/4" D, Column, 4000K	\$949	\$1,249	199
YM2440RGFPD3	24" W × 40" H × 1-3/4" D, Glow, 3000K	\$1,099	\$1,449	199
YM2440RSFPD3	24" W × 40" H × 1-3/4" D, Edge Lit, 3000K	\$1,099	\$1,449	199
YM2440RPFPD3	24" W × 40" H × 1-3/4" D, Perimeter, 3000K	\$1,199	\$1,599	199
YM2440RIFPD3	24" W × 40" H × 1-3/4" D, Inset, 3000K	\$1,279	\$1,699	199





MODEL NO.	PRODUCT	PRICE USD	PRICE CAD	PAGE
YM2440RPFPD3K	24" W × 40" H × 1- $\frac{3}{4}$ " D, Perimeter, 3000K, Title 24	\$1,449	\$1,929	199
YM3030RCFPD4	$30"\mathrm{W}\times30"\mathrm{H}\times1\text{-}^{3}\!\!\!/^{2}\mathrm{D}$, Column, $4000\mathrm{K}$	\$1,079	\$1,429	199
YM3040RCFPD3	30" W × 40" H × 1-3/4" D, Column, 3000K	\$1,129	\$1,499	200
YM3040RCFPD4	30" W × 40" H × 1-3/4" D, Column, 4000 K	\$1,129	\$1,499	200
YM3040RGFPD3	30" W × 40" H × 1-3/4" D, Glow, 3000K	\$1,279	\$1,699	200
YM3040RSFPD3	30"W × 40"H × 1-3/4"D, Edge Lit, 3000K	\$1,279	\$1,699	200
YM3040RPFPD3	$30" \text{W} \times 40" \text{H} \times 1\text{-}^{3}\!\!\!/^{"} \text{D}$, Perimeter, 3000K	\$1,429	\$1,899	200
YM3040RIFPD3	30" W × 40" H × 1-3/4" D, Inset, 3000K	\$1,449	\$1,929	200
YM3040RIFPD4	30" W × 40" H × 1-3/4" D, Inset, 4000 K	\$1,449	\$1,929	200
YM3040RPFPD3K	$30^{\prime\prime}\text{W}\times40^{\prime\prime}\text{H}\times1\text{-}{}^{3}\!$	\$1,649	\$2,199	200
YM3630RCFPD3	36" W × 30" H × 1-3/4" D, Column, 3000K	\$1,199	\$1,599	200
YM3630RIFPD3	36" W × 30" H × 1-¾" D, Inset, 3000K	\$1,529	\$2,029	200
YM3640RCFPD3	$36"W \times 40"H \times 1-\frac{3}{4}"D$, Column, 3000K	\$1,279	\$1,699	200
YM3640RCFPD4	36"W × 40"H × 1-3/4"D, Column, 4000K	\$1,279	\$1,699	200
YM3640RGFPD3	36" W × 40" H × 1-3/4" D, Glow, 3000 K	\$1,449	\$1,929	200
YM3640RSFPD3	36" W × 40" H × 1-3/4" D, Edge Lit, 3000K	\$1,449	\$1,929	200
YM3640RPFPD3	$36" \text{W} \times 40" \text{H} \times 1\text{-}3\%$ " D, Perimeter, 3000K	\$1,529	\$2,029	200
YM3640RIFPD3	36" W × 40" H × 1-3/4" D, Inset, 3000 K	\$1,649	\$2,199	200
YM3640RIFPD4	36"W × 40"H × 1-3/4"D, Inset, 4000K	\$1,649	\$2,199	200
YM3640RPFPD3K	36" W \times 40" H \times 1- 3 ¼" D, Perimeter, 3000K, Title 24	\$1,799	\$2,399	200
Craft Series® Mirrors				
CM2444RC87	MIRROR, ROUND CORNER METAL 2444, AGD BRS	\$1,549	\$2,049	348
CM2444RC84	MIRROR, ROUND CORNER METAL 2444, POL SS	\$1,549	\$2,049	348
CM2444RC83	MIRROR, ROUND CORNER METAL 2444, MAT BLK	\$1,549	\$2,049	348
CM2034RC87	MIRROR, ROUND CORNER METAL 2034, AGD BRS	\$1,099	\$1,449	348
CM2034RC84	MIRROR, ROUND CORNER METAL 2034, POL SS	\$1,099	\$1,449	348
CM2034RC83	MIRROR, ROUND CORNER METAL 2034, MAT BLK	\$1,099	\$1,449	348
CM2440TF68	MIRROR, THIN FRAME METAL 2440, IRN BLACK	\$1,529	\$2,029	350
CM2440TF87	MIRROR, THIN FRAME METAL 2440, AGD BRASS	\$1,529	\$2,029	350
CM2440TF69	MIRROR, THIN FRAME METAL 2440, BR PEWTER	\$1,529	\$2,029	350
CM2033AR83	MIRROR, CRAFT ARCH 2033, MATTE BLACK	\$829	\$1,099	354
CM2033AR84	MIRROR, CRAFT ARCH 2033, POLISHED SS	\$829	\$1,099	354
CM2033AR86	MIRROR, CRAFT ARCH 2033, BRASS	\$829	\$1,099	354
CM2040PL83	MIRROR, CRAFT PILL 2040, MATTE BLACK	\$1,029	\$1,379	355
CM2040PL84	MIRROR, CRAFT PILL 2040, POLISHED SS	\$1,029	\$1,379	355
CM2040PL86	MIRROR, CRAFT PILL 2040, BRASS	\$1,029	\$1,379	355
Sculpt Series® Mirrors				
YM2033ANPFNZH83	HANGING ARCH 2033, MATTE BLACK	\$1,639	\$2,179	208
YM2033ANPFNZH84	HANGING ARCH 2033, POLISHED SS	\$1,639	\$2,179	208
YM2033ANPFNZH86	HANGING ARCH 2033, BRASS	\$1,639	\$2,179	208
YM2040SNPFNZH83	HANGING PILL 2040, MATTE BLACK	\$1,639	\$2,179	208
YM2040SNPFNZH84	HANGING PILL 2040, POLISHED SS	\$1,679	\$2,229	208





MODEL NO.	PRODUCT	PRICE USD	PRICE CAD	PAGE
YM2040SNPFNZH86 HANGING PILL 2040, BRASS		\$1,679	\$2,229	208
PL PORTRAY® Medicine Cal	pinets and Accessories	PRICE USD	PRICE CAD	
P2C2430D4FPMM	24" x 30", Polished Edge, Magnification Mirror Upgrade	\$979	\$1,299	90
P2C2430D4FPSC	24" x 30", Polished Edge, Slow-Close Hinges Upgrade	\$929	\$1,229	90
P2C2440D4FPSC	24" x 40", Polished Edge, Slow-Close Hinges Upgrade	\$1,049	\$1,399	91
P2C2O3OD4FPSC	20" x 30", Polished Edge, Slow-Close Hinges Upgrade	\$829	\$1,099	88
P2C2436D4FPSC	24" x 36", Polished Edge, Slow-Close Hinges Upgrade	\$999	\$1,329	91
P2C2440D4FPTU	24" x 40", Polished Edge, Electric Upgrade	\$1,499	\$1,999	91
P2C2O3OD4FPMM	20" x 30", Polished Edge, Magnification Mirror Upgrade	\$879	\$1,179	88
P2C2440D4FPFT	24" x 40", Polished Edge, Storage + Electric Upgrade	\$1,629	\$2,179	91
P2C2O4OD4FPSC	20" x 40", Polished Edge, Slow-Close Hinges Upgrade	\$999	\$1,329	89
P2C2436D4FPFT	24" x 36", Polished Edge, Storage + Electric Upgrade	\$1,579	\$2,099	91
P2C2436D4FPMM	24" x 36", Polished Edge, Magnification Mirror Upgrade	\$1,049	\$1,399	91
P2C2440D4FPMM	24" x 40", Polished Edge, Magnification Mirror Upgrade	\$1,129	\$1,499	91
P2C2O36D4FPSC	20" x 36", Polished Edge, Slow-Close Hinges Upgrade	\$929	\$1,229	89
P2C2O36D4FPMM	20" x 36", Polished Edge, Magnification Mirror Upgrade	\$979	\$1,299	89
P2C2436D4FPTU	24" x 36", Polished Edge, Electric Upgrade	\$1,449	\$1,929	91
P2C2472D4FPSC	24" x 72", Full Length, Polished Edge, Slow-Close Hinges Upgrade	\$3,329	\$4,429	92
P2C2430D4FPTU	24" x 30", Polished Edge, Electric Upgrade	\$1,379	\$1,829	90
P2C1630D4FPSC	16" x 30", Polished Edge, Slow-Close Hinges Upgrade	\$779	\$1,029	86
P2C2430D4FPFT	24" x 30", Polished Edge, Storage + Electric Upgrade	\$1,499	\$1,999	90
P2C2030D4FPTU	20" x 30", Polished Edge, Electric Upgrade	\$1,279	\$1,699	88
P2SMKIT30D4P	Cabinet Side Kits, 4" x 30" x 2/25", Surface-Mount	\$149	\$199	367
P2C2430D4FBSC	24" x 30", Bevel Edge, Slow-Close Hinges Upgrade	\$929	\$1,229	90
P2C2430D4FBMM	24" x 30", Bevel Edge, Magnification Mirror Upgrade	\$979	\$1,299	90
P2ELECTRIC	PORTRAY Electric Upgrade, 3-1/2" W × 4-15/16" H × 3-11/16" D	\$450	\$599	345
QUICKCADDY	PORTRAY Quick Caddy, 2-7/16" W × 3-1/2" H × 4-5/16" D	\$80	\$100	365
P2RMGKIT	Ganging Kits	\$87	\$129	370
P2SMEXTENDKIT	Extension Kit for > 72" W	\$149	\$199	370
P2SMKIT30D4P	Surface-Mount Kits, 30" H x 4" D	\$149	\$199	367
P2SMKIT36D4P	Surface-Mount Kits, 36" H x 4" D	\$349	\$449	367
P2SMKIT40D4P	Surface-Mount Kits, 40" H x 4" D	\$349	\$449	368
P2SM-GKIT30D4P	Surface-Mount and Ganging Kits, 4" x 30" x 2/25"	\$329	\$429	370
P2SM-GKIT36D4P	Surface-Mount and Ganging Kits, 4" x 36" x 2/25"	\$449	\$599	370
P2SM-GKIT40D4P	Surface-Mount and Ganging Kits, 4" x 40" x 2/25"	\$449	\$599	370
Vitality _® Medicine Cabinets		PRICE USD	PRICE CAD	
YC2430D4P1L3	24" W × 30" H × 4" D, Left Hinge, 3000K	\$1,749	\$2,329	111
YC2430D4P1R3	24"W × 30"H × 4"D, Right Hinge, 3000K	\$1,749	\$2,329	111
YC2440D4P1L3	24"W × 40"H × 4"D, Left Hinge, 3000K	\$2,149	\$2,849	111
YC2440D4P1R3	24" W × 40" H × 4" D, Right Hinge, 3000K	\$2,149	\$2,849	111





MODEL NO.	PRODUCT	PRICE USD	PRICE CAD	PAGE
R3 _® Series Medicine Cab	inets and Accessories	PRICE USD	PRICE CAD	
RC1620D4FP1	$16"\mathrm{W}\times20"\mathrm{H}\times4"\mathrm{D}$, Polished Edge, Reversible Hinge	\$399	\$529	122
RC1620D4FB1	16" W × 20" H × 4" D, Bevel Edge, Reversible Hinge	\$399	\$529	122
RC1626D4FP1	16" W × 26" H × 4" D, Polished Edge, Reversible Hinge	\$649	\$849	122
RC1626D4FB1	16"W × 26"H × 4"D, Bevel Edge, Reversible Hinge	\$649	\$849	122
RC1636D4FP1	$16"\mathrm{W}\times36"\mathrm{H}\times4"\mathrm{D}$, Polished Edge, Reversible Hinge	\$829	\$1,099	122
RC1636D4FB1	$16"\mathrm{W}\times36"\mathrm{H}\times4"\mathrm{D}$, Bevel Edge, Reversible Hinge	\$829	\$1,099	122
RC2026D4FP1	$20"\mathrm{W}\times26"\mathrm{H}\times4"\mathrm{D}$, Polished Edge, Reversible Hinge	\$779	\$1,029	122
RC2026D4FB1	20" W × 26" H × 4" D, Bevel Edge, Reversible Hinge	\$779	\$1,029	122
RC2036D4FP1	$20"\mathrm{W}\times36"\mathrm{H}\times4"\mathrm{D}$, Polished Edge, Reversible Hinge	\$1,049	\$1,399	122
RC2036D4FB1	20" W × 36" H × 4" D, Bevel Edge, Reversible Hinge	\$1,049	\$1,399	122
RC2426D4FP1	$24"\mathrm{W}\times26"\mathrm{H}\times4"\mathrm{D}$, Polished Edge, Reversible Hinge	\$829	\$1,099	123
RC2426D4FB1	24" W × 26" H × 4" D, Bevel Edge, Reversible Hinge	\$829	\$1,099	123
RC2436D4FP1	$24"\mathrm{W}\times36"\mathrm{H}\times4"\mathrm{D}$, Polished Edge, Reversible Hinge	\$1,149	\$1,529	123
RC2436D4FB1	$24"\mathrm{W}\times36"\mathrm{H}\times4"\mathrm{D}$, Bevel Edge, Reversible Hinge	\$1,149	\$1,529	123
RSMK20D4P	Surface-Mount Kits for 20" H Cabinets, 4" D	\$199	\$279	367
RSMK26D4P	Surface-Mount Kits for 26" H Cabinets, 4" D	\$199	\$279	367
RSMK36D4P	Surface-Mount Kits for 36" H Cabinets, 4" D	\$199	\$279	367
M Series Medicine Cabin	nets and Accessories	PRICE USD	PRICE CAD	
MC2440D4FPLE4	24" x 40" x 4", Polished Edge, Left Hinge, Electric+ Upgrade	\$3,429	\$4,549	78
MC2440D4FPRE4	24" x 40" x 4", Polished Edge, Right Hinge, Electric+ Upgrade	\$3,429	\$4,549	78
MC2440D4FPLE2	$24^{\prime\prime}$ x $40^{\prime\prime}$ x $4^{\prime\prime}$, Polished Edge, Left Hinge, Electric Upgrade	\$2,829	\$3,749	79
MC2440D4FPL	24" x 40" x 4", Polished Edge, Left Hinge	\$2,199	\$2,929	79
MC2440D4FPR	24" x 40" x 4", Polished Edge, Right Hinge	\$2,199	\$2,929	79
MC2440D4FPRE2	$24^{\prime\prime}$ x $40^{\prime\prime}$ x $4^{\prime\prime}$, Polished Edge, Right Hinge, Electric Upgrade	\$2,829	\$3,749	75
MC2040D4FPLE4	$20" \times 40" \times 4"$, Polished Edge, Left Hinge, Electric+ Upgrade	\$3,329	\$4,429	75
MSMK40D4P	Cabinet Side Kits, 4" x 40" x 2/25", Surface-Mount	\$349	\$449	345
MGKIT	Cabinet Ganging Kit, For M Series, AiO, Vitality, Profiles, InLine and Vesper	\$87	\$129	370
PL Series Medicine Cabi	nets and Accessories	PRICE USD	PRICE CAD	
PLM2040G	20" x 40" x 4", Polished Edge, Reversible Hinge	\$1,099	\$1,449	127
PLM2440G	$24"\mathrm{W}\times40"\mathrm{H}\times4"\mathrm{D}$, Polished Edge, Reversible Hinge	\$1,149	\$1,529	128
PLM2430G	$24"\mathrm{W}\times30"\mathrm{H}\times4"\mathrm{D}$, Polished Edge, Reversible Hinge	\$1,029	\$1,379	127
PLM2030G	$20"\mathrm{W}\times30"\mathrm{H}\times4"\mathrm{D}$, Polished Edge, Reversible Hinge	\$899	\$1,199	127
PLM2430GB	$24"\mathrm{W}\times30"\mathrm{H}\times4"\mathrm{D}$, Bevel Edge, Reversible Hinge	\$1,029	\$1,379	127
PLM2030GB	$20"\mathrm{W}\times30"\mathrm{H}\times4"\mathrm{D}$, Bevel Edge, Reversible Hinge	\$899	\$1,199	127
PLM1630G	$16"\mathrm{W}\times30"\mathrm{H}\times4"\mathrm{D}$, Polished Edge, Reversible Hinge	\$799	\$1,049	127
PLM2440GRE	$24"\mathrm{W} imes40"\mathrm{H} imes4"\mathrm{D}$, Polished Edge, Right Hinge, Electric	\$1,549	\$2,049	128
PLM2430GLE	$24"\mathrm{W}\times30"\mathrm{H}\times4"\mathrm{D}$, Polished Edge, Left Hinge, Electric	\$1,449	\$1,929	127
PLM2440GLE	$24"\mathrm{W}\times40"\mathrm{H}\times4"\mathrm{D}$, Polished Edge, Left Hinge, Electric	\$1,549	\$2,049	128
PLM2430GRE	$24"\mathrm{W}\times30"\mathrm{H}\times4"\mathrm{D}$, Polished Edge, Right Hinge, Electric	\$1,449	\$1,929	127
PLM2040GLE	$20"\mathrm{W}\times40"\mathrm{H}\times4"\mathrm{D}$, Polished Edge, Left Hinge, Electric	\$1,499	\$1,999	127
PLM2040GRE	$20"\mathrm{W}\times40"\mathrm{H}\times4"\mathrm{D}$, Polished Edge, Right Hinge, Electric	\$1,499	\$1,999	127
PLM2030GLE	$20"\mathrm{W}\times30"\mathrm{H}\times4"\mathrm{D}$, Polished Edge, Left Hinge, Electric	\$1,399	\$1,849	127





MODEL NO.	PRODUCT	PRICE USD	PRICE CAD	PAGE	
PLM2440GB	24" W × 40" H × 4" D, Bevel Edge, Reversible Hinge	\$1,149	\$1,529	128	
PLM1640G	$16"\mathrm{W}\times40"\mathrm{H}\times4"\mathrm{D}$, Polished Edge, Reversible Hinge	\$1,029	\$1,379	127	
PLSMK30D4P	Surface-Mount Kits for 30"H Cabinets, 4" D	\$199	\$279	367	
PLSMK40D4P	Surface-Mount Kits for 40" H Cabinets, 4" D	\$349	\$449	368	
PLGKIT	Cabinet Ganging Kit	\$87	\$129	370	
Magnification Mirrors		PRICE USD	PRICE CAD		
5M0008FUUN70	Freestanding, Framed, 5×, Satin Nickel	\$279	\$379	362	
5M0008FUUN76	Freestanding, Framed, 5×, Chrome	\$279	\$379	362	
5M0008FUUN83	Freestanding, Framed, 5×, Matte Black	\$279	\$379	362	
5M0008FUUN85	Freestanding, Framed, 5×, Light Brushed Bronze	\$279	\$379	362	
5M0008FLUT76	Freestanding, Lit, 5×, Chrome, Selectable	\$349	\$479	362	
5M0008WLUT76	Wall-Mount, Lit, 5×, Chrome, Selectable	\$399	\$529	362	
7M0008WUFN76S	Wall-Mount, Framed, Swivel, 1× and 7×, Chrome	\$199	\$279	362	
Medicine Cabinet and Vanit	Medicine Cabinet and Vanity Accessories				
GLASSBIN5.25	Glass Bin, Medium, 3-1/4" x 5-1/4"	\$54	\$69	365	
GLASSBIN6.38	Glass Bin, Divided, 4-7/8" x 6-3/8" x 2-1/8"	\$54	\$69	365	
GLASSBIN8.5	Glass Bin, Large, 3-1/4" x 8-1/2"	\$54	\$69	365	
MA-TRAY2.5	Holder, For AiO, M Series, Profiles and Vitality Cabinets	\$32	\$39	365	
MA-TRAY3	Accessory Tray, 3" W × 4-11/16" H × 1-½" D, For AiO, M Series, Profiles and Vitality Cabinets	\$32	\$39	365	
MA-TRAY5	Accessory Tray, 5" W × 4-11/16" H × 1-½" D, For AiO, M Series, Profiles and Vitality Cabinets	\$32	\$39	365	
POMM	Pull-Out Magnifying Mirror, 3X Magnification	\$379	\$499	366	
CAMM	$3\text{-}1\!\!/2\text{"}$ Diameter × $3\!\!/4\text{"}$ D, For AiO and M Series Cabinets	\$56	\$69	366	
MPUSHKIT	Push-to-Open Kit, ¾"W × ¾" H × 3-¾"D, For all Cabinets except Uplift Tech, PL PORTRAY and R3 Series	\$149	\$199	366	
MHANDLEKIT	Handle Kit, $\sqrt[3]{''}$ W × 2- $\sqrt[9]{16''}$ H × 2" D, Chrome, For AiO, M Series, Vitality and PL Series Cabinets	\$279	\$379	366	
VAELECTRIC21	Electric Accessory, Use in 15" H x 21" D Vanities	\$699	\$929	372	
VMGKITH1	Vanity Ganging Kit, 7-1/2" H, For Profiles and Cartesian	\$149	\$199	375	
VMGKITH2	Vanity Ganging Kit, 15" H, For Profiles and Cartesian	\$149	\$199	375	
VMGKITH3	Vanity Ganging Kit, 22-1/2" H, For Profiles and Cartesian	\$329	\$429	375	
VMGKITH4	Vanity Ganging Kit, 30" H, For Profiles and Cartesian	\$329	\$429	375	
SWAY	SWAY WALL CONTROL	\$189	\$249	371	



6

DISCONTINUED PRODUCT SUMMARY

CABINETS & CABINET ACCESSORIES

Bryn Mawr Vintage Brass Cabinets (12 SKU's)

Merion Vintage Brass Cabinets (12 SKU's)

Rosemont Vintage Brass Cabinets (12 SKU's)

M-Series Talls With Decorative Glass (105 SKU's)

M-Series Accessories (18 SKU's)

PI Portray without Slow Close Hinges (26 SKU's)

PI Series 3 Door Cabinets (4 SKU's)

Small Glass Bin 3.25x3.25

VANITIES & LINEN CABINETS

Bergman 60" (2 SKU's)

Chestnut Hill 24", 36", and 60" (6 SKU's)

Claudette Linen Cabinet (1 SKU)

Curated Cartesian (54 SKU's)

Curated Profiles (2 SKU's)

Helden with False Top Drawer (2 SKU's)

Mackey 36" and 60" (4 SKU's)

Mackey Linen Cabinet (2 SKU's)

Cornell Linen Cabinet (1 SKU)

Sendai with False Top Drawer (6 SKU's)

Stanwyck Linen Cabinet (2 SKU's)

VANITY TOPS AND SINKS

Eternal Serena Engineered Stone Top (16 SKU's)

MIRRORS

Craft Thin Frame Wood (12 SKU's)

Craft Round Corner Metal (8 SKU's)

Craft Scalloped Metal (4 SKU's)

Craft Wood with Metal Inlay (6 SKU's)

Craft Pill Wood (1 SKU)

Vitality Mirrors (3 SKU's)

PLEASE REFERENCE THE DISCONTINUATION ANNOUNCEMENT IN THE TOOLBOX FOR THE FULL LIST OF SKUS.



•

NOTES



(

MEDICINE CABINETS



MEDICINE CABINETS



AIO RESERVE see pgs.24-31 starting at \$2,679



PRESENCE see pgs.32-37 starting at \$2,779



UPLIFT® TECH see pgs.38-43 starting at \$3,579



AIO* LIGHTED see pgs. 44-49 starting at \$2,879



M SERIES RESERVE™ see pgs.50-65 starting at \$1,249



M SERIES see pgs.66-81 starting at \$1,149



PL PORTRAY® see pgs.82-93 starting at \$2,679



PROFILES* see pgs.94-102 starting at \$1,679



MURRAY HILL™ see pgs.103-107 starting at \$1,599



VITALITY*
see pgs.108-112
starting at \$1,699



MAIN LINE see pgs. 113-119 starting at \$1,079



R^{3*} SERIES see pgs.120-123 starting at \$379



PL SERIES see pgs.124-128 starting at \$699



	AIO RESERVE	PRESENCE	UPLIFT _® TECH	AiO _® LIGHTED	M SERIES RESERVE"	M SERIES	PL PORTRAY。	PROFILES.	MURRAY HILL™	VITALITY®
COLLECTIONS	⋖	₫.	>	<	Σ	Σ	۵	₫.	Σ	>
width										
12" - 25"	•	•	•	•	•	•	•	•	•	•
26" - 36"	•		•	•	•					
37" - 48"			•							
Greater than 49"										
Modular (Build Your Own)	•	•	•	•	•	•	•	•		•
height										
20" - 40"	•	•	•	•	•	•	•	•	•	•
41" - 50"	•	•			•				•	
Greater than 50"		•			•	•	•			
depth										
4"	•	•		•	•	•	•	•	•	•
6"			•		•	•		•		
shape										
Rectangle	•	•	•	•	•	•	•	•	•	•
Arched		•							•	
Oval		•							•	
cabinet type										
Integrated Lighting	•	•	•	•						•
Framed								•	•	
Frameless	•	•	•	•	•	•	•			•
Full Length		•			•	•	•			
Polished Edge	•	•	•	•	•	•	•			•
Bevel Edge					•	•	•			
features										
Audio				•						
Color Tuning	•	•	•							
Defogger			•		•	•				
Dimmable	•	•	•	•						•
Electrical Outlets	•		•	•	•	•	•	•	•	•
Interior Lighting	•	•	•	•	•	•	•		•	
Magnetic Storage	•	•			•	•	•		•	
Magnification Mirror				•	•		•		•	
Lit Magnification Mirror	•	•								
Night Light			•	•	•	•				
Organizing Bins	•	•			•					
Phone Holder	•	_				•	•		•	
Push-To-Open Kit	•	•							•	
Quick Caddy	•	_					•		•	
	•	•			•		•			
Slow-Close Hinges						_	•		•	
Storage Trays Tayob Control	•	•		_	•	•				
Touch Control	•	•		•		_		_		
USB Charging Ports	•	•	•	•	•	•	•	•	•	

CABINETS

COLLECTIONS	CRAFT SERIES ROUND CORNER METAL	CRAFT SERIES THIN FRAMED METAL	CRAFT SERIES INDUSTRIAL METAL	MAIN LINE	R3 SERIES	PL SERIES
width						
12" - 25"	•	•	•	•	•	•
26" - 36"						
37" - 48"						
Greater than 49"						
Modular (Build Your Own)						
height						
27" - 40"	•	•	•	•	•	•
41" - 50"	•					
Greater than 50"						
depth						
4"	•	•	•	•	•	•
6"						
shape						
Rectangle	•	•	•	•	•	•
Arched						
Oval						
cabinet type						
Integrated Lighting						
Framed	•	•	•	•		
Frameless					•	•
Full Length						
Polished Edge					•	•
Bevel Edge					•	•
features						
Audio						
Color Tuning						
Defogger						
Dimmable						
Electrical Outlets	•	•	•	•		•
Interior Lighting	•	•	•	•		
Magnetic Storage	•	•	•	•		
Magnification Mirror				•		
Night Light						
Organizing Bins						
Phone Holder	•	•	•	•		
Push-To-Open Kit						
Quick Caddy						
Slow-Close Hinges	•	•	•	•		
Storage Trays						
Touch Control						
USB Charging Ports	•	•	•	•		



ACCESSORIES

COL	LECTIONS	AIO RESERVE	PRESENCE	UPLIFT _® TECH	AiO _® LIGHTED	M SERIES RESERVE™	M SERIES	PL PORTRAY»	PROFILES.	MURRAY HILL™	VITALITY。
colo	rs & finishes										
	Chrome								•	•	
	Polished Nickel								•		
	Polished Stainless Steel									•	
ΙES	Nickel										
FINISHES	Brushed Pewter										
	Aged Brass										
METAL	Bronze										
Ш Х	Brushed Bronze										
	Iron Black										
	Brushed Black										
	Matte Black								•	•	
COL	OR TEMPERATURE										
War	m White (2700K)			•	•						
War	m White (3000K)			•							•
Соо	l White (4000K)				•						
insta	Illation type										
Rec	essed	•	•	•	•	•	•	•	•	•	•
Sem	i-Recessed	•	•	•		•	•				
Surf	ace-Mount	•	•	•	•	•	•	•	•		•
Dim Con	mable LED via Third Party trol			•			With Modular Lighting	With Modular Lighting	With Modular Lighting		•
	able LED (2700K-5600K 3000K-4000K options)	•	•	•			With Modular Lighting	With Modular Lighting	With Modular Lighting		



COL	LECTIONS	CRAFT SERIES ROUND CORNER METAL	CRAFT SERIES THIN FRAMED METAL	CRAFT SERIES INDUSTRIAL METAL	MAIN LINE	R3 SERIES	PL SERIES
colo	rs & finishes						
	Chrome				•		
	Polished Nickel				•		
	Polished Stainless Steel	•					
S	Nickel				•		
ETAL FINISHES	Brushed Pewter		•	•			
Z	Aged Brass	•	•	•			
H H	Vintage Brass						
ΑLΞ	Bronze			•			
Σ	Brushed Bronze				•		
	Iron Black		•	•			
	Brushed Black				•		
	Matte Black	•					
	Matte White						
GLASS COLORS	White						
OLC	Satin White						
00000	Satin Bronze						
ASS	Matte Gray						
G L	Tinted Gray Mirror						
	Matte Black						
COL	OR TEMPERATURE						
War	m White (2700K)						
War	m White (3000K)						
Coo	l White (4000K)						
insta	llation type						
Rec	essed	•	•	•	•	•	•
Sem	i-Recessed						
Surf	ace-Mount	•	•	•	•	•	•
	mable LED via d Party Control						With Modular Lighting
	able LED (2700K-5600K 3000K-4000K options)						With Modular Lighting



COLLECTIONS	AIO RESERVE	PRESENCE	UPLIFT _® TECH	AiO., LIGHTED	M SERIES RESERVE™	M SERIES	PL PORTRAY.	PROFILES _®	MURRAY HILL™	VITALITY.,
Door Opens										
Vertical Sliding			•							
Single Swing	•	•			•	•	•	•	•	•
Dual Swing	•			•	•					
Left Hinge	•	•		•		•		•		•
Right Hinge	•	•				•		•		•
Reversible Hinge	•	•			•	•	•	•	•	
Certifications & Code Compliance										
UL/ETL	•	•	•	•	•	•	•	•	•	•
Add-on Accessories										
Magnification Mirrors	•	•	•	•	•	•	•	•	•	•
Lit Magnification Mirrors	•	•			•					
PORTRAY Electric Upgrade							•		•	
PORTRAY Quick Caddy	•						•		•	
Storage Trays	•	•			•	•				
Wire Organizer	•	•			•					
Magnetic Storage	•	•			•					
Organization Kit	•	•			•					
Glass Bins	•	•	•	•	•	•	•	•	•	•
Push-to-Open Kit	•	•		•	•	•	•	•		•
Handle Kit	•	•	•	•	•	•	•		•	•
Side Kits	•	•	•	•	•	•	•	•	•	•
Top & Bottom Kits			•							
Ganging Kit	•	•	•	•	•	•	•	•		•
lead time										
2 Weeks	•	•	•	•	•	•	•	•		•
4 Weeks										



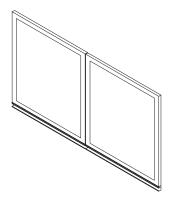
CABINETS

COLLECTIONS	CRAFT SERIES ROUND CORNER METAL	CRAFT SERIES THIN FRAMED METAL	CRAFT SERIES INDUSTRIAL METAL	MAIN LINE	R3 SERIES	PL SERIES
Door Opens						
Vertical Sliding						
Single Swing	•	•	•	•	•	•
Dual Swing						
Tri-View Swing						
Left Hinge						•
Right Hinge						•
Reversible Hinge	•	•	•	•	•	•
Certifications & Code Compliance						
UL/ETL	•	•	•	•	N/A	•
Add-on Accessories						
Magnification Mirrors	•	•	•	•	•	•
PORTRAY Electric Upgrade	•	•	•	•		
PORTRAY Quick Caddy						
Storage Trays						
Wire Organizer						
Magnetic Storage						
Organization Kit						
Glass Bins	•	•	•	•	•	•
Push-to-Open Kit	•	•	•	•		•
Handle Kit						•
Side Kits	•	•	•	•	•	•
Top & Bottom Kits						
Ganging Kit						•
lead time						
2 Weeks	•	•	•	•	•	•
4 Weeks						



MEDICINE CABINETS GANGING REFERENCE





CABINET / CABINET

(2) Uplift Tech Cabinets: UC30276RP3E4N

Recessed Installation Kit (shown)

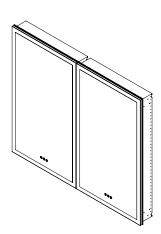
(1) Ganging Kit: UGKIT

Surface-Mount Installation Kit

(1) Ganging Kit: UGKIT, (2) Side Kits: USMK27D6P

Semi-Recessed Installation Kit

(1) Ganging Kit: UGKIT, (2) Side Kits: USMK27D6SRP



CABINET / CABINET

(1) AiO Reserve Cabinet: AR2440D4FP1LP


(1) AiO Reserve Cabinet: AR2440D4FP1RP

Recessed Installation Kit

(1) Ganging Kit: MGKIT

Surface-Mount Installation Kit (shown)

(1) Ganging Kit: MGKIT, (2) Side Kits: MSMK40D4P



CABINET / CABINET / CABINET

(1) M Series Cabinet: MC2440D4FPLE4 (1) M Series Cabinet: MC2440D4FPRE4

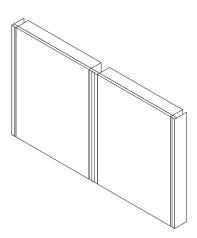
(1) PL PORTRAY Cabinet: P2C2440D4FPFS

Recessed Installation Kit (shown)

(1) Ganging Kit: P2RMGKIT

Surface-Mount Installation Kit

Not Applicable



LIGHT / CABINET / LIGHT / CABINET / LIGHT

(2) M Series Reserve Cabinets: MR2430D4FPE2

(1) Vesper Lighting (Edgeline): GLA30ELPS3D

(1) Vesper Lighting (Outline): GLB30ULSS3D

Recessed Installation Kit

(1) Ganging Kit: P2RMGKIT

Surface-Mount Installation Kit (shown)

(2) Surface-Mount and Ganging Kits: P2SM-GKIT30D4P



MEDICINE CABINETS GANGING REFERENCE



LIGHT / CABINET / LIGHT / CABINET / LIGHT / CABINET / LIGHT

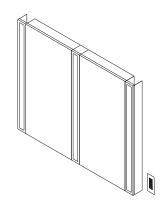
- (2) M Series Reserve Cabinets: MR2430D4FPE2
- (1) PL Series Cabinets: PLM2430G
- (4) Tenor Lighting (Fluted): JLA30FKSCVC83
- (1) SWAY Control: SWAY

Recessed Installation Kit (shown)

(1) Ganging Kit: P2RMGKIT

Surface-Mount Installation Kit

Not Applicable



LIGHT / CABINET / LIGHT / CABINET / LIGHT

- (1) M Series Cabinet: MC2040D4FPLE4(1) M Series Cabinet: MC2040D4FPRE4
- (3) InLine 2.0 Modular Lighting MLC40IKSSVC
- (1) SWAY Light Control SWAY

Recessed Installation Kit

(1) Ganging Kit: MGKIT

Surface-Mount Installation Kit (shown)

(1) Ganging Kit: MGKIT, (2) Side Kits: MSMK40D4P



LIGHT / CABINET / LIGHT / CABINET / LIGHT

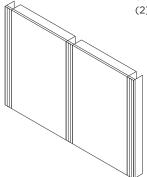
- (2) M Series Reserve Cabinets: MR1630D4FPE2
- (3) InLine 2.0 Modular Lighting MLC30IKSSVC
- (1) SWAY Light Control SWAY

Recessed Installation Kit (shown)

(1) Ganging Kit: P2RMGKIT

Surface-Mount Installation Kit

(2) Surface-Mount and Ganging Kit: P2SM-GKIT30D4P



LIGHT / CABINET / LIGHT / CABINET / LIGHT

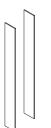
- (2) PL PORTRAY Cabinets: P2C2436D4FPFT
- (3) Vesper Lighting (Outline): GLB36ULSS3D

Recessed Installation Kit

(1) Ganging Kit: P2RMGKIT

Surface-Mount Installation Kit (shown)

(2) Surface-Mount and Ganging Kit: P2SM-GKIT36D4P



CABINET / NICHE

- (1) M Series Reserve Cabinet: MR24*30D4FPE2
- (1) COV Illumianted Niche, chrome, glow: COV2410D4E2-76

Surface-Mount Installation Kit (shown)

(1) Surface-Mount Kit: WW*







AIO RESERVE IS OUR FIRST-IN-CLASS LIGHTED MEDICINE CABINET FOR LUXURY ORGANIZATION AND STORAGE. WITH CUSTOMIZABLE LIGHTING, ON MIRROR TOUCH CONTROLS, A LIT MAGNIFICATION MIRROR, AND A WIDER RANGE OF LIGHT PATTERNS AND SIZES, AIO RESERVE OFFERS THE ULTIMATE IN DESIGN FLEXIBILITY.

DIMENSIONS AND WEIGHT

Dimensions (W x H):

- 19-1/4" x 30" (489 mm x 762 mm)
- 19-¼" x 39-¾" (489 mm x 1000 mm)
- 19-1/4" x 48" (489 mm x 1219 mm)
- 23-¼" x 30" (591 mm x 762 mm)
- 23-1/4" x 39-3/8" (591 mm x 1000 mm)
- 23-¼" x 48" (591 mm x 1219 mm)
- 29-1/4" x 30" (743 mm x 762 mm)
- 29-¼" x 39-¾" (743 mm x 1000 mm)
- 29-1/4" x 48" (743 mm x 1219 mm)
- 35-1/4" x 30" (895 mm x 762 mm)
- 35-1/4" x 39-3/8" (895 mm x 1000 mm)
- 35-1/4" x 48" (895 mm x 1219 mm)

Depth: 4" (102 mm) Net Weight: 39 - 122 lbs

CONFIGURABLE OPTIONS

- Styles: Perimeter, Edge Lit
- Hinge Side: Left or Right

FEATURES & BENEFITS

- Perimeter and Edge light patterns provide task lighting ideal for grooming and allows you to see yourself in the best light.
- "Elegant on-mirror touch controls with TUN™ technology allow user to set the ideal brightness and color temperature for any task (2700K -5600K)."
- Integrated interior lighting fully illuminates the cabinet when opened so you can easily see contents. Interior lighting turns on when the door is open and off when it is closed.
- An adjustable perimeter lit 5x magnification mirror with dimming functionality and selectable light temperatures makes close-up grooming tasks easy and convenient. The adjustable lit magnification mirror extends up to 13" outside of the cabinet and can tilt +/- 25 degrees for better viewing.
- A wire organizer keeps cords and cables off the countertop while charging your devices and includes a wrap for wires to remain neat and tidy.
- Two built-in electrical outlets accommodate four plugs to keep your styling tools powered up.
- Two integrated USB ports (A & C) charge your devices while you prepare for the day ahead.
- Storage bins hold makeup brushes, cosmetics, and small grooming tools and keep them from spilling out of the cabinet.
- A magnetic storage strip conveniently holds metal grooming tools neatly arranged and within easy reach.
- Slow-Close Blum hinges prevent slamming, reduce wear and tear on your cabinet, and ensure a soft closure every time.
- Compatible with Vesper, InLine, Profiles, M Series*, M Series Reserve, PL Series*, PL PORTRAY, AiO Cabinet*, Vitality Cabinet* (cabinets marked with * are only compatible when recess installation)
- · Ideal for ADA applications





- Constructed to operate in high humidity or damp spaces. ETL Certified for damp locations to UL 962,
- CSA Standard C22.2, No. 68

CONSTRUCTION

- Durable rust-free anodized aluminum and glass construction resists intense moisture, ensuring long-lasting beauty
- Satin anodized aluminum construction
- Robern's quiet close Safeseal gasket protects the interior from dust and moisture
- Three-mirror design provides a mirror on the inside rear of the cabinet and both sides of the door - simplifying the daily routine by providing access to personal items with the use of the mirror at the same time
- Configure the interior of your cabinet to accommodate essential items of varying heights, from electric toothbrushes to your favorite fragrance with ¼" (6 mm) thick adjustable clear glass shelves that can adjust in 1" (51 mm) increments: 3 shelves for 30" H, 4 shelves for 36" H, 40" H and 48" H, 8 shelves for 72" H. Save time with setting up your cabinet by adding 2 clips per shelf
- Salt Spray Testing (ASTM Standard) for 300 hours to ensure durability
- Cass Testing copper test (simulate whole life of product) accelerated age testing

INSTALLATION

- This installation may require more than one person
- Recessed, semi-recessed or surface-mount installation
- Cabinets include hardware for recessed installation. Surface-mount and semi-recessed installations require the purchase of a kit which includes the side kit as well as mounting hardware
- Recessed cabinets project %" from wall and must be recessed no less than $3\text{-}^{3}\!\!\!/^{3}$ "



AIO RESERVE™ MEDICINE CABINETS WORKSHEET

robern.com/uplift-tech

Example Model: AR	Α	R	2040	D4	FP	1	L	Р	
		A	R	QQ	D4	FP			
Product Line	A = AiO								
Category	R = Reserve Cal	pinet							
Dimensions	2030 = 20" W x 2040 = 20" W x 2048 = 20" W x 2430 = 24" W x 2440 = 24" W x 2448 = 24" W x 3030 = 30" W x 3040 = 30" W x 3048 = 30" W x 3640 = 36" W x 3640 = 36" W x	40" H 48" H 30" H 40" H 48" H 30" H 40" H 48" H 30" H 40" H							
Depth	D4 = 4"								
Mirror Style	FP = Polished Ed	lge							
Number of Doors	1 = 1 Door*								
Hinge Side	2 = 2 Door** L = Left*** R = Right								
Light Style	E = Edge P = Perimeter								
Notes	* 20" & 24" wid	ths							_
	** 30" & 36" wid	dths							
	*** 30" & 36" w	idths only	availab	ole as Left I	Hinge - 1	meaning	the the		

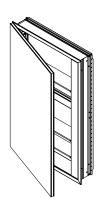
Large door is always on the left

robern.

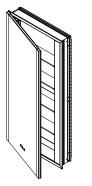


robern.com/uplift-tech

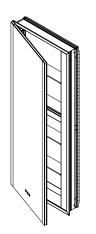
AIO RESERVE™ MEDICINE CABINETS



MODEL	DESCRIPTION / UPGRADE OPTIONS	PRICE USD	PRICE CAD
	20"W × 30"H × 4"D (19-¼"W × 30"H)		
AR2030D4FP1LP	Perimeter Lit, Electric, TUN™, Left Hinge	\$2,779	\$3,699
AR2030D4FP1RP	Perimeter Lit, Electric, TUN™, Right Hinge	\$2,779	\$3,699
AR2030D4FP1LE	Edge Lit, Electric, TUN™, Left Hinge	\$2,679	\$3,579
AR2030D4FP1RE	Edge Lit, Electric, TUN™, Right Hinge	\$2,679	\$3,579



	20"W × 40"H × 4"D (19-¼"W × 39-¾"H)		
AR2040D4FP1LP	Perimeter Lit, Electric, TUN™, Left Hinge	\$3,399	\$4,499
AR2040D4FP1RP	Perimeter Lit, Electric, TUN™, Right Hinge	\$3,399	\$4,499
AR2040D4FP1LE	Edge Lit, Electric, TUN™, Left Hinge	\$3,299	\$4,379
AR2040D4FP1RE	Edge Lit, Electric, TUN™, Right Hinge	\$3,299	\$4,379



	20"W × 48"H × 4"D (19-1/4"W × 48"H)		
AR2048D4FP1LP	Perimeter Lit, Electric, TUN™, Left Hinge	\$4,079	\$5,399
AR2048D4FP1RP	Perimeter Lit, Electric, TUN™, Right Hinge	\$4,079	\$5,399
AR2048D4FP1LE	Edge Lit, Electric, TUN™, Left Hinge	\$3,949	\$5,279
AR2048D4FP1RE	Edge Lit, Electric, TUN™, Right Hinge	\$3,949	\$5,279

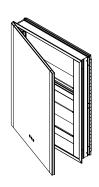
UPGRADE OPTIONS

TUN Technology: Touch controls on the mirror to fine-tune between 2700K-5600K

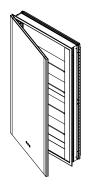




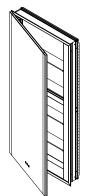
robern.com/aio



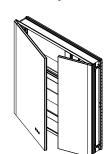
MODEL	DESCRIPTION / UPGRADE OPTIONS	PRICE USD	PRICE CAD
	24"W × 30"H × 4"D (23-¼"W × 30"H)		
AR2430D4FP1LP	Perimeter Lit, Electric, TUN™, Left Hinge	\$3,329	\$4,429
AR2430D4FP1RP	Perimeter Lit, Electric, TUN™, Right Hinge	\$3,329	\$4,429
AR2430D4FP1LE	Edge Lit, Electric, TUN™, Left Hinge	\$3,229	\$4,279
AR2430D4FP1RE	Edge Lit, Electric, TUN™, Right Hinge	\$3,229	\$4,279



	24"W × 40"H × 4"D (23-1/4"W × 39-3/8"H)		
AR2440D4FP1LP	Perimeter Lit, Electric, TUN™, Left Hinge	\$4,079	\$5,399
AR2440D4FP1RP	Perimeter Lit, Electric, TUN™, Right Hinge	\$4,079	\$5,399
AR2440D4FP1LE	Edge Lit, Electric, TUN™, Left Hinge	\$3,949	\$5,279
AR2440D4FP1RE	Edge Lit, Electric, TUN™, Right Hinge	\$3,949	\$5,279



	24"W × 48"H × 4"D (23-¼"W × 48"H)		
AR2448D4FP1LP	Perimeter Lit, Electric, TUN™, Left Hinge	\$4,549	\$6,049
AR2448D4FP1RP	Perimeter Lit, Electric, TUN™, Right Hinge	\$4,549	\$6,049
AR2448D4FP1LE	Edge Lit, Electric, TUN™, Left Hinge	\$4,429	\$5,899
AR2448D4FP1RE	Edge Lit, Electric, TUN™, Right Hinge	\$4,429	\$5,899



	30"W × 30"H × 4"D (29-1/4"W × 30"H)		
AR3030D4FP2LP	Perimeter Lit, Electric, TUN™	\$4,199	\$5,599
AR3030D4FP2LE	Edge Lit, Electric, TUN™	\$4,099	\$5,449

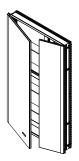
robern.



MEDICINE CABINETS robern.com/aio



MODEL	DESCRIPTION / UPGRADE OPTIONS	PRICE USD	PRICE CAD	
	30"W × 40"H × 4"D (29-¼"W × 39-¾"H)			
AR3040D4FP2LP	Perimeter Lit, Electric, TUN™	\$4,899	\$6,499	
AR3040D4FP2LE	Edge Lit, Electric, TUN™	\$4,779	\$6,349	



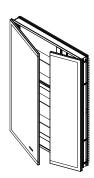
	30"W × 48"H × 4"D (29-¼"W × 48"H)		
AR3048D4FP2LP	Perimeter Lit, Electric, TUN™	\$5,499	\$7,299



	36"W × 30"H × 4"D (35-1/4"W × 30"H)		
AR3630D4FP2LP	Perimeter Lit, Electric, TUN™	\$4,399	\$5,849
AR3630D4FP2LE	Edge Lit, Electric, TUN™	\$4,299	\$5,699



	36"W × 40"H × 4"D (35-1/4"W × 39-3/4"H)		
AR3640D4FP2LP	Perimeter Lit, Electric, TUN™	\$5,499	\$7,299
AR3640D4FP2LE	Edge Lit, Electric, TUN™	\$5,329	\$7,079



	36" W × 48" H × 4" D (35-1/4" W × 48" H)		
AR3648D4FP2LP	Perimeter Lit, Electric, TUN™	\$6,579	\$8,749



robern.com/aio

	MODEL	DESCRIPTION / UPGRADE OPTIONS	PRICE USD	PRICE CAD
		ACCESSORIES		
		Magnetic Storage		
robem	HT-MAGORG	3-3/6" W x ¹³ /16" H x ¹³ /16" D	\$49	\$69
	HT-ORGKIT	Organization Kit (2 Storage Bins and Storage Tray) For AIO Reserve Cabinets Included: Storage Tray, Bin 1 and Bin 2 Storage Tray: 6" W x ¼" H x 3" D Bin 1: 2-½" W x 3-5½" H x 2-½" D Bin 2: 5" W x 1-13/16" H x 2-½" D	\$109	\$149
	VT-SPOMM	Magnification Mirror, 5x $7-\frac{5}{16}$ W \times 3- $\frac{3}{8}$ H \times 2- $\frac{1}{9}$ D or 13- $\frac{9}{16}$ fully extended Pull Out, Sliding	\$349	\$479
	VT-SPOMM-L	Lighted Magnification Mirror, Pull Out, Sliding	\$449	\$599
		Glass Bins		
	GLASSBIN5.25	3-1/4" W × 5-1/4" H × 2-1/6" D	\$54	\$69
	GLASSBIN6.38	$4-\frac{7}{8}$ " W × $6-\frac{3}{8}$ " H × $2-\frac{1}{8}$ " D, For 6" D Cabinets	\$54	\$69
	GLASSBIN8.5	3-1/4" W × 8-1/2" H × 2-1/8" D	\$54	\$69

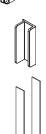
robern.

(

AIO RESERVE™ MEDICINE CABINETS

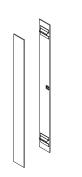
robern.com/aio





MODEL	DESCRIPTION / UPGRADE OPTIONS		PRICE CAD
	Push-To-Open Kit		
VT-PUSHKIT	$^{3}\!\!\!/''$ W × $^{5}\!\!\!/''$ H × 3- $^{3}\!\!\!/''$ D, For Electric Upgrade	\$119	\$149
	Handle Kit		
EDGEPULL-84	$2-\frac{1}{2}$ " W x $\frac{7}{6}$ " H x $\frac{3}{4}$ " D, Polished Stainless Steel	\$199	\$279
	Surface-Mount Kits		
P2SMKIT30D4P	30"H x 4"D	\$149	\$199
P2SMKIT40D4P	40" H x 4" D	\$349	\$449
P2SMKIT48D4P	48" H x 4" D	\$429	\$579






	Ganging Kits		
P2RMGKIT	For 30", 40" and 48" H Cabinets	\$87	\$129
P2SMEXTENDKIT	Extension Kit for > 72" W	\$149	\$199

P2SM-GKIT30D4P	30"H×4"D	\$3	29	\$429
P2SM-GKIT40D4P	40"H×4"D	\$4	49	\$599
P2SM-GKIT48D4P	48"H×4"D	\$5	29	\$699

Multiple Cabinet Surface-Mount and Ganging Kits

PRESENCE™ MEDICINE CABINETS



WITH ITS SOFT, DECORATIVE GLOW DISPLAYED ON THE WALL, PRESENCE BOASTS EQUAL PARTS ART PIECE AND MEDICINE CABINET. ACROSS INTERIOR PERIMETER LIGHTING, OUTLETS AND CHARGING PORTS, ON-MIRROR LIGHT CONTROLS, AND A LIT MAGNIFICATION MIRROR, PRESENCE SERVES AS A STATELY FIXTURE IN YOUR ATHOME SANCTUARY.

DIMENSIONS AND WEIGHT

Dimensions (W x H):

- 19-1/4" × 30" (489 mm × 762 mm)
- 23-¼" × 39-¾" (591 mm × 1000 mm)
- 19-1/4" × 33-7/6" (489 mm × 860 mm))
- 23-¼" × 43-¼" (591 mm × 1099 mm)
- 19-¼"W × 39-½"H" (489 mm x 1003 mm)
- 19-¼"W × 67"H" (489 mm × 1702 mm)

Depth: 4-5/8" (118 mm)

Net Weight: 39 - 90 lbs

CONFIGURABLE OPTIONS

• Style: Rectangle, Rounded Corner, Arch, Pill

FEATURES & BENEFITS

- Soft decorative glow surrounding the cabinet front that casts onto wall and accentuates the shape.
- Perimeter light pattern and on-mirror TUN technology on interior of door offers task lighting when the door is open - easily accessing contents during your daily rituals.
- Elegant touch controls on the interior mirror to set the ideal brightness and color temperature for any task (2700K-5600K).
- Integrated interior lighting fully illuminates the cabinet when opened so
 you can easily see contents. Interior lighting turns on when the door is
 open and off when it is closed.
- An adjustable perimeter lit 5x magnification mirror with dimming functionality and selectable light temperatures makes close-up grooming tasks easy and convenient. The adjustable lit magnification mirror extends up to 13" outside of the cabinet and can tilt +/- 25 degrees for better viewing.
- A wire organizer keep cords and cables off the countertop while charging your devices and includes a wrap for wires to remain neat and tidy.
- Two built-in electrical outlets accommodate four plugs to keep your styling tools powered up.
- Two integrated USB ports (A & C) charge your devices while you prepare for the day ahead.
- Storage bins hold makeup brushes, cosmetics, and small grooming tools and keep them from spilling out of the cabinet.
- A magnetic storage strip conveniently holds metal grooming tools neatly arranged and within easy reach.
- Slow-Close Blum hinges prevent slamming, reduce wear and tear on your cabinet, and ensure a soft closure every time.
- Compatible with Vesper, InLine, Profiles, M Series*, M Series Reserve, PL





robern.com/uplift-tech

PRESENCE™ MEDICINE CABINETS

Series*, PL PORTRAY, AiO Cabinet*, Vitality Cabinet* (cabinets marked with * are only compatible when recess installation)

- Ideal for ADA applications
- Constructed to operate in high humidity or damp spaces. Certified for damp locations to UL 962,
- CSA Standard C22.2, No. 68

CONSTRUCTION

- Durable rust-free anodized aluminum and glass construction resists intense moisture, ensuring long-lasting beauty
- · Satin anodized aluminum construction
- Robern's quiet close Safeseal gasket protects the interior from dust and moisture
- Three-mirror design provides a mirror on the inside rear of the cabinet and both sides of the door - simplifying the daily routine by providing access to personal items with the use of the mirror at the same time
- Configure the interior of your cabinet to accommodate essential items of varying heights, from electric toothbrushes to your favorite fragrance with ¼" (6 mm) thick adjustable clear glass shelves that can adjust in 1" (51 mm) increments: 3 shelves for 30" H, 4 shelves for 36" H, 40" H and 48" H, 8 shelves for 72" H. Save time with setting up your cabinet by adding 2 clips per shelf
- Salt Spray Testing (ASTM Standard) for 300 hours to ensure durability
- Cass Testing copper test (simulate whole life of product) accelerated age testing

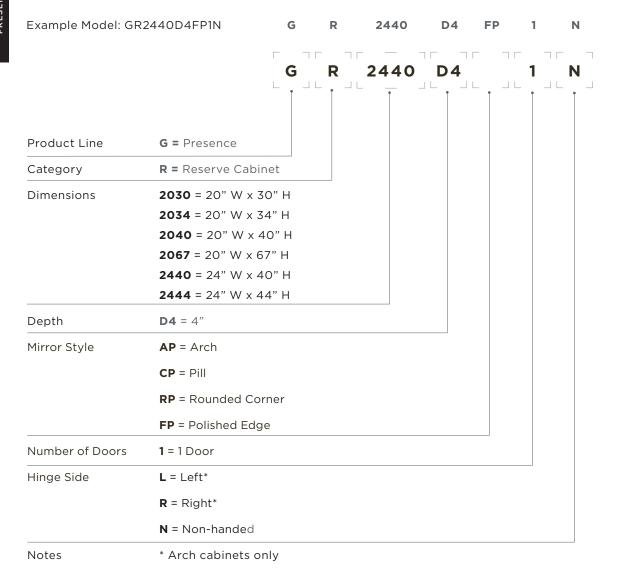
INSTALLATION

- This installation may require more than one person
- · Recessed or surface-mount installation
- Cabinets include hardware for recessed installation. Surface-mount and semi-recessed installations require the purchase of a kit which includes the side kit as well as mounting hardware
- Recessed cabinets project $\frac{7}{8}$ " from wall and must be recessed no less than 3^{-3} 4"



PRESENCE™ MEDICINE CABINETS WORKSHEET

robern.com/uplift-tech



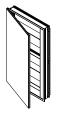


PRESENCE™ MEDICINE CABINETS

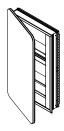
robern.com/uplift-tech



MODEL DESCRIPTION / UPGRADE OPTIONS			PRICE CAD	
	20"W × 30"H × 4"D (19-1/4"W × 30"H)			
GR2030D4FP1N	Interior Perimeter Lit, Electric, TUN™	\$2,779	\$3,699	



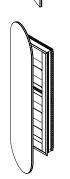
	24"W × 40"H × 4"D (23-1/4"W × 39-3/8"H)		
GR2440D4FP1N	Interior Perimeter Lit, Electric, TUN^TM	\$4,079	\$5,399



ROUNDED CORNER	20"W × 34"H × 4"D (19-¼"W × 33-½"H)		
GR2034D4RP1N	Interior Perimeter Lit, Electric, TUN^{TM}	\$3,049	\$4,049



ROUNDED CORNER	24"W × 44"H × 6"D (23-1/4"W × 43-1/4"H)		
GR2444D4RP1N	Interior Perimeter Lit, Electric, $TUN^{\scriptscriptstyleTM}$	\$4,779	\$6,379
A In	20,000 4, 40,000 4,000 (40,000)		
Arch	20"W × 40"H × 4"D (19-¼"W × 39-½"H)		
GR2040D4AP1L	Interior Perimeter Lit, Electric, TUN™, Left Hinge	\$3,599	\$4,799
GR2040D4AP1R	Interior Perimeter Lit, Electric, TUN™, Right Hinge	\$3,599	\$4,799



PILL	20" W × 67" H × 4"D (19-¼" W × 67" H)		
GR2067D4CP1N	Interior Perimeter Lit, Electric, TUN™	\$6,029	\$7,999



PRESENCE™ MEDICINE CABINETS

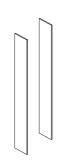
robern.com/aio

	MODEL	DESCRIPTION / UPGRADE OPTIONS	PRICE USD	PRICE CAD
		ACCESSORIES		
		Magnetic Storage		
robem	HT-MAGORG	3-3/8" W x 13/16" H x 13/16" D	\$49	\$69
	HT-ORGKIT	Organization Kit (2 Storage Bins and Storage Tray) For M Series Reserve Cabinets Included: Storage Tray, Bin 1 and Bin 2 Storage Tray: 6" W x ¼" H x 3" D Bin 1: 2-½" W x 3-5%" H x 2-½" D Bin 2: 5" W x 1-13/16" H x 2-½" D	\$109	\$149
	VT-SPOMM	Magnification Mirror, $5x$ $7^{-5}/_{16}$ " W × $3^{-5}/_{8}$ " H × $2^{-1}/_{8}$ " D or $13^{-9}/16$ " fully extended	\$349	\$479
	VT-SPOMM-L	Lighted Magnification Mirror, Pull Out, Sliding	\$449	\$599
		Glass Bins		
	GLASSBIN5.25	3-1⁄4″W × 5-1⁄4″H × 2-1⁄8″D	\$54	\$69
	GLASSBIN6.38	4-%" W × $6-%$ " H × $2-%$ " D, For 6" D Cabinets	\$54	\$69
	GLASSBIN8.5	3-1/4" W × 8-1/2" H × 2-1/8" D	\$54	\$69
_				
	VT-PUSHKIT	Push-To-Open Kit $\sqrt[3]{''}$ W \times $\sqrt[5]{''}$ H \times 3- $\sqrt[3]{''}$ D, For Electric Upgrade	\$119	\$149
		Handle Kit		
	EDGEPULL-84	2-½" W x %" H x ¾" D, Polished Stainless Steel	\$199	\$279



PRESENCE™ MEDICINE CABINETS

robern.com/aio



MODEL	DESCRIPTION / UPGRADE OPTIONS	PRICE USD	PRICE CAD
	Surface-Mount Kits		
P2SMKIT30D4P	30"H x 4"D	\$149	\$199
P2SMKIT40D4P	40" H x 4" D	\$349	\$449
P2SMKIT48D4P	48"H x 4"D	\$429	\$579



	Ganging Kits		
P2RMGKIT	For 30", 34", 40" 44"and 67" H Cabinets	\$87	\$129
P2SMEXTENDKIT	Extension Kit for > 72" W	\$149	\$199



Multiple Cabinet Surface-Mount and Ganging Kits

P2SM-GKIT30D4P	30"/34" H × 4" D	\$329	\$429
P2SM-GKIT40D4P	40"/44" H × 4" D	\$449	\$599
P2SM-GKIT48D4P	48"/67" H × 4" D	\$529	\$699



UPLIFT TECH MEDICINE CABINETS



WITH ITS VERTICAL DESIGN, UPLIFT REVOLUTIONIZED THE WAY IN WHICH WE EXPERIENCE MEDICINE CABINETS. UPLIFT TECH ENHANCES THE INNOVATIVE FEATURES OF THE CLASSIC UPLIFT CABINET WITH STATE-OF-THE-ART TECHNOLOGY, SUPERIOR TASK LIGHTING, AND LUXURIOUS FINISHES TO CREATE A CUTTING-EDGE STORAGE SOLUTION THAT IS SEAMLESSLY FUNCTIONAL AND BEAUTIFULLY VERSATILE.



Scan here to see the full Uplift Tech collection

DIMENSIONS AND WEIGHT

Dimensions (W x H):

- 30" x 27" (762 mm x 686 mm)
- 36" x 27" (914 mm x 686 mm)
- 48" x 27" (1.219 mm x 686 mm)

Depth: 6" (152 mm) Net Weight: 80 - 100 lbs

CONFIGURABLE OPTIONS

- Styles: Non-Lit, Perimeter Lighting
- Upgrade Options:
 Electric Upgrade (Interior
 Lighting, Electrical Outlets,
 USB Charging Ports), Electric+
 Upgrade (Interior Lighting,
 Electrical Outlets, USB Charging
 Ports, Night Light, Defogger),
 Electric+ with TUN upgrade:
 interior lighting, electrical
 outlets, USB charging ports,
 night light and defogger and
 TUN Technology (touch controls
 on the mirror to fine-tune
 between 2700K-5600K)
- Handle Finish Options: Anodized Aluminum (standard), Chrome, Polished Nickel, Matte Gold, Matte Black

FEATURES & BENEFITS

- Unique vertically opening, no-swing door allows for unobstructed installations
- Position-hold door-opening mechanism lets you open the door as low or as high as you need
- Aluminum handle for effortless two-finger lifting; upgrade to match or coordinate fixtures in your styling space with four popular metal frame finishes: Chrome, Polished Nickel, Matte Gold, Matte Black.
- Lighted option provides warm, relaxing tones (2700K) that replicate indoor lighting
- TUN Technology lets you fine-tune the color temperature to groom for where you're going, whether it's a candlelit dinner or a bright office space
- Remarkably accurate color rendering with a CRI value of 90+ and R9 of 50+, so you can see your truest reflection
- Light direction and output eliminate dark shadows, provides bright, even task lighting and rich, saturated tone in your reflection
- Dimmable LED task lighting to 1% lets you select the ideal brightness for any task, using a standard dimmer that works with existing wiring
- The night light provides a soft light that illuminates to help locate items in the middle of the night. Programmable night light in 12-hour increments. Press the button to turn the night light on/off without affecting the programming
- Defogging technology ensures a clear reflection. Turn defogger on and off with the push of a button. The defogger has a timer and will turn off automatically in about 45 minutes
- Power when and where you need it most, the electric column features two USB charging ports and two 15A, 120VAC tamper resistant outlets (3 plugs), to provide power for items such as electric razors and curling irons
- Sensor controlled, low wattage interior LED light



CABINETS

Robert dandary 2020 i free dande

UPLIFT TECH MEDICINE CABINETS robern.com/uplift-tech

- Consistent color throughout the cabinet with warm 2700K for task lighting, interior lighting, and night light
- Cantilever Shelving: clean interior due to "hidden" shelf adjustments
- Dry space or wet space applications
- Able to do behind faucet installation due to vertical opening of cabinet
- Task lighting can be operated using standard Triac/Phase-cut residential dimmers and defogger and night light can be hardwired or operated using standard switches, available separately through electrical supply and home improvements centers
- Energy efficient LEDs with an estimated life of 53,000 hours
- Meets ADA requirements for door opening force for sliding doors
- Installed as a single unit or ganged together for a multiple cabinet installation
- Constructed to operate in high humidity or damp spaces. ETL/UL
 Certified for damp locations to UL 962, CSA Standard C22.2, No. 250.0

CONSTRUCTION

- Durable rust-free anodized aluminum and glass construction resists intense moisture, ensuring long-lasting beauty
- Satin anodized aluminum body
- Interior mirror
- 2249 cubic inches (36,847 cc) storage capacity for a 30" cabinet with split compartment for maximum flexibility
- 1/4" (6 mm) thick adjustable clear glass shelves; Adjustable shelving at 1"
 (25 mm) increments: 6 shelves (24" W will include 3 shelves)
- Salt Spray Testing ASTM Standard for 300 hours performed to test mirror quality against desilvering and degradation resulting from environmental exposure
- Cast Testing copper test (simulate whole life of product) accelerated age testing

INSTALLATION

- This installation may require more than one person
- Recessed, semi-recessed or surface-mount installation
- Cabinets include hardware for recessed installation. Surface-mount and semi-recess installations require the purchase of a kit which includes the side kit as well as mounting hardware
- Recessed (frame and handle project 1-7/16" [37 mm]), semi-recessed
 4" (102 mm) in wall (cabinet, frame and handle project 3-1/8" [79 mm]),
 or surface mount (cabinet, frame and handle project 7-1/8" [181 mm])
- Aluminum top and bottom kit for surface mount installations is required when top or bottom is visible
- Task Lighting/Dimmer recommendation: C.L Dimmers or Caseta Wireless from Lutron For on/off (no dimmer) operation, a standard wall switch may be substituted in place of the dimmer
- A minimum of 48-1/2" is needed from the bottom of cabinet to finished

ceiling

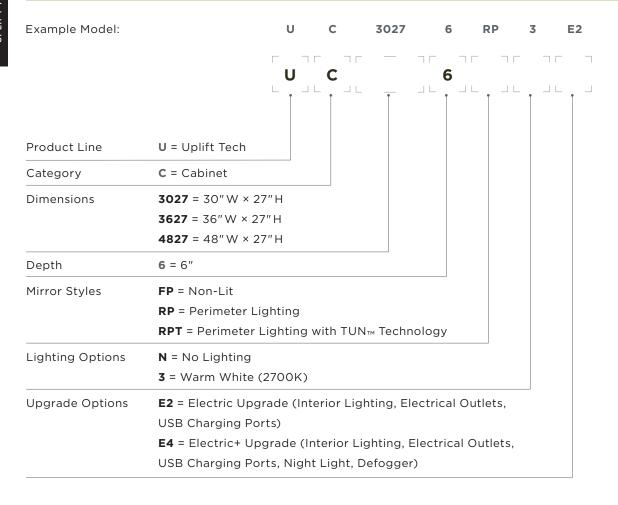
 Improved serviceability: troubleshooting and repairs can be performed while the unit is installed





UPLIFT' TECH MEDICINE CABINETS WORKSHEET

robern.com/uplift-tech



(

UPLIFT' TECH MEDICINE CABINETS

robern.com/uplift-tech

MODEL	DESCRIPTION / UPGRADE OPTIONS	PRICE USD	PRICE CAD
	30"W × 27"H × 6"D		
UC30276FPNE2N	Non Lit, Electric	\$3,579	\$4,899
UC30276FPNE4N	Non-Lit, Electric+	\$4,299	\$5,899
UC30276RP3E2N	Perimeter Lit, 2700K, Electric	\$4,299	\$5,899
UC30276RP3E4N	Perimeter Lit, 2700K, Electric+	\$4,979	\$6,829
UC30276RPTE4N	Perimeter Lit, 2700K, Electric+, TUN^{TM}	\$5,229	\$7,149
	36" W × 27" H × 6" D		
UC36276FPNE2N	Non Lit, Electric	\$4,299	\$5,899
UC36276FPNE4N	Non Lit, Electric+	\$4,979	\$6,829
UC36276RP3E2N	Perimeter Lit, 2700K, Electric	\$4,979	\$6,829
UC36276RP3E4N	Perimeter Lit, 2700K, Electric+	\$5,679	\$7,779
UC36276RPTE4N	Perimeter Lit, 2700K, Electric+, TUN	\$5,879	\$8,049
	48"W × 27"H × 6"D		
UC48276FPNE2N	Non-Lit, Electric	\$5,179	\$7,099
UC48276FPNE4N	Non-Lit, Electric+	\$5,879	\$8,049
UC48276RP3E2N	Perimeter Lit, 2700K, Electric	\$5,879	\$8,049
UC48276RP3E4N	Perimeter Lit, 2700K, Electric+	\$6,579	\$8,999
UC48276RPTE4N	Perimeter Lit, 2700K, Electric+, TUN	\$6,799	\$9,329





UPLIFT' TECH MEDICINE CABINETS

robern.com/uplift-tech

	MODEL	DESCRIPTION / UPGRADE OPTIONS	PRICE USD	PRICE CAD
		Accessories		
		Glass Bins for all Cabinets		
	GLASSBIN5.25	3-1/4" W × 5-1/4" H × 2-1/8" D	\$54	\$69
	GLASSBIN6.38	$4\mbox{-}\%\mbox{''}\mbox{W}\times 6\mbox{-}3\%\mbox{''}\mbox{H}\times 2\mbox{-}1\%\mbox{''}\mbox{D}, For 6\mbox{''}\mbox{D} Cabinets$	\$54	\$69
	GLASSBIN8.5	3-1/4" W × 8-1/2" H × 2-1/8" D	\$54	\$69
V		Handle Kit		
	UHANDLE3076	30" W × 1" H × 1-¾" D, Chrome	\$699	\$929
	UHANDLE3077	30" W × 1" H × 1-¾" D, Chrome 30" W × 1" H × 1-¾" D, Polished Nickel	\$699 \$699	\$929 \$929
	UHANDLE3082	30" W × 1" H × 1-¾" D, Polished Nickel	\$699 \$699	\$929 \$929
	UHANDLE3083	30" W × 1" H × 1-¾" D. Matte Black	\$699 \$699	\$929 \$929
		,	,	\$929 \$999
	UHANDLE3676	36"W × 1"H × 1-3/"D, Chrome	\$749	·
	UHANDLE3677	36" W × 1" H × 1-3/4" D, Polished Nickel	\$749	\$999
	UHANDLE3682	36" W × 1" H × 1-3/4" D, Matte Gold	\$779	\$1,029
	UHANDLE3683	36"W × 1"H × 1-3/4"D, Matte Black	\$779	\$1,029
	UHANDLE4876	48" W × 1" H × 1-3/4" D, Chrome	\$829	\$1,099
	UHANDLE4877	$48" \text{ W} \times 1" \text{ H} \times 1^{-3} \text{/} \text{U}$ D, Polished Nickel	\$829	\$1,099
	UHANDLE4882	48" W × 1" H × 1-3/4" D, Matte Gold	\$879	\$1,179
	UHANDLE4883	48" W × 1" H × 1-3/4" D, Matte Black	\$879	\$1,179
		Surface-Mount Kits for 27"H Cabinets		
	USMK27D6P	6" D	\$299	\$399
	USMK27D6SRP	Semi-Recessed Kits for 27" H Cabinets 6"	\$299	\$399

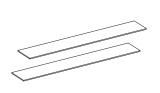
conti**coedirourerdexh page**page»

CABINETS



UPLIFT' TECH MEDICINE CABINETS

robern.com/uplift-tech



MODEL	DESCRIPTION / UPGRADE OPTIONS	PRICE USD	PRICE CAD
	Surface-Mount Bottom Kits		
UTK30D6A	30"W × 6"D	\$349	\$449
UTK36D6A	36"W × 6"D	\$349	\$449
UTK48D6A	48" W × 6" D	\$349	\$449
	Semi-Recessed Bottom Kits		
UTK30D6ASR	30"W × 6"D	\$349	\$449
UTK36D6ASR	36"W × 6"D	\$349	\$449
UTK48D6ASR	48"W × 6"D	\$349	\$449
	Ganging Kit		
UGKIT	For Uplift Tech Cabinets	\$299	\$399



AiO® MEDICINE CABINETS



MEET THE CABINET WITH EVERYTHING. A COMBINATION OF INNOVATION AND CONVENIENCE, AIO CABINETS PROVIDE A SOLUTION FOR ALL YOUR STYLING NEEDS. USE BLUETOOTH. CONNECTIVITY TO LISTEN TO YOUR FAVORITE MUSIC, CONTROL TASK LIGHTING WITH A DIMMER, CHARGE YOUR MOBILE DEVICES WITH INTEGRATED USB PORTS AND MORE.



Scan here to see the full AiO collection

DIMENSIONS AND WEIGHT

Dimensions:

- 23-1/4" x 30"
 (591 mm x 762 mm)
- 23-1/4" x 39-3/8" (591 mm x 1000 mm)
- 29-1/4" x 30" (743 mm x 762 mm)
- 29-1/4" x 39-3/8" (743 mm x 1000 mm)
- 35-1/4" x 30" (895 mm x 762 mm)
- 35-1/4" x 39-3/8" (895 mm x 1000 mm)

Depth: 4-5/8" (117 mm) Net Weight: 41 - 70 lbs

CONFIGURABLE OPTIONS

- Door Styles: Single Door, Double Door
- Upgrade Option:
 Standard or OM® Audio
- Lighting Option: Warm White (2700K) or Cool White (4000K)
- Hinge Side:
 Left or Right (24" W only)

FEATURES & BENEFITS

- OM Audio: built-in speakers with a range up to 30 feet with a 2 channel stereo at 20 watts/channel. Bluetooth connectivity supports most Android and iOS devices. Volume controlled by device
- LUM_® Lighting: Integrated dimmable LED lights and one-touch lighting control with capacitive-touch switch built into the mirror
- Choose between warm, relaxing tones (2700K) that replicate indoor lighting or cool, invigorating tones (4000K), which simulate bright daylight
- Remarkably accurate color rendering at 90+ CRI, so you can see your truest reflection
- Light direction and output eliminate dark shadows, provides bright even task lighting and rich, saturated tone in your reflection
- Dimmable LED task lighting lets you select the ideal brightness for any task
- Interior illumination with LED lighting built into the cabinet door
- Includes magnetic tool holder for small tools like tweezers and scissors
- Includes two USB charging ports and one 15A, 120VAC outlets (2 plugs) for single door and four 120VAC outlets (4 plugs) for two door
- Includes Compact Adjustable Magnifying Mirror (CAMM) with 5x
 magnification that sits on the magnetic strip in your cabinet or along the
 inside of the door so you can see yourself close up
- Constructed to operate in high humidity or damp spaces. ETL/UL
 Certified for damp locations to UL 962, CSA Standard C22.2 No. 68





robern.com/aio

AIO® MEDICINE CABINETS

CONSTRUCTION

- Durable rust-free anodized aluminum and glass construction resists intense moisture, ensuring long-lasting beauty
- Satin anodized aluminum body
- Quiet close Safeseal™ Gasket with sealed corners on cabinet body
- 3 mirror design rear of cabinet and both sides of door
- · Concealed finger pull-door edge
- Door opening angle 170 degrees (110 with provided stop): Blum self-closing hinges
- Adjustable shelving at 2" (51 mm) increments: 3 shelves for 30" H, 4 shelves for 40" H
- 1/4" (6 mm) thick adjustable clear glass shelves
- Magnetic area in the rail with cabinet to house magnetic tool holder

INSTALLATION

- This installation may require more than one person
- Install as a single unit or gang together for a multiple cabinet installation
- Recessed or surface-mount installation
- Cabinets include hardware for recessed installation. Surface-mount installations require the purchase of a surface-mount kit which includes the side kit as well as mounting hardware
- Recessed cabinets project 7/8" from wall and must be recessed no less than 3-3/4" deep
- Single field wire into electrical shelf front access serviceability
- MGKIT includes hardware to gang both sides of a cabinet. As a result, three cabinets can be ganged together from one MGKIT



AIO® MEDICINE CABINETS WORKSHEET

Example Model:	Α	C		2430	D4	P1	L		_ \	W
	A		3	•	D4		¬ -	¬	¬ ¬ ¬	
Product Line	A = AiO								VA	
Category	C = Cabinet									
Dimensions	2430 = 24" W × 30" H 2440 = 24" W × 40" H 3030 = 30" W × 30" H** 3040 = 30" W × 40" H** 3630 = 36" W × 30" H** 3640 = 36" W × 40" H**									
Depth	D4 = 4									
Door Styles	P1 = Single Door* P2 = Double Door									
Hinge Side	L = Left R = Right*									
Upgrade Options	_ = None — leave blank v A = OM® Audio	vith r	no spa	ce						
Color Temperature	W = Warm White (2700) _ = Cool White (4000K)		ave bla	ank with	no spac	e			•	

^{*} Available in 24" W Single Door only

^{**} Available as a Double Door only



AIO® MEDICINE CABINETS

robern.com/aio

	MODEL	DESCRIPTION / UPGRADE OPTIONS	PRICE USD	PRICE CAD
		24"W × 30"H × 4"D (23-1/4" W × 30" H)		
	AC2430D4P1LW	Left Hinge, LUM® Lighting, 2700K	\$2,979	\$3,949
	AC2430D4P1L	Left Hinge, LUM Lighting, 4000K	\$2,979	\$3,949
	AC2430D4P1RW	Right Hinge, LUM Lighting, 2700K	\$2,979	\$3,949
	AC2430D4P1R	Right Hinge, LUM Lighting, 4000K	\$2,979	\$3,949
	AC2430D4P1LAW	Left Hinge, LUM Lighting, 2700K, OM® Audio	\$3,799	\$5,049
4/	AC2430D4P1LA	Left Hinge, LUM Lighting, 4000K, OM Audio	\$3,799	\$5,049
	AC2430D4P1RAW	Right Hinge, LUM Lighting, 2700K, OM Audio	\$3,799	\$5,049
	AC2430D4P1RA	Right Hinge, LUM Lighting, 4000K, OM Audio	\$3,799	\$5,049
		24"W × 40"H × 4"D (23-1/4"W × 39-3/8"H)		
	AC2440D4P1LW	Left Hinge, LUM Lighting, 2700K	\$3,679	\$4,899
	AC2440D4P1L	Left Hinge, LUM Lighting, 4000K	\$3,679	\$4,899
	AC2440D4P1RW	Right Hinge, LUM Lighting, 2700K	\$3,679	\$4,899
	AC2440D4P1R	Right Hinge, LUM Lighting, 4000K	\$3,679	\$4,899
	AC2440D4P1LAW	Left Hinge, LUM Lighting, 2700K, OM Audio	\$4,499	\$5,979
	AC2440D4P1LA	Left Hinge, LUM Lighting, 4000K, OM Audio	\$4,499	\$5,979
	AC2440D4P1RAW	Right Hinge, LUM Lighting, 2700K, OM Audio	\$4,499	\$5,979
	AC2440D4P1RA	Right Hinge, LUM Lighting, 4000K, OM Audio	\$4,499	\$5,979
		30"W × 30"H × 4"D (29-1/4"W × 30"H)		
	AC3030D4P2LW	Two Door, LUM Lighting, 2700K	\$3,549	\$4,729
	AC3030D4P2L	Two Door, LUM Lighting, 4000K	\$3,549	\$4,729
	AC3030D4P2LAW	Two Door, LUM Lighting, 2700K, OM Audio	\$4,379	\$5,829
ų.	AC3030D4P2LA	Two Door, LUM Lighting, 4000K, OM Audio	\$4,379	\$5,829
		30"W × 40"H × 4"D (29-1/4"W × 39-3/8"H)		
	AC3040D4P2LW	Two Door, LUM Lighting, 2700K	\$4,229	\$5,629
	AC3040D4P2L	Two Door, LUM Lighting, 4000K	\$4,229	\$5,629
	AC3040D4P2LAW	Two Door, LUM Lighting, 2700K, OM Audio	\$5,029	\$6,699
	AC3040D4P2LA	Two Door, LUM Lighting, 4000K, OM Audio	\$5,029	\$6,699
		36"W × 30"H × 4"D (35-1/4"W × 30"H)		
	AC3630D4P2LW	Two Door, LUM Lighting, 2700K	\$4,029	\$5,349
	AC3630D4P2L	Two Door, LUM Lighting, 4000K	\$4,029	\$5,349
	AC3630D4P2LAW	Two Door, LUM Lighting, 2700K, OM Audio	\$4,879	\$6,499
4	AC3630D4P2LA	Two Door, LUM Lighting, 4000K, OM Audio	\$4,879	\$6,499

UPGRADE OPTIONS

2700K: Warm White 4000K: Cool White

OM Audio: Embedded in the cabinet are invisible speakers, a sound source with high-quality resonance you can feel but can't see.





AIO® MEDICINE CABINETS

robern.com/aio

MODEL	DESCRIPTION / UPGRADE OPTIONS	PRICE USD	PRICE CAD
	36"W × 40"H × 4"D (35-1/4"W × 30"H)		
AC3640D4P2LW	Two Door, LUM Lighting, 2700K	\$4,629	\$6,149
AC3640D4P2L	Two Door, LUM Lighting, 4000K	\$4,629	\$6,149
AC3640D4P2LAW	Two Door, LUM Lighting, 2700K, OM Audio	\$5,549	\$7,379
AC3640D4P2LA	Two Door, LUM Lighting, 4000K, OM Audio	\$5,549	\$7,379
	Accessories		
	Class Bins for all Cabinata		
0	Glass Bins for all Cabinets	4	400
GLASSBIN5.25	3-1/4" W × 5-1/4" H × 2-1/8" D	\$54	\$69
GLASSBIN6.38	$4-\frac{7}{8}$ " W × $6-\frac{3}{8}$ " H × $2-\frac{1}{8}$ " D, For 6" D Cabinets	\$54	\$69
GLASSBIN8.5	3-¼" W × 8-½" H × 2-½" D	\$54	\$69
	Accessory Trays		
MA-TRAY2.5	2-½"W × 3"H × 1-½"D, Razor/Phone Holder	\$32	\$39
MA-TRAY3	3" W × 4-11/16" H × 1-½" D	\$32	\$39
MA-TRAY5	5" W × 4-11/16" H × 1-1/2" D	\$32	\$39
	Pull-Out Magnification Mirror For 24" W Medicine Cabinet		
POMM	8"W × 5-1/8"H × 2-1/2"D, 3×	\$379	\$499
	Compact Adjustable Magnification Mirror Standard with Cabinet; Order Extras		
CAMM	3-1/2" Diameter × 3/4" D	\$56	\$69
	Push-to-Open Kit		
MPUSHKIT	³¼" W× 5%" H × 3-3/8" D	\$149	\$199

 $\frac{3}{4}$ " W × 2- $\frac{9}{16}$ " H × 2" D, Chrome

MHANDLEKIT

continued on next page »

\$279

\$379




AIO® MEDICINE CABINETS

robern.com/aio

MODEL	DESCRIPTION / UPGRADE OPTIONS	PRICE USD	PRICE CAD
	Accessories		
	Surface-Mount Kits for 30" H Cabinets		
MSMK30D4P	4" D	\$149	\$199
	Surface-Mount Kits for 40"H Cabinets		
MSMK40D4P	4" D	\$349	\$449
	Surface-Mount Bottom Kits		
MGKIT	Ganging Kit	\$87	\$129





RAISE THE BAR FOR BATHROOM STORAGE.

THE M SERIES RESERVE COLLECTION ELEVATES
THE SOPHISTICATED PROFILE AND UNPARALLELED
VERSATILITY OF OUR M SERIES CABINETS WITH MORE
OPTIONS, MORE ORGANIZATION, AND MORE FEATURES
THAN EVER BEFORE.



Scan here to see the full M Series Reserve collection

DIMENSIONS & WEIGHT

Dimensions:

- 15-1/4" x 30" (387 mm x 762 mm)
- 15-1/4" x 36" (387 mm x 914 mm)
- 15-1/4" x 39-3/8" (387 mm x 1000 mm)
- 15-1/4" × 48" (387 mm x 1219 mm)
- 15-1/4" x 72" (387 mm x 1829 mm)
- 19-1/4" x 30" 489 mm x 762 mm)
- 19-1/4" x 36" (489 mm x 914 mm)
- 19-1/4" x 39-3/8" (489 mm x 1000 mm)
- 19-1/4" x 48" (489 mm x 1219 mm)
- 19-1/4" x 72" (489 mm x 1829 mm)
- 23-1/4" x 30" (591 mm x 762 mm)
- 23-1/4" x 36" (591 mm x 914 mm)
- 23-1/4" x 39-3/8" (591 mm x 1000 mm)
- 23-1/4" x 48" (591 mm x 1219 mm)
- 23-1/4" x 72" (591 mm x 1829 mm)
- 29-1/4" x 30" (743 mm x 762 mm)
- 29-1/4" x 36" (743 mm x 914 mm)
- 29-1/4" x 39-3/8" (743 mm x 1000 mm)
- 29-1/4" x 48" (743 mm x 1219 mm)

Depth: 4" (102 mm), 6" (152 mm)

CONFIGURABLE OPTIONS

- Edge Type: Polished Edge or Bevel Edge
- · Options:
 - Standard Offering: Slow-Close Hinges, Magnetic Storage, Storage Tray
 - Electric Upgrade: Sliding Magnification Mirror, Wire Organizer,
 Interior Lighting, USB Charging Ports, Electrical Outlets, Storage Bins
 - Electric+ Upgrade: Night Light, Auto Defogger

FEATURES & BENEFITS

- A personalized storage solution rich with possibilities
- Cantilever Shelves feature hidden adjustment holes for a clean and custom-built appearance
- Slow-close hinges prevent slamming, reduce wear and tear on your cabinet, and ensure a soft closure every time. Blum 155 degree 3-way adjustable hinges
- A magnetic storage strip keeps metal grooming tools neatly arranged and within easy reach. Simple tool-less snap in installation that is adjustable along a horizontal track
- Conveniently organize small items such as eyeglasses, contact lens cases, and cosmetics with the Storage Tray. Simple tool-less installation that is adjustable along a horizontal track
- Black accessories designed to coordinates together for optimal storage and functionality solutions
- Electric Upgrade:
 - Integrated interior cabinet lights turn on when the door is open and off when it is closed. The sensor controlled, low wattage interior LED light features a warm white (3000K) for a relaxing tone
 - An adjustable magnification mirror provides an enhanced view for close-up grooming tasks with 5x magnification to help with those up-close details. Simple tool-less installation, adjustment and locking that is adjustable along a vertical track. Extends over 13" outside of the cabinet and can tilt +/- 25 degrees for better viewing



CABINETS

M SERIES RESERVE™ MEDICINE CABINETS

- Keep cords and cables off the countertop while charging your devices with a wire organizer. Simple tool-less installation to lock in place and adjustable along a vertical track. Included tie wrap keeps wires neat and tidy
- Two built-in outlets accommodate four plugs to keep your styling tools powered up. 15A, 120VAC tamper resistant outlet, to provide power for items such as electric razors and curling irons
- Two integrated USB ports charge your devices while you prepare for the day ahead (total output 4.2 A, 5V)
- Keep makeup brushes, cosmetics, and small grooming tools from spilling out of the cabinet with storage bins. 5" x 1-13/16" storage bin has compartments that can hold smaller items up to 5/8" diameter and 2-1/2" x 3-5/8" storage bin allows for storage of tall items.
 Simple tool-less installation adjustable along a horizontal track
- Electric+ Upgrade:
 - Soft LED lighting along the bottom of the cabinet door casts an
 elegant glow over your styling space and provides gentle wayfinding
 light. The built-in timer can follow an automatic 12-hour on/off cycle
 or be programmed to suit your preferences
 - Patented auto defogging technology ensures a hands-free clear reflection. Smart technology senses when to defog by measuring air temperature, surface temperature and humidity
- Compatible with Vesper, InLine, Profiles, M Series*, M Series Reserve, PL Series*, PL PORTRAY, AiO Cabinet*, Vitality Cabinet* (cabinets marked with * are only compatible when recess installation)
- Incorporate the benefits of a Full Length mirror into your space with the 72" H cabinet featuring the convenience of hidden storage
- Ideal for ADA applications
- Constructed to operate in high humidity or damp spaces. Electric and Electric+ Upgrades are ETL Certified for damp locations to UL 962, CSA Standard C22.2, No. 68

CONSTRUCTION

- Durable rust-free anodized aluminum and glass construction resists intense moisture, ensuring long-lasting beauty
- · Satin anodized aluminum construction
- Robern's quiet close Safeseal gasket protects the interior from dust and moisture
- Bevel edge refers to a mirror with edges cut and polished to a 3/4" angle to produce a sculpted, framed look, while polished edge ensures a clean design with no sharp edges
 (3 mm - polished, 4 mm - bevel)
- Three-mirror design provides a mirror on the inside rear of the cabinet and both sides of the door - simplifying the daily routine by providing access to personal items with the use of the mirror at the same time
- Configure the interior of your cabinet to accommodate essential items
 of varying heights, from electric toothbrushes to your favorite fragrance
 with 1/4" (6 mm) thick adjustable clear glass shelves that can adjust in 1"
 (51 mm) increments: 3 shelves for 30" H, 4 shelves for 36" H, 40" H and

- 48" H, 8 shelves for 72" H. Save time with setting up your cabinet by adding 2 clips per shelf
- Salt Spray Testing (ASTM Standard) for 300 hours to ensure durability
- Cass Testing copper test
 (simulate whole life of product)
 - accelerated age testing

INSTALLATION

- This installation may require more than one person
- Recessed, semi-recessed or surface-mount installation
- Cabinets include hardware for recessed installation. Surfacemount and semi-recessed installations require the purchase of a kit which includes the side kit as well as mounting hardware
- Recessed cabinets project 7/8" from wall and must be recessed no less than 3-3/4"
- Standard and Electric Upgrade are reversible, allowing the customer to choose orientation for hinges. Electric+ Upgrade is available in left hinge and right hinge

M SERIES RESERVE™ MEDICINE CABINETS WORKSHEET

Example Model:		M	R	1630	D	4 F	В Е	2
		Г М	┌		٦٢	$\neg \vdash$	$\neg \vdash$	٦
				<u> </u>	⊿ ∟	,		
							,	•
Product Line	M = M Series							
Category	R = Reserve Cabine	t						
Dimensions	1630 = 16" W × 30"	Н						
	1636 = 16" W × 36"	Н						
	1640 = 16" W × 40"	Н						
	1648 = 16" W × 48"	Н						
	1672 = 16" W × 72" l	H*						
	2030 = 20" W × 30	" H						
	2036 = 20" W × 36	" H						
	2040 = 20" W × 40)" H						
	2048 = 20" W × 48	" H						
	2072 = 20" W × 72"	′ H*						
	2430 = 24" W × 30	" H						
	2436 = 24" W × 36'	' H						
	2440 = 24" W × 40	" H						
	2448 = 24" W × 48	" H						
	2472 = 24" W × 72"	'H*						
	3030 = 30" W × 30	" H						
	3036 = 30" W × 36	" H						
	3040 = 30" W × 40)" H						
	3048 = 30" W × 48	" H						
Depth	D4 = 4"							
	D6 = 6"							
Edge Type	FP = Polished Edge							
	FB = Bevel Edge							
Features	EO = Standard Offer Storage, Storage Tra				Magne	tic		
	E2 = Electric Upgra Wire Organizer, Up Lighting, USB Charg and Storage Bins, R	grade ging Po	Options Ir orts, Electi	nterior rical Ou		r,		
	E4 = Electric+ Upgr Left and Right Hing		_	and Au	tomati	c Defog	gger,	

^{*72&}quot; H not available with Electric+ Upgrade





robern.com/m-series-reserve

16"W × 30"H × 4"D (15-¼"W × 30"H) MR1630D4FPE0 Polished Edge \$1,249 MR1630D4FBE0 Bevel Edge \$1,249 MR1630D4FPE2 Polished Edge, Electric \$1,899 MD1630D4FPE2 David Edge, Electric \$1,899	\$1,699 \$1,699 \$2,599 \$2,599 \$4,079 \$4,079
MR1630D4FBE0 Bevel Edge \$1,249 MR1630D4FPE2 Polished Edge, Electric \$1,899	\$1,699 \$2,599 \$2,599 \$4,079
MR1630D4FPE2 Polished Edge, Electric \$1,899	\$2,599 \$2,599 \$4,079 \$4,079
	\$2,599 \$4,079 \$4,079
MD1070D4EDE0 Burlet El II	\$4,079 \$4,079
MR1630D4FBE2 Bevel Edge, Electric \$1,899	\$4,079
MR1630D4FPE4L Polished Edge, Electric+, Left Hinge \$2,979	
MR1630D4FPE4R Polished Edge, Electric+, Right Hinge \$2,979	\$4,079
MR1630D4FBE4L Bevel Edge, Electric+, Left Hinge \$2,979	
MR1630D4FBE4R Bevel Edge, Electric+, Right Hinge \$2,979	\$4,079
16"W × 30"H × 6"D (15-1/4"W × 30"H)	
MR1630D6FPE0 Polished Edge \$1,549	\$2,129
MR1630D6FBE0 Bevel Edge \$1,549	\$2,129
MR1630D6FPE2 Polished Edge, Electric \$2,199	\$2,999
MR1630D6FBE2 Bevel Edge, Electric \$2,199	\$2,999
MR1630D6FPE4L Polished Edge, Electric+, Left Hinge \$3,329	\$4,549
MR1630D6FPE4R Polished Edge, Electric+, Right Hinge \$3,329	\$4,549
MR1630D6FBE4L Bevel Edge, Electric+, Left Hinge \$3,329	\$4,549
MR1630D6FBE4R Bevel Edge, Electric+, Right Hinge \$3,329	\$4,549
16"W × 36"H × 4"D (15-1/4"W × 36"H)	
MR1636D4FPEO Polished Edge \$1,399	\$1,929
MR1636D4FBE0 Bevel Edge \$1,399	\$1,929
MR1636D4FPE2 Polished Edge, Electric \$2,049	\$2,799
MR1636D4FBE2 Bevel Edge, Electric \$2,049	\$2,799
MR1636D4FPE4L Polished Edge, Electric+, Left Hinge \$3,149	\$4,299
MR1636D4FPE4R Polished Edge, Electric+, Right Hinge \$3,149	\$4,299
MR1636D4FBE4L Bevel Edge, Electric+, Left Hinge \$3,149	\$4,299
MR1636D4FBE4R Bevel Edge, Electric+, Right Hinge \$3,149	\$4,299
16"W × 36"H × 6"D (15-1/4"W × 36"H)	
MR1636D6FPEO Polished Edge \$1,699	\$2,329
MR1636D6FBE0 Bevel Edge \$1,699	\$2,329
MR1636D6FPE2 Polished Edge, Electric \$2,349	\$3,229
MR1636D6FBE2 Bevel Edge, Electric \$2,349	\$3,229
MR1636D6FPE4L Polished Edge, Electric+, Left Hinge \$3,499	\$4,799
MR1636D6FPE4R Polished Edge, Electric+, Right Hinge \$3,499	\$4,799
MR1636D6FBE4L Bevel Edge, Electric+, Left Hinge \$3,499	\$4,799

Bevel Edge, Electric+, Right Hinge

Standard: Slow-Close Hinges, Magnetic Storage, Storage Tray

Electric Upgrade: Sliding Magnification Mirror, Wire Organizer, Interior Lighting, USB Charging Ports,

MR1636D6FBE4R

Electrical Outlets and Storage Bins

Electric+ Upgrade: Night Light, Auto Defogger

continued on next page »

\$3,499

\$4,799





robern.com/m-series-reserve

	MODEL	DESCRIPTION / UPGRADE OPTIONS	PRICE USD	PRICE CAD
		16"W × 40"H × 4"D (15-1/4" W × 39-3/8" H)		
	MR1640D4FPE0	Polished Edge	\$1,699	\$2,199
	MR1640D4FBE0	Bevel Edge	\$1,699	\$2,329
	MR1640D4FPE2	Polished Edge, Electric	\$2,349	\$3,229
	MR1640D4FBE2	Bevel Edge, Electric	\$2,349	\$3,229
	MR1640D4FPE4L	Polished Edge, Electric+, Left Hinge	\$3,499	\$4,799
	MR1640D4FPE4R	Polished Edge, Electric+, Right Hinge	\$3,499	\$4,799
	MR1640D4FBE4L	Bevel Edge, Electric+, Left Hinge	\$3,499	\$4,799
	MR1640D4FBE4R	Bevel Edge, Electric+, Right Hinge	\$3,499	\$4,799
		16"W × 40"H × 6"D (15-1/4" W × 39-3/8" H)		
	MR1640D6FPE0	Polished Edge	\$1,999	\$2,749
	MR1640D6FBE0	Bevel Edge	\$1,999	\$2,749
	MR1640D6FPE2	Polished Edge, Electric	\$2,649	\$3,629
	MR1640D6FBE2	Bevel Edge, Electric	\$2,649	\$3,449
	MR1640D6FPE4L	Polished Edge, Electric+, Left Hinge	\$3,849	\$5,279
	MR1640D6FPE4R	Polished Edge, Electric+, Right Hinge	\$3,849	\$5,279
	MR1640D6FBE4L	Bevel Edge, Electric+, Left Hinge	\$3,849	\$5,279
	MR1640D6FBE4R	Bevel Edge, Electric+, Right Hinge	\$3,849	\$5,279
•		16"W × 48"H × 4"D (15-½"W × 48"H)		
	MR1648D4FPE0	Polished Edge	\$1,879	\$2,429
	MR1648D4FBE0	Bevel Edge	\$1,879	\$2,579
	MR1648D4FPE2	Polished Edge, Electric	\$2,529	\$3,279
	MR1648D4FBE2	Bevel Edge, Electric	\$2,529	\$3,479
	MR1648D4FPE4L	Polished Edge, Electric+, Left Hinge	\$3,699	\$5,079
	MR1648D4FPE4R	Polished Edge, Electric+, Right Hinge	\$3,699	\$5,079
	MR1648D4FBE4L	Bevel Edge, Electric+, Left Hinge	\$3,699	\$5,079
	MR1648D4FBE4R	Bevel Edge, Electric+, Right Hinge	\$3,699	\$5,079
1				
. 🔨		16"W × 48"H × 6"D (15-1/4" W × 48" H)		
	MR1648D6FPE0	Polished Edge	\$2,179	\$2,979
	MR1648D6FBE0	Bevel Edge	\$2,179	\$2,979
	MR1648D6FPE2	Polished Edge, Electric	\$2,829	\$3,879
	MR1648D6FBE2	Bevel Edge, Electric	\$2,829	\$3,879
	MR1648D6FPE4L	Polished Edge, Electric+, Left Hinge	\$4,049	\$5,549
	MR1648D6FPE4R	Polished Edge, Electric+, Right Hinge	\$4,049	\$5,549
	MR1648D6FBE4L	Bevel Edge, Electric+, Left Hinge	\$4,049	\$5,549
	MR1648D6FBE4R	Bevel Edge, Electric+, Right Hinge	\$4,049	\$5,549
1				

Standard: Slow-Close Hinges, Magnetic Storage, Storage Tray. **Electric Upgrade:** Sliding Magnification Mirror, Wire Organizer, Interior Lighting, USB Charging Ports, Electrical Outlets and Storage Bins. **Electric+ Upgrade:** Night Light, Auto Defogger.

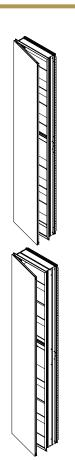


CABINETS



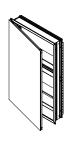
M SERIES RESERVE™ MEDICINE CABINETS

robern.com/m-series-reserve

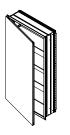


MODEL	DESCRIPTION / UPGRADE OPTIONS	PRICE USD	PRICE CAD
	16"W × 72"H × 4"D (15-1/4"W × 72"H)		
MR1672D4FPE0	Polished Edge	\$3,529	\$4,829
MR1672D4FBE0	Bevel Edge	\$3,529	\$4,829
MR1672D4FPE2	Polished Edge, Electric	\$4,179	\$5,729
MR1672D4FBE2	Bevel Edge, Electric	\$4,179	\$5,729

	16"W × 72"H × 6"D (15-1/4"W × 72"H)		
MR1672D6FPE0	Polished Edge	\$3,829	\$5,249
MR1672D6FBE0	Bevel Edge	\$3,829	\$5,249
MR1672D6FPE2	Polished Edge, Electric	\$4,479	\$6,129
MR1672D6FBE2	Bevel Edge, Electric	\$4,479	\$6,129





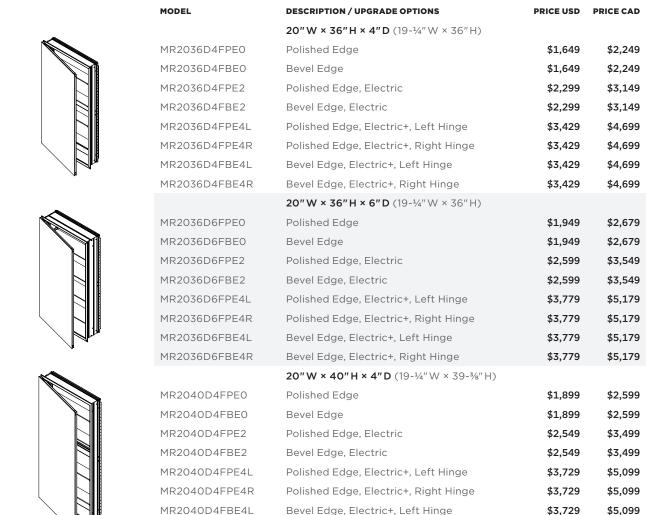


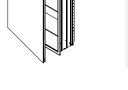
Standard: Slow-Close Hinges, Magnetic Storage, Storage Tray. **Electric Upgrade:** Sliding Magnification Mirror, Wire Organizer, Interior Lighting, USB Charging Ports, Electrical Outlets and Storage Bins. **Electric+ Upgrade:** Night Light, Auto Defogger.





robern.com/m-series-reserve





MR2040D6FBE2 Bevel Edge, Electric \$2,849 \$3,899 MR2040D6FPF4I Polished Edge, Electric+, Left Hinge \$4,079 \$5,579 MR2040D6FPE4R Polished Edge, Electric+, Right Hinge \$4,079 \$5,579 MR2040D6FBE4L Bevel Edge, Electric+, Left Hinge \$4,079 \$5,579 MR2040D6FBE4R Bevel Edge, Electric+, Right Hinge \$4,079 \$5,579

Bevel Edge, Electric+, Right Hinge

Polished Edge

Polished Edge, Electric

Bevel Edge

20"W × 40"H × 6"D (19-1/4"W × 39-3/8"H)

Standard: Slow-Close Hinges, Magnetic Storage, Storage Tray

Electric Upgrade: Sliding Magnification Mirror, Wire Organizer, Interior Lighting, USB Charging Ports,

MR2040D4FBF4R

MR2040D6FPE0

MR2040D6FBE0

MR2040D6FPE2

Electrical Outlets and Storage Bins

Electric+ Upgrade: Night Light, Auto Defogger

continued on next page »

\$3,729

\$2,199

\$2,199

\$2,849

\$5,099

\$2,999

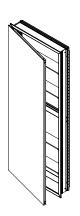
\$2,999

\$3,899

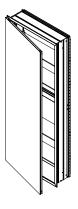




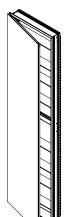
robern.com/m-series-reserve



MODEL	DESCRIPTION / UPGRADE OPTIONS	PRICE USD	PRICE CAD
	20"W × 48"H × 4"D (19-1/4"W × 48"H)		
MR2048D4FPE0	Polished Edge	\$2,079	\$2,849
MR2048D4FBE0	Bevel Edge	\$2,079	\$2,849
MR2048D4FPE2	Polished Edge, Electric	\$2,729	\$3,749
MR2048D4FBE2	Bevel Edge, Electric	\$2,729	\$3,749
MR2048D4FPE4L	Polished Edge, Electric+, Left Hinge	\$3,929	\$5,379
MR2048D4FPE4R	Polished Edge, Electric+, Right Hinge	\$3,929	\$5,379
MR2048D4FBE4L	Bevel Edge, Electric+, Left Hinge	\$3,929	\$5,379
MR2048D4FBE4R	Bevel Edge, Electric+, Right Hinge	\$3,929	\$5,379



	20"W × 48"H × 6"D (19-1/4"W × 48"H)		
MR2048D6FPE0	Polished Edge	\$2,379	\$3,249
MR2048D6FBE0	Bevel Edge	\$2,379	\$3,249
MR2048D6FPE2	Polished Edge, Electric	\$3,029	\$4,149
MR2048D6FBE2	Bevel Edge, Electric	\$3,029	\$4,149
MR2048D6FPE4L	Polished Edge, Electric+, Left Hinge	\$4,299	\$5,899
MR2048D6FPE4R	Polished Edge, Electric+, Right Hinge	\$4,299	\$5,899
MR2048D6FBE4L	Bevel Edge, Electric+, Left Hinge	\$4,299	\$5,899
MR2048D6FBE4R	Bevel Edge, Electric+, Right Hinge	\$4,299	\$5,899



	20"W × 72"H × 4"D (19-1/4"W × 72"H)		
MR2072D4FPE0	Polished Edge	\$3,699	\$5,079
MR2072D4FBE0	Bevel Edge	\$3,699	\$5,079
MR2072D4FPE2	Polished Edge, Electric	\$4,349	\$5,949
MR2072D4FBE2	Bevel Edge, Electric	\$4,349	\$5,949

Standard: Slow-Close Hinges, Magnetic Storage, Storage Tray

Electric Upgrade: Sliding Magnification Mirror, Wire Organizer, Interior Lighting, USB Charging Ports,

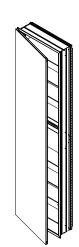
Electrical Outlets and Storage Bins

Electric+ Upgrade: Night Light, Auto Defogger





robern.com/m-series-reserve



MODEL	DESCRIPTION / UPGRADE OPTIONS	PRICE USD	PRICE CAD
	20"W × 72"H × 6"D (19-1/4"W × 72"H)		
MR2072D6FPE0	Polished Edge	\$3,999	\$5,479
MR2072D6FBE0	Bevel Edge	\$3,999	\$5,479
MR2072D6FPE2	Polished Edge, Electric	\$4,649	\$6,379
MR2072D6FBE2	Bevel Edge, Electric	\$4,649	\$6,379



MR2430D4FPE0	Polished Edge	\$1,549	\$2,129
MR2430D4FBE0	Bevel Edge	\$1,549	\$2,129
MR2430D4FPE2	Polished Edge, Electric	\$2,199	\$2,999
MR2430D4FBE2	Bevel Edge, Electric	\$2,199	\$2,999
MR2430D4FPE4L	Polished Edge, Electric+, Left Hinge	\$3,299	\$4,529
MR2430D4FPE4R	Polished Edge, Electric+, Right Hinge	\$3,299	\$4,529
MR2430D4FBE4L	Bevel Edge, Electric+, Left Hinge	\$3,299	\$4,529
MR2430D4FBE4R	Bevel Edge, Electric+, Right Hinge	\$3,299	\$4,529
	24"W × 30"H × 6"D (23-1/4"W × 30"H)		
MR2430D6FPE0	Polished Edge	\$1,849	\$2,529

24"W × 30"H × 4"D (23-1/4"W × 30"H)



MR2430D6FBE0

MR2430D6FPE2

MR2436D4FPE4L

MR2436D4FPE4R

MR2436D4FBE4L

MR2436D4FBE4R

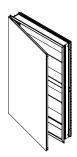


Polished Edge, Electric+, Left Hinge

Polished Edge, Electric+, Right Hinge

Bevel Edge, Electric+, Left Hinge

Bevel Edge, Electric+, Right Hinge



Standard: Slow-Close Hinges, Magnetic Storage, Storage Tray. Electric Upgrade: Sliding Magnification Mirror, Wire Organizer, Interior Lighting, USB Charging Ports, Electrical Outlets and Storage Bins. Electric+ Upgrade: Night Light, Auto Defogger.

Bevel Edge

Polished Edge, Electric

continued on next page »

\$1,849

\$2,499

\$3,499

\$3,499

\$3,499

\$3,499

\$2,529

\$3,429

\$4,799

\$4,799

\$4,799

\$4,799



	MODEL	DESCRIPTION / UPGRADE OPTIONS	PRICE USD	PRICE CAD
		24"W × 36"H × 6"D (23-1/4"W × 36"H)		
	MR2436D6FPE0	Polished Edge	\$1,999	\$2,749
	MR2436D6FBE0	Bevel Edge	\$1,999	\$2,749
	MR2436D6FPE2	Polished Edge, Electric	\$2,649	\$3,629
	MR2436D6FBE2	Bevel Edge, Electric	\$2,649	\$3,629
	MR2436D6FPE4L	Polished Edge, Electric+, Left Hinge	\$3,849	\$5,279
	MR2436D6FPE4R	Polished Edge, Electric+, Right Hinge	\$3,849	\$5,279
	MR2436D6FBE4L	Bevel Edge, Electric+, Left Hinge	\$3,849	\$5,279
A t	MR2436D6FBE4R	Bevel Edge, Electric+, Right Hinge	\$3,849	\$5,279
		24"W × 40"H × 4"D (23-1/4"W × 39-3/8"H)		
	MR2440D4FPE0	Polished Edge	\$1,949	\$2,679
	MR2440D4FBE0	Bevel Edge	\$1,949	\$2,679
	MR2440D4FPE2	Polished Edge, Electric	\$2,599	\$3,549
	MR2440D4FBE2	Bevel Edge, Electric	\$2,599	\$3,549
	MR2440D4FPE4L	Polished Edge, Electric+, Left Hinge	\$3,799	\$5,199
	MR2440D4FPE4R	Polished Edge, Electric+, Right Hinge	\$3,799	\$5,199
	MR2440D4FBE4L	Bevel Edge, Electric+, Left Hinge	\$3,799	\$5,199
	MR2440D4FBE4R	Bevel Edge, Electric+, Right Hinge	\$3,799	\$5,199
		24"W × 40"H × 6"D (23-1/4"W × 39-3/8"H)		
	MR2440D6FPE0	Polished Edge	\$2,249	\$3,079
	MR2440D6FBE0	Bevel Edge	\$2,249	\$3,079
	MR2440D6FPE2	Polished Edge, Electric	\$2,899	\$3,979
	MR2440D6FBE2	Bevel Edge, Electric	\$2,899	\$3,979
	MR2440D6FPE4L	Polished Edge, Electric+, Left Hinge	\$4,149	\$5,679
	MR2440D6FPE4R	Polished Edge, Electric+, Right Hinge	\$4,149	\$5,679
	MR2440D6FBE4L	Bevel Edge, Electric+, Left Hinge	\$4,149	\$5,679
	MR2440D6FBE4R	Bevel Edge, Electric+, Right Hinge	\$4,149	\$5,679
. 🛋		24"W × 48"H × 4"D (23-1/4"W × 48"H)		
	MR2448D4FPE0	Polished Edge	\$2,129	\$2,929
	MR2448D4FBE0	Bevel Edge	\$2,129	\$2,929
	MR2448D4FPE2	Polished Edge, Electric	\$2,779	\$3,799
	MR2448D4FBE2	Bevel Edge, Electric	\$2,779	\$3,799
	MR2448D4FPE4L	Polished Edge, Electric+, Left Hinge	\$3,999	\$5,479
	MR2448D4FPE4R	Polished Edge, Electric+, Right Hinge	\$3,999	\$5,479
	MR2448D4FBE4L	Bevel Edge, Electric+, Left Hinge	\$3,999	\$5,479
	MR2448D4FBE4R	Bevel Edge, Electric+, Right Hinge	\$3,999	\$5,479
\				

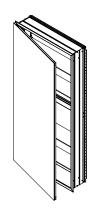
continued on next page »

Standard: Slow-Close Hinges, Magnetic Storage, Storage Tray. Electric Upgrade: Sliding Magnification Mirror, Wire Organizer, Interior Lighting, USB Charging Ports, Electrical Outlets and Storage Bins. Electric+ Upgrade: Night Light, Auto Defogger.

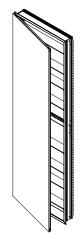




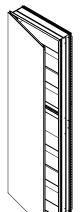
robern.com/m-series-reserve



MODEL	DESCRIPTION / UPGRADE OPTIONS	PRICE USD	PRICE CAD
	24"W × 48"H × 6"D (23-1/4"W × 48"H)		
MR2448D6FPE0	Polished Edge	\$2,429	\$3,329
MR2448D6FBE0	Bevel Edge	\$2,429	\$3,329
MR2448D6FPE2	Polished Edge, Electric	\$3,079	\$4,229
MR2448D6FBE2	Bevel Edge, Electric	\$3,079	\$4,229
MR2448D6FPE4L	Polished Edge, Electric+, Left Hinge	\$4,349	\$5,949
MR2448D6FPE4R	Polished Edge, Electric+, Right Hinge	\$4,349	\$5,949
MR2448D6FBE4L	Bevel Edge, Electric+, Left Hinge	\$4,349	\$5,949
MR2448D6FBE4R	Bevel Edge, Electric+, Right Hinge	\$4,349	\$5,949



	24"W × 72"H × 4"D (23-1/4" W × 72" H)		
MR2472D4FPE0	Polished Edge	\$3,899	\$5,349
MR2472D4FBE0	Bevel Edge	\$3,899	\$5,349
MR2472D4FPE2	Polished Edge, Electric	\$4,549	\$6,229
MR2472D4FBE2	Bevel Edge, Electric	\$4,549	\$6,229



	24"W × 72"H × 6"D (23-1/4"W × 72"H)		
MR2472D6FPE0	Polished Edge	\$4,199	\$5,749
MR2472D6FBE0	Bevel Edge	\$4,199	\$5,749
MR2472D6FPE2	Polished Edge, Electric	\$4,849	\$6,649
MR2472D6FRF2	Bevel Edge Electric	\$4 849	\$6 649

Standard: Slow-Close Hinges, Magnetic Storage, Storage Tray

Electric Upgrade: Sliding Magnification Mirror, Wire Organizer, Interior Lighting, USB Charging Ports,

Electrical Outlets and Storage Bins

Electric+ Upgrade: Night Light, Auto Defogger

CABINETS

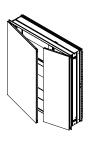


M SERIES RESERVE™ MEDICINE CABINETS

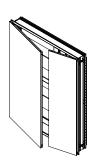
robern.com/m-series-reserve



MODEL	DESCRIPTION / UPGRADE OPTIONS	PRICE USD	PRICE CAD
	30"W × 30"H × 4"D (29-1/4"W × 30"H)		
MR3030D4FPEO	Polished Edge	\$2,049	\$2,799
MR3030D4FBE0	Bevel Edge	\$2,049	\$2,799
MR3030D4FPE2	Polished Edge, Electric	\$3,199	\$4,379
MR3030D4FBE2	Bevel Edge, Electric	\$3,199	\$4,379
MR3030D4FPE4L	Polished Edge, Electric+	\$4,029	\$5,529
MR3030D4FBE4L	Bevel Edge, Electric+	\$4,029	\$5,529



	30"W × 30"H × 6"D (29-1/4"W × 30"H)		
MR3030D6FPE0	Polished Edge	\$2,849	\$3,899
MR3030D6FBE0	Bevel Edge	\$2,349	\$3,229
MR3030D6FPE2	Polished Edge, Electric	\$3,499	\$4,799
MR3030D6FBE2	Bevel Edge, Electric	\$3,499	\$4,799
MR3030D6FPE4L	Polished Edge, Electric+	\$4,399	\$6,029
MR3030D6FBE4L	Bevel Edge, Electric+	\$4,399	\$6,029



	30"W × 36"H × 4"D (29-1/4" W × 36" H)		
MR3036D4FPE0	Polished Edge	\$2,199	\$2,999
MR3036D4FBE0	Bevel Edge	\$2,199	\$2,999
MR3036D4FPE2	Polished Edge, Electric	\$3,349	\$4,579
MR3036D4FBE2	Bevel Edge, Electric	\$3,349	\$4,579
MR3036D4FPE4L	Polished Edge, Electric+	\$4,199	\$5,749
MR3036D4FBE4L	Bevel Edge, Electric+	\$4,199	\$5,749



	30"W × 36"H × 6"D (29-1/4" W × 36"H)		
MR3036D6FPE0	Polished Edge	\$2,999	\$4,099
MR3036D6FBE0	Bevel Edge	\$2,499	\$3,429
MR3036D6FPE2	Polished Edge, Electric	\$3,649	\$4,999
MR3036D6FBE2	Bevel Edge, Electric	\$3,649	\$4,999
MR3036D6FPE4L	Polished Edge, Electric+	\$4,579	\$6,279
MR3036D6FBE4L	Bevel Edge, Electric+	\$4,579	\$6,279

Standard: Slow-Close Hinges, Magnetic Storage, Storage Tray

Electric Upgrade: Sliding Magnification Mirror, Wire Organizer, Interior Lighting, USB Charging Ports,

Electrical Outlets and Storage Bins

Electric+ Upgrade: Night Light, Auto Defogger

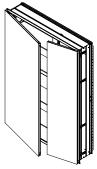




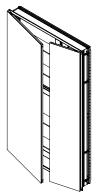
robern.com/m-series-reserve



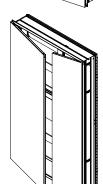
MODEL	DESCRIPTION / UPGRADE OPTIONS	PRICE USD	PRICE CAD
	30"W×40"H×4"D (29-1/4"W×39-3/8"H)		
MR3040D4FPE0	Polished Edge	\$2,449	\$3,349
MR3040D4FBE0	Bevel Edge	\$2,449	\$3,349
MR3040D4FPE2	Polished Edge, Electric	\$3,599	\$4,929
MR3040D4FBE2	Bevel Edge, Electric	\$3,599	\$4,929
MR3040D4FPE4L	Polished Edge, Electric+	\$4,529	\$6,199
MR3040D4FBE4L	Bevel Edge, Electric+	\$4,529	\$6,199



	30″W × 40″H × 6″D (29-1⁄4″W × 39-3⁄8″H)		
MR3040D6FPE0	Polished Edge	\$3,249	\$4,449
MR3040D6FBE0	Bevel Edge	\$2,749	\$3,779
MR3040D6FPE2	Polished Edge, Electric	\$3,899	\$5,349
MR3040D6FBE2	Bevel Edge, Electric	\$3,899	\$5,349
MR3040D6FPE4L	Polished Edge, Electric+	\$4,879	\$6,679
MR3040D6FBE4L	Bevel Edge, Electric+	\$4,879	\$6,679



	$30"W \times 48"H \times 4"D (29-\frac{1}{4}"W \times 48"H)$		
MR3048D4FPE0	Polished Edge	\$2,629	\$3,599
MR3048D4FBE0	Bevel Edge	\$2,629	\$3,599
MR3048D4FPE2	Polished Edge, Electric	\$3,779	\$5,179
MR3048D4FBE2	Bevel Edge, Electric	\$3,779	\$5,179
MR3048D4FPE4L	Polished Edge, Electric+	\$4,729	\$6,479
MR3048D4FBE4L	Bevel Edge, Electric+	\$4,729	\$6,479



	30"W × 48"H × 6"D (29-1/4"W × 48"H)		
MR3048D6FPE0	Polished Edge	\$3,429	\$4,699
MR3048D6FBE0	Bevel Edge	\$2,929	\$3,999
MR3048D6FPE2	Polished Edge, Electric	\$4,079	\$5,579
MR3048D6FBE2	Bevel Edge, Electric	\$4,079	\$5,579
MR3048D6FPE4L	Polished Edge, Electric+	\$5,079	\$6,949
MR3048D6FBE4L	Bevel Edge, Electric+	\$5,079	\$6,949

Standard: Slow-Close Hinges, Magnetic Storage, Storage Tray

Electric Upgrade: Sliding Magnification Mirror, Wire Organizer, Interior Lighting, USB Charging Ports,

Electrical Outlets and Storage Bins

Electric+ Upgrade: Night Light, Auto Defogger

CABINETS

M SERIES RESERVE™ MEDICINE CABINETS

robern.com/m-series-reserve

	MODEL	DESCRIPTION / UPGRADE OPTIONS	PRICE USD	PRICE CAD
		Accessories		
roben	HT-MAGORG	Magnetic Storage 3- $\frac{3}{4}$ " W x $\frac{13}{16}$ " H x $\frac{3}{16}$ " D	\$49	\$69
	HT-ORGKIT	Organization Kit (2 Storage Bins and Storage Tray) For M Series Reserve Cabinets Included: Storage Tray, Bin 1 and Bin 2 Storage Tray: 6" W x ½"H x 3" D Bin 1: 2-½"W x 3-¾"H x 2-½"D Bin 2: 5" W x 1-1¾6"H x 2-½"D	\$109	\$149
		Magnification Mirror, 5x For M Series Reserve Electric and Electric+ Upgrade		
	VT-SPOMM	7- 5/16 " W × 3-¾" H × 2-1/8" D or 13- 9/16 " fully extended	\$349	\$479
	VT-SPOMM-L	Lighted Magnification Mirror, Pull Out, Sliding	\$449	\$599
		Glass Bins		
	GLASSBIN5.25	3-1/4" W × 5-1/4" H × 2-1/8" D	\$54	\$69
	GLASSBIN6.38	4-%" W × $6-%$ " H × $2-%$ " D, For 6" D Cabinets	\$54	\$69
	GLASSBIN8.5	3-1/4" W × 8-1/2" H × 2-1/6" D	\$54	\$69
		Push-To-Open Kit		
	MPUSHKIT	$^34''$ W × $^58''$ H × $^3-^36''$ D, For Standard Offering (shown)	\$129	\$179
60 /	VT-PUSHKIT	$^{3}\!4''W\times ^{5}\!\%''H\times 3\text{-}^{3}\!\%''D,$ For Electric Upgrade	\$119	\$149
		Handle Kit		
	EDGEPULL-84	2-½"W x 1/8"H x 3/4"D, Polished Stainless Steel	\$199	\$279





MODEL **DESCRIPTION / UPGRADE OPTIONS** PRICE USD PRICE CAD Accessories **Surface-Mount Kits** P2SMKIT30D4P 30" H x 4" D \$149 \$199 P2SMKIT30D6P 30"H x 6"D \$279 \$379 P2SMKIT36D4P 36"H x 4"D \$349 \$449 P2SMKIT36D6P 36"H x 6"D \$429 \$579 P2SMKIT40D4P 40"H x 4"D \$349 \$449 P2SMKIT40D6P 40"H x 6"D \$429 \$579 P2SMKIT48D4P 48" H x 4" D \$429 \$579 P2SMKIT48D6P 48"H x 6"D \$499 \$649 P2SMKIT72D4P 72"H x 4"D \$699 \$929 72"H x 6"D P2SMKIT72D6P \$699 \$929 Semi-Recessed Kits P2SMKIT30D6SRP 30"H × 6"D \$279 \$379 P2SMKIT36D6SRP 36"H × 6"D \$429 \$579 P2SMKIT40D6SRP 40"H × 6"D \$429 \$579 P2SMKIT48D6SRP 48"H × 6"D \$499 \$649 P2SMKIT72D6SRP 72" H × 6" D \$699 \$929 Ρ2

\$\$4	\$\$4

	Ganging Kits		
P2RMGKIT	For 30", 36" and 40" H Cabinets	\$87	\$129
P2RMGKITFL	For 72" H Cabinets	\$149	\$199
P2SMEXTENDKIT	Extension Kit for > 72" W	\$149	\$199



robern.com/m-series-reserve

	PE	RICE U	USD	PRIC	E CAD
		\$.	329		\$429
		\$.	379		\$499
		\$4	449		\$599
		\$4	499		\$649
		\$4	449		\$599
		\$4	499		\$649
		\$5	529		\$699
		\$5	599		\$799
		\$8	879	\$	1,179
		\$8	899	\$	1,199
		\$.	379		\$499
		\$4	499		\$649
		\$4	499		\$649
		\$!	599		\$799
		\$8	899	\$	1,199



M SERIES MEDICINE CABINETS



ADD SOPHISTICATED STYLE AND LUXURIOUS FUNCTIONALITY TO YOUR SPACE WITH THE MOST VERSATILE CABINET ON THE MARKET. MODULAR DESIGN AND INNOVATIVE FEATURES TRANSFORM THE MINIMALIST M SERIES CABINET INTO A PERSONALIZED STORAGE SOLUTION THAT SUPPORTS YOUR STYLING NEEDS AND ENHANCES THE EVERYDAY EXPERIENCE.



Scan here to see the full M Series collection

DIMENSIONS & WEIGHT

Dimensions:

- 11-1/4" x 30" (286 mm x 762 mm)
- 11-1/4" x 39-3/8" (286 mm x 1000 mm)
- 15-1/4" x 30" (387 mm x 762 mm)
- 15-1/4" x 39-3/8" (387 mm x 1000 mm)
- 15-1/4" x 70" (387 mm x 1778 mm)
- 19-1/4" x 30" (489 mm x 762 mm)
- 19-1/4" x 39-3/8" (489 mm x 1000 mm)
- 19-1/4" x 70" (489 mm x 1778 mm)
- 23-1/4" x 30" (591 mm x 762 mm)
- 23-1/4" x 39-3/8" (591 mm x 1000 mm)

Depth: 4" (102 mm), 6" (152 mm)

Net Weight: 26 - 165 lbs

CONFIGURABLE OPTIONS

- Edge Type:
 Polished Edge or Bevel Edge
- Hinge Side:
 Reversible, Left or Right
- Upgrade Options: No Upgrade, Electric Upgrade (Interior Lighting, Electrical Outlets, USB Charging Ports), Electric+ Upgrade (Interior Lighting, Electrical Outlets, USB Charging Ports, Night Light, Defogger)
- Glass Color (for 70" H only): Matte White, White, Satin White, Satin Bronze, Matte Gray, Tinted Gray Mirror, Matte Black

FEATURES & BENEFITS

- Available in 3/4" bevel or polished edge mirror door
- Sensor controlled interior LED light (E2, E4)
- Programmable night light (E4). Program the external LED to automatically provide nighttime illumination in 12-hour increments
- Built-in mirror defogger prevents steaming. Turn on with a push of a button and built with a 45-minute timer (E4)
- Electric option includes two USB charging ports and one 15A, 120VAC outlets (2 plugs) for single door
- Includes magnetic tool holder (except 12" W electric options), razor/ phone holder and 3 tier tray
- Constructed to operate in high humidity or damp spaces. ETL/UL Certified for damp locations to UL 962, CSA Standard C22.2 No. 68





robern.com/m-series

M SERIES MEDICINE CABINETS

CONSTRUCTION

- Durable rust-free anodized aluminum and glass construction resists intense moisture, ensuring long-lasting beauty
- Satin anodized aluminum body
- Quiet close Safeseal™ Gasket with sealed corners on cabinet body
- 3 mirror design rear of cabinet and both sides of door
- Concealed finger pull-door edge
- Door opening angle 170 degrees (110 with provided stop):
 Blum self-closing hinges
- Adjustable shelving at 2" (51 mm) increments: 3 shelves for 30" H, 4 shelves for 40" H
- 1/4" (6 mm) thick adjustable clear glass shelves
- Magnetic area provided in the rail of the cabinet

INSTALLATION

- Recessed, semi-recessed or surface-mount installation (6" cabinets can be semi-recessed by 4")
- Cabinets include hardware for recessed installation. Surface-mount and semi-recess installations require the purchase of a kit which includes the side kit as well as mounting hardware.
- Recessed cabinets project 7/8" from wall and must be recessed no less than 3-3/4"
- When ganging two or more 70" H full length cabinets, the use of a MHANDLEKIT or MPUSHKIT on one cabinet is required.
- MGKIT includes hardware to gang both sides of a cabinet. As a result, three cabinets can be ganged together from one MGKIT.
- All cabinets require the customer to select the hinge side for their cabinet: Left or Right = hinge side when facing cabinet.



M SERIES MEDICINE CABINETS WORKSHEET

Example Model:		M	С	1230	D4	FB	L	E2
		M	C	_	¬	¬		
Product Line	M = M Series							
Category	C = Cabinet							
Dimensions	1230 = 12" W × 30 1240 = 12" W × 40 1630 = 16" W × 30 1640 = 16" W × 40 1670 = 16" W × 70 2030 = 20" W × 3 2040 = 20" W × 4 2070 = 20" W × 7 2430 = 24" W × 3 2440 = 24" W × 4	O"H O"H O"H O"H GO"H 4O"H O"H						
Depth	D4 = 4" D6 = 6"							
Mirror Styles	FP = Polished Edg FB = Bevel Edge	ge						
Hinge Side	L = Left R = Right							
Upgrade Options	E2 = Electric Upg Charging Port) — E4 = Electric+ Up USB Charging Po if you do not wan	leave bl grade (l rt, Night	ank if you nterior Lig Light, De	do not ghting,	want th	is upgra Il Outlets	de	



CABINETS



M SERIES MEDICINE CABINETS

robern.com/m-series



UPGRADE OPTIONS

Electric Upgrade: Interior Lighting, Electrical Outlets, USB Charging Port, Magnetic Storage

Electric+ Upgrade: Interior Lighting, Electrical Outlets, USB Charging Port, Magnetic Storage, Night Light, Defogger





M SERIES MEDICINE CABINETS

MODEL

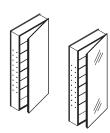
MC1630D6FPRE4

MC1630D6FBLE4

MC1630D6FBRE4

robern.com/m-series

PRICE USD PRICE CAD



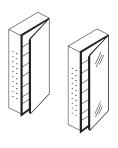
	16"W × 30"H × 4"D (15-¼"W × 30"H)		
MC1630D4FPL	Polished Edge, Left Hinge	\$1,399	\$1,849
MC1630D4FPR	Polished Edge, Right Hinge	\$1,399	\$1,849
MC1630D4FBL	Bevel Edge, Left Hinge	\$1,399	\$1,849
MC1630D4FBR	Bevel Edge, Right Hinge	\$1,399	\$1,849
MC1630D4FPLE2	Polished Edge, Left Hinge, Electric	\$2,149	\$2,849
MC1630D4FPRE2	Polished Edge, Right Hinge, Electric	\$2,149	\$2,849
MC1630D4FBLE2	Bevel Edge, Left Hinge, Electric	\$2,149	\$2,849
MC1630D4FBRE2	Bevel Edge, Right Hinge, Electric	\$2,149	\$2,849
MC1630D4FPLE4	Polished Edge, Left Hinge, Electric+	\$2,629	\$3,499
MC1630D4FPRE4	Polished Edge, Right Hinge, Electric+	\$2,629	\$3,499
MC1630D4FBLE4	Bevel Edge, Left Hinge, Electric+	\$2,629	\$3,499
MC1630D4FBRE4	Bevel Edge, Right Hinge, Electric+	\$2,629	\$3,499
	16"W × 30"H × 6"D (15-1/4"W × 30"H)		
MC1630D6FPL	Polished Edge, Left Hinge	\$1,799	\$2,399
MC1630D6FPR	Polished Edge, Right Hinge	\$1,799	\$2,399
MC1630D6FBL	Bevel Edge, Left Hinge	\$1,799	\$2,399
MC1630D6FBR	Bevel Edge, Right Hinge	\$1,799	\$2,399
MC1630D6FPLE2	Polished Edge, Left Hinge, Electric	\$2,549	\$3,399
MC1630D6FPRE2	Polished Edge, Right Hinge, Electric	\$2,549	\$3,399
MC1630D6FBLE2	Bevel Edge, Left Hinge, Electric	\$2,549	\$3,399
MC1630D6FBRE2	Bevel Edge, Right Hinge, Electric	\$2,549	\$3,399
MC1630D6FPLE4	Polished Edge, Left Hinge, Electric+	\$3,099	\$4,129

Polished Edge, Right Hinge, Electric+

Bevel Edge, Left Hinge, Electric+

Bevel Edge, Right Hinge, Electric+

DESCRIPTION / UPGRADE OPTIONS



UPGRADE OPTIONS

Electric Upgrade: Interior Lighting, Electrical Outlets, USB Charging Port, Magnetic Storage

Electric+ Upgrade: Interior Lighting, Electrical Outlets, USB Charging Port, Magnetic Storage, Night Light, Defogger

continued on next page »

\$3,099

\$3,099

\$3,099

\$4,129

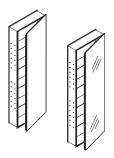
\$4,129

\$4,129

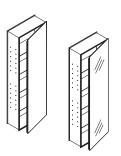


M SERIES MEDICINE CABINETS

robern.com/m-series



MODEL	DESCRIPTION / UPGRADE OPTIONS	PRICE USD	PRICE CAD
	16″W × 40″H × 4″D (15-1⁄4″W × 39-3⁄8″H)		
MC1640D4FPL	Polished Edge, Left Hinge	\$1,899	\$2,529
MC1640D4FPR	Polished Edge, Right Hinge	\$1,899	\$2,529
MC1640D4FBL	Bevel Edge, Left Hinge	\$1,899	\$2,529
MC1640D4FBR	Bevel Edge, Right Hinge	\$1,899	\$2,529
MC1640D4FPLE2	Polished Edge, Left Hinge, Electric	\$2,629	\$3,499
MC1640D4FPRE2	Polished Edge, Right Hinge, Electric	\$2,629	\$3,499
MC1640D4FBLE2	Bevel Edge, Left Hinge, Electric	\$2,629	\$3,499
MC1640D4FBRE2	Bevel Edge, Right Hinge, Electric	\$2,629	\$3,499
MC1640D4FPLE4	Polished Edge, Left Hinge, Electric+	\$3,149	\$4,179
MC1640D4FPRE4	Polished Edge, Right Hinge, Electric+	\$3,149	\$4,179
MC1640D4FBLE4	Bevel Edge, Left Hinge, Electric+	\$3,149	\$4,179
MC1640D4FBRE4	Bevel Edge, Right Hinge, Electric+	\$3,149	\$4,179
	16"W × 40"H × 6"D (15-1/4" W × 39-3/8" H)		
MC1640D6FPL	Polished Edge, Left Hinge	\$2,379	\$3,149
MC1640D6FPR	Polished Edge, Right Hinge	\$2,379	\$3,149
MC1640D6FBL	Bevel Edge, Left Hinge	\$2,379	\$3,149
MC1640D6FBR	Bevel Edge, Right Hinge	\$2,379	\$3,149
MC1640D6FPLE2	Polished Edge, Left Hinge, Electric	\$3,099	\$4,129
MC1640D6FPRE2	Polished Edge, Right Hinge, Electric	\$3,099	\$4,129
MC1640D6FBLE2	Bevel Edge, Left Hinge, Electric	\$3,099	\$4,129
MC1640D6FBRE2	Bevel Edge, Right Hinge, Electric	\$3,099	\$4,129
MC1640D6FPLE4	Polished Edge, Left Hinge, Electric+	\$3,549	\$4,729
MC1640D6FPRE4	Polished Edge, Right Hinge, Electric+	\$3,549	\$4,729
MC1640D6FBLE4	Bevel Edge, Left Hinge, Electric+	\$3,549	\$4,729
MC1640D6FBRE4	Bevel Edge, Right Hinge, Electric+	\$3,549	\$4,729



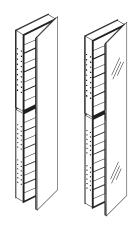
UPGRADE OPTIONS

Electric Upgrade: Interior Lighting, Electrical Outlets, USB Charging Port, Magnetic Storage Electric+ Upgrade: Interior Lighting, Electrical Outlets, USB Charging Port, Magnetic Storage, Night Light, Defogger





robern.com/m-series



MODEL	DESCRIPTION / UPGRADE OPTIONS	PRICE USD	PRICE CAD
	16"W × 70"H × 4"D (15-1/4" W × 70" H)		
MC1670D4FPL	Mirror, Polished Edge, Left Hinge	\$3,829	\$5,099
MC1670D4FPR	Mirror, Polished Edge, Right Hinge	\$3,829	\$5,099
MC1670D4FBL	Mirror, Bevel Edge, Left Hinge	\$3,829	\$5,099
MC1670D4FBR	Mirror, Bevel Edge, Right Hinge	\$3,829	\$5,099
MC1670D4FPLE2	Mirror, Polished Edge, Left Hinge, Electric	\$4,529	\$6,029
MC1670D4FPRE2	Mirror, Polished Edge, Right Hinge, Electric	\$4,529	\$6,029
MC1670D4FBLE2	Mirror, Bevel Edge, Left Hinge, Electric	\$4,529	\$6,029
MC1670D4FBRE2	Mirror, Bevel Edge, Right Hinge, Electric	\$4,529	\$6,029

UPGRADE OPTIONS

Electric Upgrade: Interior Lighting, Electrical Outlets, USB Charging Port, Magnetic Storage

Electric+ Upgrade: Interior Lighting, Electrical Outlets, USB Charging Port, Magnetic Storage, Night Light, Defogger

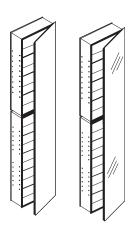
continued on next page »

CABINETS



M SERIES MEDICINE CABINETS

robern.com/m-series



MODEL	DESCRIPTION / UPGRADE OPTIONS	PRICE USD	PRICE CAD
	16"W×70"H×6"D (15-1/4"W×70"H)		
MC1670D6FPL	Mirror, Polished Edge, Left Hinge	\$4,199	\$5,579
MC1670D6FPR	Mirror, Polished Edge, Right Hinge	\$4,199	\$5,579
MC1670D6FBL	Mirror, Bevel Edge, Left Hinge	\$4,199	\$5,579
MC1670D6FBR	Mirror, Bevel Edge, Right Hinge	\$4,199	\$5,579
MC1670D6FPLE2	Mirror, Polished Edge, Left Hinge, Electric	\$4,949	\$6,579
MC1670D6FPRE2	Mirror, Polished Edge, Right Hinge, Electric	\$4,949	\$6,579
MC1670D6FBLE2	Mirror, Bevel Edge, Left Hinge, Electric	\$4,949	\$6,579
MC1670D6FBRE2	Mirror, Bevel Edge, Right Hinge, Electric	\$4,949	\$6,579

UPGRADE OPTIONS

Electric Upgrade: Interior Lighting, Electrical Outlets, USB Charging Port, Magnetic Storage

Electric+ Upgrade: Interior Lighting, Electrical Outlets, USB Charging Port, Magnetic Storage, Night Light, Defogger

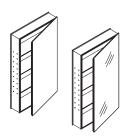
continued on next page »



robern.

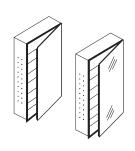
M SERIES MEDICINE CABINETS

robern.com/m-series



MODEL	DESCRIPTION / UPGRADE OPTIONS		PRICE CAD
	20"W × 30"H × 4"D (19-1/4"W × 30"H)		
MC2030D4FPL	Polished Edge, Left Hinge	\$1,699	\$2,249
MC2030D4FPR	Polished Edge, Right Hinge	\$1,699	\$2,249
MC2030D4FBL	Bevel Edge, Left Hinge	\$1,699	\$2,249
MC2030D4FBR	Bevel Edge, Right Hinge	\$1,699	\$2,249
MC2030D4FPLE2	Polished Edge, Left Hinge, Electric	\$2,379	\$3,149
MC2030D4FPRE2	Polished Edge, Right Hinge, Electric	\$2,379	\$3,149
MC2030D4FBLE2	Bevel Edge, Left Hinge, Electric	\$2,379	\$3,149
MC2030D4FBRE2	Bevel Edge, Right Hinge, Electric	\$2,379	\$3,149
MC2030D4FPLE4	Polished Edge, Left Hinge, Electric+	\$2,829	\$3,749
MC2030D4FPRE4	Polished Edge, Right Hinge, Electric+	\$2,829	\$3,749
MC2030D4FBLE4	Bevel Edge, Left Hinge, Electric+	\$2,829	\$3,749
MC2030D4FBRE4	Bevel Edge, Right Hinge, Electric+	\$2,829	\$3,749
	20"W × 30"H × 6"D (19-1/4"W × 30"H)		
MC2030D6FPL	Polished Edge, Left Hinge	\$2,149	\$2,849
MC2030D6FPR	Polished Edge, Right Hinge	\$2,149	\$2,849
MC2030D6FBL	Bevel Edge, Left Hinge	\$2,149	\$2,849
MC2030D6FBR	Bevel Edge, Right Hinge	\$2,149	\$2,849
MC2030D6FPLE2	Polished Edge, Left Hinge, Electric	\$2,779	\$3,699
MC2030D6FPRE2	Polished Edge, Right Hinge, Electric	\$2,779	\$3,699
MC2030D6FBLE2	Bevel Edge, Left Hinge, Electric	\$2,779	\$3,699
MC2030D6FBRE2	Bevel Edge, Right Hinge, Electric	\$2,779	\$3,699
MC2030D6FPLE4	Polished Edge, Left Hinge, Electric+	\$3,329	\$4,429
MC2030D6FPRE4	Polished Edge, Right Hinge, Electric+	\$3,329	\$4,429
MC2030D6FBLE4	Bevel Edge, Left Hinge, Electric+	\$3,329	\$4,429

Bevel Edge, Right Hinge, Electric+



UPGRADE OPTIONS

Electric Upgrade: Interior Lighting, Electrical Outlets, USB Charging Port, Magnetic Storage Electric+ Upgrade: Interior Lighting, Electrical Outlets, USB Charging Port, Magnetic Storage, Night Light, Defogger

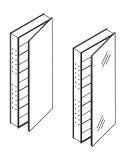
MC2030D6FBRE4

\$3,329

\$4,429

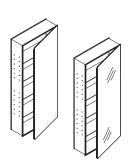


robern.com/m-series



MODEL	ODEL DESCRIPTION / UPGRADE OPTIONS		PRICE CAD
	20"W × 40"H × 4"D (19-1/4" W × 39-3/8" H)		
MC2040D4FPL	Polished Edge, Left Hinge	\$2,149	\$2,849
MC2040D4FPR	Polished Edge, Right Hinge	\$2,149	\$2,849
MC2040D4FBL	Bevel Edge, Left Hinge	\$2,149	\$2,849
MC2040D4FBR	Bevel Edge, Right Hinge	\$2,149	\$2,849
MC2040D4FPLE2	Polished Edge, Left Hinge, Electric	\$2,779	\$3,699
MC2040D4FPRE2	Polished Edge, Right Hinge, Electric	\$2,779	\$3,699
MC2040D4FBLE2	Bevel Edge, Left Hinge, Electric	\$2,779	\$3,699
MC2040D4FBRE2	Bevel Edge, Right Hinge, Electric	\$2,779	\$3,699
MC2040D4FPLE4	Polished Edge, Left Hinge, Electric+	\$3,329	\$4,429
MC2040D4FPRE4	Polished Edge, Right Hinge, Electric+	\$3,329	\$4,429
MC2040D4FBLE4	Bevel Edge, Left Hinge, Electric+	\$3,329	\$4,429
MC2040D4FBRE4	Bevel Edge, Right Hinge, Electric+	\$3,329	\$4,429
	20"W × 40"H × 6"D (19-1/4" W × 39-3/8" H)		
MC2040D6FPL	Polished Edge, Left Hinge	\$2,549	\$3,399
MC2040D6FPR	Polished Edge, Right Hinge	\$2,549	\$3,399
MC2040D6FBL	Bevel Edge, Left Hinge	\$2,549	\$3,399
MC2040D6FBR	Bevel Edge, Right Hinge	\$2,549	\$3,399
MC2040D6FPLE2	Polished Edge, Left Hinge, Electric	\$3,249	\$4,329
MC2040D6FPRE2	Polished Edge, Right Hinge, Electric	\$3,249	\$4,329
MC2040D6FBLE2	Bevel Edge, Left Hinge, Electric	\$3,249	\$4,329
MC2040D6FBRE2	Bevel Edge, Right Hinge, Electric	\$3,249	\$4,329
MC2040D6FPLE4	Polished Edge, Left Hinge, Electric+	\$3,699	\$4,929
MC2040D6FPRE4	Polished Edge, Right Hinge, Electric+	\$3,699	\$4,929
MC2040D6FBLE4	Bevel Edge, Left Hinge, Electric+	\$3,699	\$4,929

Bevel Edge, Right Hinge, Electric+



UPGRADE OPTIONS

Electric Upgrade: Interior Lighting, Electrical Outlets, USB Charging Port, Magnetic Storage
Electric+ Upgrade: Interior Lighting, Electrical Outlets, USB Charging Port, Magnetic Storage, Night Light, Defogger

MC2040D6FBRE4

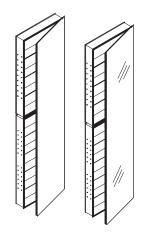
continued on next page »

\$3,699

\$4,929



robern.com/m-series



MODEL	DESCRIPTION / UPGRADE OPTIONS	PRICE USD	PRICE CAD
	20"W × 70"H × 4"D (19-1/4"W × 70"H)		
MC2070D4FPL	Mirror, Polished Edge, Left Hinge	\$4,199	\$5,579
MC2070D4FPR	Mirror, Polished Edge, Right Hinge	\$4,199	\$5,579
MC2070D4FBL	Mirror, Bevel Edge, Left Hinge	\$4,199	\$5,579
MC2070D4FBR	Mirror, Bevel Edge, Right Hinge	\$4,199	\$5,579
MC2070D4FPLE2	Mirror, Polished Edge, Left Hinge, Electric	\$4,949	\$6,579
MC2070D4FPRE2	Mirror, Polished Edge, Right Hinge, Electric	\$4,949	\$6,579
MC2070D4FBLE2	Mirror, Bevel Edge, Left Hinge, Electric	\$4,949	\$6,579
MC2070D4FBRE2	Mirror, Bevel Edge, Right Hinge, Electric	\$4,949	\$6,579

UPGRADE OPTIONS

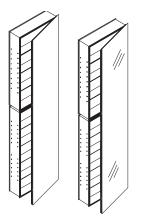
Electric Upgrade: Interior Lighting, Electrical Outlets, USB Charging Port, Magnetic Storage

Electric+ Upgrade: Interior Lighting, Electrical Outlets, USB Charging Port, Magnetic Storage, Night Light, Defogger





robern.com/m-series



MODEL	DESCRIPTION / UPGRADE OPTIONS	PRICE USD	PRICE CAD
	20"W×70"H×6"D (19-1/4"W×70"H)		
MC2070D6FPL	Mirror, Polished Edge, Left Hinge	\$4,629	\$6,149
MC2070D6FPR	Mirror, Polished Edge, Right Hinge	\$4,629	\$6,149
MC2070D6FBL	Mirror, Bevel Edge, Left Hinge	\$4,629	\$6,149
MC2070D6FBR	Mirror, Bevel Edge, Right Hinge	\$4,629	\$6,149
MC2070D6FPLE2	Mirror, Polished Edge, Left Hinge, Electric	\$5,349	\$7,099
MC2070D6FPRE2	Mirror, Polished Edge, Right Hinge, Electric	\$5,349	\$7,099
MC2070D6FBLE2	Mirror, Bevel Edge, Left Hinge, Electric	\$5,349	\$7,099
MC2070D6FBRE2	Mirror, Bevel Edge, Right Hinge, Electric	\$5,349	\$7,099

UPGRADE OPTIONS

Electric Upgrade: Interior Lighting, Electrical Outlets, USB Charging Port, Magnetic Storage

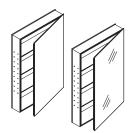
Electric+ Upgrade: Interior Lighting, Electrical Outlets, USB Charging Port, Magnetic Storage, Night Light, Defogger

continued on next page »



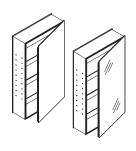


robern.com/m-series



MODEL	DESCRIPTION / UPGRADE OPTIONS	PRICE USD	PRICE CAD
	24"W × 30"H × 4"D (23-1/4" W × 30"H)		
MC2430D4FPL	Polished Edge, Left Hinge	\$1,749	\$2,329
MC2430D4FPR	Polished Edge, Right Hinge	\$1,749	\$2,329
MC2430D4FBL	Bevel Edge, Left Hinge	\$1,749	\$2,329
MC2430D4FBR	Bevel Edge, Right Hinge	\$1,749	\$2,329
MC2430D4FPLE2	Polished Edge, Left Hinge, Electric	\$2,429	\$3,229
MC2430D4FPRE2	Polished Edge, Right Hinge, Electric	\$2,429	\$3,229
MC2430D4FBLE2	Bevel Edge, Left Hinge, Electric	\$2,429	\$3,229
MC2430D4FBRE2	Bevel Edge, Right Hinge, Electric	\$2,429	\$3,229
MC2430D4FPLE4	Polished Edge, Left Hinge, Electric+	\$2,979	\$3,949
MC2430D4FPRE4	Polished Edge, Right Hinge, Electric+	\$2,979	\$3,949
MC2430D4FBLE4	Bevel Edge, Left Hinge, Electric+	\$2,979	\$3,949
MC2430D4FBRE4	Bevel Edge, Right Hinge, Electric+	\$2,979	\$3,949
	24"W × 30"H × 6"D (23-¼"W × 30"H)		
MC2430D6FPL	Polished Edge, Left Hinge	\$2,199	\$2,929
MC2430D6FPR	Polished Edge, Right Hinge	\$2,199	\$2,929
MC2430D6FBL	Bevel Edge, Left Hinge	\$2,199	\$2,929
MC2430D6FBR	Bevel Edge, Right Hinge	\$2,199	\$2,929
MC2430D6FPLE2	Polished Edge, Left Hinge, Electric	\$2,829	\$3,749
MC2430D6FPRE2	Polished Edge, Right Hinge, Electric	\$2,829	\$3,749
MC2430D6FBLE2	Bevel Edge, Left Hinge, Electric	\$2,829	\$3,749
MC2430D6FBRE2	Bevel Edge, Right Hinge, Electric	\$2,829	\$3,749
MC2430D6FPLE4	Polished Edge, Left Hinge, Electric+	\$3,429	\$4,549
MC2430D6FPRE4	Polished Edge, Right Hinge, Electric+	\$3,429	\$4,549
MC2430D6FBLE4	Bevel Edge, Left Hinge, Electric+	\$3,429	\$4,549

Bevel Edge, Right Hinge, Electric+



UPGRADE OPTIONS

Electric Upgrade: Interior Lighting, Electrical Outlets, USB Charging Port, Magnetic Storage
Electric+ Upgrade: Interior Lighting, Electrical Outlets, USB Charging Port, Magnetic Storage, Night Light, Defogger

MC2430D6FBRE4

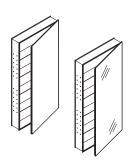
continued on next page »

\$3,429

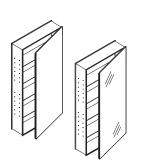
\$4,549



robern.com/m-series



MODEL	DESCRIPTION / UPGRADE OPTIONS	PRICE USD	PRICE CAD
	24"W × 40"H × 4"D (23-1/4"W × 39-3/8"H)		
MC2440D4FPL	Polished Edge, Left Hinge	\$2,199	\$2,929
MC2440D4FPR	Polished Edge, Right Hinge	\$2,199	\$2,929
MC2440D4FBL	Bevel Edge, Left Hinge	\$2,199	\$2,929
MC2440D4FBR	Bevel Edge, Right Hinge	\$2,199	\$2,929
MC2440D4FPLE2	Polished Edge, Left Hinge, Electric	\$2,829	\$3,749
MC2440D4FPRE2	Polished Edge, Right Hinge, Electric	\$2,829	\$3,749
MC2440D4FBLE2	Bevel Edge, Left Hinge, Electric	\$2,829	\$3,749
MC2440D4FBRE2	Bevel Edge, Right Hinge, Electric	\$2,829	\$3,749
MC2440D4FPLE4	Polished Edge, Left Hinge, Electric+	\$3,429	\$4,549
MC2440D4FPRE4	Polished Edge, Right Hinge, Electric+	\$3,429	\$4,549
MC2440D4FBLE4	Bevel Edge, Left Hinge, Electric+	\$3,429	\$4,549
MC2440D4FBRE4	Bevel Edge, Right Hinge, Electric+	\$3,429	\$4,549
	24"W × 40"H × 6"D (23-1/4"W × 39-3/8"H)		
MC2440D6FPL	Polished Edge, Left Hinge	\$2,629	\$3,499
MC2440D6FPR	Polished Edge, Right Hinge	\$2,629	\$3,499
MC2440D6FBL	Bevel Edge, Left Hinge	\$2,629	\$3,499
MC2440D6FBR	Bevel Edge, Right Hinge	\$2,629	\$3,499
MC2440D6FPLE2	Polished Edge, Left Hinge, Electric	\$3,329	\$4,429
MC2440D6FPRE2	Polished Edge, Right Hinge, Electric	\$3,329	\$4,429
MC2440D6FBLE2	Bevel Edge, Left Hinge, Electric	\$3,329	\$4,429
MC2440D6FBRE2	Bevel Edge, Right Hinge, Electric	\$3,329	\$4,429
MC2440D6FPLE4	Polished Edge, Left Hinge, Electric+	\$3,829	\$5,099
MC2440D6FPRE4	Polished Edge, Right Hinge, Electric+	\$3,829	\$5,099
MC2440D6FBLE4	Bevel Edge, Left Hinge, Electric+	\$3,829	\$5,099
MC2440D6FBRE4	Bevel Edge, Right Hinge, Electric+	\$3,829	\$5,099



UPGRADE OPTIONS

Electric Upgrade: Interior Lighting, Electrical Outlets, USB Charging Port, Magnetic Storage
Electric+ Upgrade: Interior Lighting, Electrical Outlets, USB Charging Port, Magnetic Storage, Night Light, Defogger





robern.com/m-series

	MODEL	DESCRIPTION / UPGRADE OPTIONS	PRICE USD	PRICE CAD
		Accessories		
		Glass Bins for all Cabinets		
	GLASSBIN5.25	3-1/4" W × 5-1/4" H × 2-1/8" D	\$54	\$69
	GLASSBIN6.38	$4\text{-}\%\text{"W}\times6\text{-}\%\text{"H}\times2\text{-}\%\text{"D},$ For 6"D Cabinets	\$54	\$69
	GLASSBIN8.5	3-¼"W × 8-½"H × 2-⅓"D	\$54	\$69
~		Accessory Trays		
	MA-TRAY2.5	$2-\frac{1}{2}$ " W × 3" H × 1- $\frac{1}{2}$ " D, Razor/Phone Holder	\$32	\$39
	MA-TRAY3	3" W × 4-11/16" H × 1-½" D	\$32	\$39
	MA-TRAY5	5" W × 4-11/16" H × 1-½" D	\$32	\$39
		Pull-Out Magnification Mirror		
	POMM	8"W × 5-1/6"H × 2-1/2"D, 3×	\$379	\$499
		Compact Adjustable Magnification Mirror		
	CAMM	3-½" Diameter × ¾" D	\$56	\$69
		Push-to-Open Kit		
85	MPUSHKIT	³⁄4″W × ⁵⁄8″H × 3-³⁄8″D	\$149	\$199
		Handle Kit		
	MHANDLEKIT	³ /4" W × 2- ⁹ /16" H × 2" D, Chrome	\$279	\$379



robern.com/m-series

	MODEL	DESCRIPTION / UPGRADE OPTIONS	PRICE USD	PRICE CAD
		Accessories		
		Surface-Mount Kits for 30"H Cabinets		
	MSMK30D4P	4" D	\$149	\$199
\cap	MSMK30D6P	6" D	\$279	\$379
		Surface-Mount Kits for 40"H Cabinets		
	MSMK40D4P	4" D	\$349	\$449
	MSMK40D6P	6" D	\$479	\$629
		Surface-Mount Kits for 70" H Cabinets		
	MSMK70D4P	4" D, Mirror, Polished Edge	\$629	\$829
		Semi-Recessed Kits for 30"H Cabinets		
_ 1	MSMK30D6SRP	6" D	\$149	\$199
		Semi-Recessed Kits for 40"H Cabinets		
	MSMK40D6SRP	6"D	\$349	\$449
		Semi-Recessed Kits for 70"H Cabinets		
	MSMK70D6SRP	6" D, Mirror, Polished Edge	\$629	\$829
		Ganging Kits		
	MGKIT	For 30" and 40" H Cabinets	\$87	\$129
	MGKIT70	For 70" H Cabinets	\$149	\$199





PL PORTRAY UPDATES THE ORIGINAL PL SERIES CABINET WITH FEATURES AND FUNCTIONALITY THAT MEET MODERN-DAY NEEDS. FROM SLOW-CLOSE DOORS TO USB CHARGING PORTS, EVERY FEATURE OF PL PORTRAY WAS THOUGHTFULLY ENGINEERED TO ELEVATE YOUR DAILY ROUTINE.



Scan here to see the full PL Portray collection

DIMENSIONS AND WEIGHT

Dimensions:

- 11-1/4" x 30" (286 mm x 762 mm)
- 11-1/4" x 36" (286 mm x 914 mm)
- 11-1/4" x 39-3/8" (286 mm x 1000 mm)
- 15-1/4" x 26" (387 mm x 660 mm)
- 15-1/4" x 30" (387 mm x 762 mm)
- 15-1/4" x 36" (387 mm x 914 mm)
- 15-1/4" x 39-3/8" (387 mm x 1000 mm)
- 19-1/4" x 30" (489 mm x 762 mm)
- 19-1/4" x 36" (489 mm x 914 mm)
- 19-1/4" x 39-3/8" (489 mm x 1000 mm)
- 23-1/4" x 30" (591 mm x 762 mm)
- 23-1/4" x 36" (591 mm x 914 mm)
- 23-1/4" x 39-3/8" (591 mm x 1000 mm)
- 15-1/4" x 72" (387 mm x 1829 mm)
- 19-1/4" x 72" (489 mm x 1829 mm)
- 23-1/4" x 72" (591 mm x 1829 mm)

Depth: 4" (102 mm) - medicine cabinets

CONFIGURABLE OPTIONS

- Edge Type: Polished Edge or Bevel Edge
- Upgrade Options:
 - Slow-Close Hinges
 - Magnification Mirror Upgrade: Slow-Close Hinges, Sliding Magnification Mirror
 - Storage Upgrade: Slow-Close Hinges, Sliding Magnification Mirror, Quick Caddy
 - Electric Upgrade: Slow-Close Hinges, Magnetic Strip, Interior Lighting, USB Charging Ports, Electrical Outlets, Phone Holder
 - Storage + Electric Upgrade: Slow-Close Hinges, Sliding Magnification Mirror, Quick Caddy, Magnetic Strip, Interior Lighting, USB Charging Ports, Electrical Outlets, Phone Holder

FEATURES & BENEFITS

- Choose from upgrade options that range from simple and affordable to feature-rich solutions
- Cantilever Shelves feature hidden adjustment holes for a clean and custom-built appearance
- Slow-close hinges prevent slamming, reduce wear and tear on your cabinet, and ensure a soft closure every time
- Accessories designed in a complementary color to match interior and coordinates together for optimal storage and functionality solutions
- Power when and where you need it most with PORTRAY Electric
 Upgrade, featuring two USB charging ports (total output 4.2 A, 5V) and
 one 15A, 120VAC tamper resistant outlet (2 plugs), to provide power for
 items such as electric razors and curling irons. Location of USB charging
 ports and outlet is customer configurable (left or right side of accessory)
- Interior cabinet light turns on when the door is open and off when it is closed, making it easy to find items even when your room is dark. The sensor controlled, low wattage interior LED light is available with the PORTRAY Electric Upgrade and features a soft white (3000K) for a





robern.com/pl-portray

PL PORTRAY® MEDICINE CABINETS

relaxing tone

- Phone holder is available on the front of the PORTRAY Electric Upgrade by providing a shelf to house the phone while plugged into the USB charging port
- Magnetic Storage area on the PORTRAY Electric Upgrade allows for convenient access to small metal implements and to simplify your daily routine with quick access. Location of magnetic storage is customer configurable (left or right side of accessory)
- PORTRAY Sliding Magnification Mirror with 5x magnification to help with those up-close details that is integrated in the door creating a seamless design that allows for ergonomic vertical adjusting. This 6-7/8" diameter round magnification mirror pivots to bring the mirror to your face for ease of use and provides additional ergonomics to allow for mirror movement without smudging the mirror (two hands needed to adjust)
- PORTRAY Quick Caddy features five (5) divided sections ideal for holding smaller items such as cotton swabs, makeup and makeup brushes - creating a functional accessory that eliminates clutter inside the medicine cabinet and on countertops. This accessory holder pivots to swing outside of the cabinet for access when the medicine cabinet is closed. The bin of three (3) dividers is removable allowing you to access items anywhere and for ease of cleaning
- Customize around your own needs with a modular design that is intentionally flexible by nature. Install as a single unit, pair cabinets or mirrors together for a multi-product installation or pair with modular lighting for a task lighting and storage solution
- Cabinets can be ganged with AiO Cabinet, Vesper Lighting, InLine Lighting, M Series Cabinet, PL Series Cabinet and Vitality Cabinet
- Incorporate the benefits of a Full Length mirror into your space with the
 72" H cabinet featuring the convenience of hidden storage
- Ideal for ADA applications
- Constructed to operate in high humidity or damp spaces. PORTRAY Electric Upgrade is ETL Certified for damp locations to UL 1598, CSA Standard C22.2, No.
- Construction
- Durable rust-free anodized aluminum and glass construction resists intense moisture, ensuring long-lasting beauty
- Satin anodized aluminum body with a subtle gray interior
- Concealed finger pull surrounds the door edge for ease of opening
- Bevel edge refers to a mirror with edges cut and polished to a 3/4" angle to produce a sculpted, framed look, while polished edge ensures a clean design with no sharp edges (3 mm - polished, 4 mm - bevel)
- Three-mirror design provides a mirror on the inside rear of the cabinet and both sides of the door - simplifying the daily routine by providing access to personal items with the use of the mirror at the same time
- Door opening angle 110 degrees: Blum 3-way adjustable soft-close concealed hinges with a built in feature to ease the door closed silently, while the self-closing concealed hinges have a spring built in that catch

- the door and pulls it closed to tell you that the door is closed
- Configure the interior of your cabinet to accommodate essential items of varying heights, from electric toothbrushes to your favorite fragrance with 1/4" (6 mm) thick adjustable clear glass shelves that can adjust in 1" (51 mm) increments: 3 shelves for 20"H, 26" H, 30" H, 4 shelves for 36" H, 40" H. Save time with setting up your cabinet by adding 2 clips per shelf
- Salt Spray Testing ASTM
 Standard for 300 hours
 performed to test mirror
 quality against desilvering and
 degradation resulting from
 environmental exposure
- Cass Testing copper test
 (simulate whole life of product)

 accelerated age testing

INSTALLATION

- This installation may require more than one person
- Recessed or surface-mount installation
- Cabinets include hardware for recessed installation. Surfacemount installations require the purchase of a kit which includes the side kit as well as mounting hardware
- Recessed cabinets project 7/8" from wall and must be recessed no less than 3-3/4"
- All cabinets are reversible, allowing the customer to choose orientation for hinges



PL PORTRAY® MEDICINE CABINETS WORKSHEET

Example Model:		P2	С	1230	D4	FP	sc
		P2	C	_	D4		
Product Line	P2 = PL Portray						
Category	C = Cabinet						
Dimensions	1230 = 12" W × 30" H 1236 = 12" W × 36" H 1240 = 12" W × 40" 1626 = 16" W × 26" H 1630 = 16" W × 30" H 1636 = 16" W × 36" H 1640 = 16" W × 40" H 1672 = 16" W × 72" H 2030 = 20" W × 30" H 2040 = 20" W × 30" H 2072 = 20" W × 30" H 2072 = 20" W × 30" H 2073 = 20" W × 30" H 2074 = 20" W × 30" H 2075 = 20" W × 30" H 2076 = 20" W × 30" H 2077 = 20" W × 30" H 2078 = 24" W × 30" H 2079 = 24" W × 30" H 2070 = 24"	H* H* H H H H ''H ''H					
	2436 = 24" W × 36" 2440 = 24" W × 40	′Н					
	2472 = 24" W × 72"	Н					
Depth	D4 = 4"						
Edge Type	FP = Polished Edge	B					
Upgrade Options	SC = Slow-Close Up MM = Magnification Mirror) — slow close FS = Storage Upgra Quick Caddy) — slo TU = Electric Upgra USB Charging Port: automatically includ FT = Storage & Elec automatically includ	Mirror is auton ide (Slid w close ide (Mag s, Electr ed ctric Upg	Upgrade natically ling Mag is autom gnetic St ical Out grade —	e (Sliding included nification atically trip, Intelects) — s	g Magnifica d on Mirror, included erior Lighti slow close	ng, is	

^{* 12&}quot; W is not available with Magnification Mirror Upgrade, Storage Upgrade and/or Electric Upgrade





\$929

\$929

PL PORTRAY® MEDICINE CABINETS

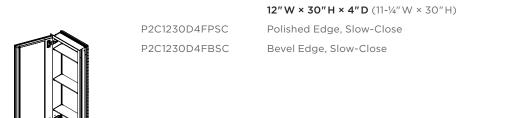
MODEL

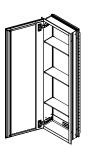
robern.com/pl-portray

PRICE USD PRICE CAD

\$699

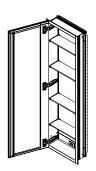
\$699





	12"W × 36"H × 4"D (11-1/4" W × 36"H)		
P2C1236D4FPSC	Polished Edge, Slow-Close	\$779	\$1,029
P2C1236D4FBSC	Bevel Edge, Slow-Close	\$779	\$1,029

DESCRIPTION / UPGRADE OPTIONS



	12"W × 40"H × 4"D (11- $\frac{1}{4}$ "W × 39- $\frac{3}{8}$ "H)		
P2C1240D4FPSC	Polished Edge, Slow-Close	\$879	\$1,179
P2C1240D4FBSC	Bevel Edge, Slow-Close	\$879	\$1,179

UPGRADE OPTIONS

Slow-Close Upgrade: Slow-Close Hinges

Magnification Mirror Upgrade: Slow-Close Hinges, Sliding Magnification Mirror Storage Upgrade: Slow-Close Hinges, Sliding Magnification Mirror, Quick Caddy

Electric Upgrade: Slow-Close Hinges, Magnetic Strip, Interior Lighting, USB Charging Ports, Electrical Outlets, Phone Holder Storage + Electric Upgrade: Slow-Close Hinges, Sliding Magnification Mirror, Quick Caddy, Magnetic Strip, Interior Lighting, USB Charging Ports, Electrical Outlets, Phone Holder



robern.com/pl-portray



MODEL	DESCRIPTION / UPGRADE OPTIONS	PRICE USD	PRICE CAD
	16"W × 26"H × 4"D (15-¼"W × 26"H)		
P2C1626D4FPSC	Polished Edge, Slow-Close	\$699	\$929
P2C1626D4FBSC	Bevel Edge, Slow-Close	\$699	\$929
P2C1626D4FPMM	Polished Edge, Magnification Mirror	\$779	\$1,029
P2C1626D4FBMM	Bevel Edge, Magnification Mirror	\$779	\$1,029
P2C1626D4FPFS	Polished Edge, Storage	\$829	\$1,099
P2C1626D4FBFS	Bevel Edge, Storage	\$829	\$1,099
P2C1626D4FPTU	Polished Edge, Electric	\$1,149	\$1,529
P2C1626D4FBTU	Bevel Edge, Electric	\$1,149	\$1,529
P2C1626D4FPFT	Polished Edge, Storage + Electric	\$1,229	\$1,629
P2C1626D4FBFT	Bevel Edge, Storage + Electric	\$1,229	\$1,629



	16"W × 30"H × 4"D (15-1/4"W × 30"H)		
P2C1630D4FPSC	Polished Edge, Slow-Close	\$779	\$1,029
P2C1630D4FBSC	Bevel Edge, Slow-Close	\$779	\$1,029
P2C1630D4FPMM	Polished Edge, Magnification Mirror	\$829	\$1,099
P2C1630D4FBMM	Bevel Edge, Magnification Mirror	\$829	\$1,099
P2C1630D4FPFS	Polished Edge, Storage	\$879	\$1,179
P2C1630D4FBFS	Bevel Edge, Storage	\$879	\$1,179
P2C1630D4FPTU	Polished Edge, Electric	\$1,229	\$1,629
P2C1630D4FBTU	Bevel Edge, Electric	\$1,229	\$1,629
P2C1630D4FPFT	Polished Edge, Storage + Electric	\$1,299	\$1,729
P2C1630D4FBFT	Bevel Edge, Storage + Electric	\$1,299	\$1,729

UPGRADE OPTIONS

Slow-Close Upgrade: Slow-Close Hinges

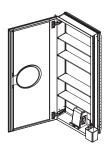
Magnification Mirror Upgrade: Slow-Close Hinges, Sliding Magnification Mirror

Storage Upgrade: Slow-Close Hinges, Sliding Magnification Mirror, Quick Caddy

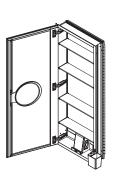
Electric Upgrade: Slow-Close Hinges, Magnetic Strip, Interior Lighting, USB Charging Ports, Electrical Outlets, Phone Holder

Storage + Electric Upgrade: Slow-Close Hinges, Sliding Magnification Mirror, Quick Caddy, Magnetic Strip, Interior Lighting, USB Charging Ports, Electrical Outlets, Phone Holder

robern.com/pl-portray



MODEL	DESCRIPTION / UPGRADE OPTIONS	PRICE USD	PRICE CAD
	16"W × 36"H × 4"D (15-1/4"W × 36"H)		
P2C1636D4FPSC	Polished Edge, Slow-Close	\$879	\$1,179
P2C1636D4FBSC	Bevel Edge, Slow-Close	\$879	\$1,179
P2C1636D4FPMM	Polished Edge, Magnification Mirror	\$929	\$1,229
P2C1636D4FBMM	Bevel Edge, Magnification Mirror	\$929	\$1,229
P2C1636D4FPFS	Polished Edge, Storage	\$999	\$1,329
P2C1636D4FBFS	Bevel Edge, Storage	\$999	\$1,329
P2C1636D4FPTU	Polished Edge, Electric	\$1,329	\$1,779
P2C1636D4FBTU	Bevel Edge, Electric	\$1,329	\$1,779
P2C1636D4FPFT	Polished Edge, Storage + Electric	\$1,449	\$1,929
P2C1636D4FBFT	Bevel Edge, Storage + Electric	\$1,449	\$1,929



	16"W × 40"H × 4"D (15-1/4"W × 39-3/8"H)		
P2C1640D4FPSC	Polished Edge, Slow-Close	\$929	\$1,229
P2C1640D4FBSC	Bevel Edge, Slow-Close	\$929	\$1,229
P2C1640D4FPMM	Polished Edge, Magnification Mirror	\$979	\$1,299
P2C1640D4FBMM	Bevel Edge, Magnification Mirror	\$979	\$1,299
P2C1640D4FPFS	Polished Edge, Storage	\$1,029	\$1,379
P2C1640D4FBFS	Bevel Edge, Storage	\$1,029	\$1,379
P2C1640D4FPTU	Polished Edge, Electric	\$1,379	\$1,829
P2C1640D4FBTU	Bevel Edge, Electric	\$1,379	\$1,829
P2C1640D4FPFT	Polished Edge, Storage + Electric	\$1,499	\$1,999
P2C1640D4FBFT	Bevel Edge, Storage + Electric	\$1,499	\$1,999

UPGRADE OPTIONS

Slow-Close Upgrade: Slow-Close Hinges

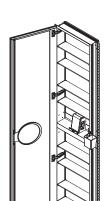
Magnification Mirror Upgrade: Slow-Close Hinges, Sliding Magnification Mirror Storage Upgrade: Slow-Close Hinges, Sliding Magnification Mirror, Quick Caddy

Electric Upgrade: Slow-Close Hinges, Magnetic Strip, Interior Lighting, USB Charging Ports, Electrical Outlets, Phone Holder Storage + Electric Upgrade: Slow-Close Hinges, Sliding Magnification Mirror, Quick Caddy, Magnetic Strip, Interior Lighting, USB Charging Ports, Electrical Outlets, Phone Holder



robern.com/pl-portray

PL PORTRAY. MEDICINE CABINETS



MODEL	DESCRIPTION / UPGRADE OPTIONS	PRICE USD	PRICE CAD
	16"W × 72"H × 4"D (15-1/4"W × 72"H)		
P2C1672D4FPSC	Polished Edge, Slow-Close	\$2,679	\$3,549
P2C1672D4FBSC	Bevel Edge, Slow-Close	\$2,679	\$3,549
P2C1672D4FPMM	Polished Edge, Magnification Mirror	\$2,749	\$3,649
P2C1672D4FBMM	Bevel Edge, Magnification Mirror	\$2,749	\$3,649
P2C1672D4FPFS	Polished Edge, Storage	\$2,829	\$3,749
P2C1672D4FBFS	Bevel Edge, Storage	\$2,829	\$3,749
P2C1672D4FPTU	Polished Edge, Electric	\$3,129	\$4,149
P2C1672D4FBTU	Bevel Edge, Electric	\$3,129	\$4,149
P2C1672D4FPFT	Polished Edge, Storage + Electric	\$3,249	\$4,329
P2C1672D4FBFT	Bevel Edge, Storage + Electric	\$3,249	\$4,329



		20"W × 30"H × 4"D (19-1/4"W × 30"H)		
P2C2030	DD4FPSC	Polished Edge, Slow-Close	\$829	\$1,099
P2C2030	DD4FBSC	Bevel Edge, Slow-Close	\$829	\$1,099
P2C2030	DD4FPMM	Polished Edge, Magnification Mirror	\$879	\$1,179
P2C2030	DD4FBMM	Bevel Edge, Magnification Mirror	\$879	\$1,179
P2C2030	DD4FPFS	Polished Edge, Storage	\$929	\$1,229
P2C2030	DD4FBFS	Bevel Edge, Storage	\$929	\$1,229
P2C2030	DD4FPTU	Polished Edge, Electric	\$1,279	\$1,699
P2C2030	DD4FBTU	Bevel Edge, Electric	\$1,279	\$1,699
P2C2030	DD4FPFT	Polished Edge, Storage + Electric	\$1,329	\$1,779
P2C2030	DD4FBFT	Bevel Edge, Storage + Electric	\$1,329	\$1,779

UPGRADE OPTIONS

Slow-Close Upgrade: Slow-Close Hinges

Magnification Mirror Upgrade: Slow-Close Hinges, Sliding Magnification Mirror

Storage Upgrade: Slow-Close Hinges, Sliding Magnification Mirror, Quick Caddy

Electric Upgrade: Slow-Close Hinges, Magnetic Strip, Interior Lighting, USB Charging Ports, Electrical Outlets, Phone Holder

Storage + Electric Upgrade: Slow-Close Hinges, Sliding Magnification Mirror, Quick Caddy, Magnetic Strip, Interior Lighting,

USB Charging Ports, Electrical Outlets, Phone Holder

This product ships in multiple boxes. Component details can be requested.



robern.com/pl-portray



MODEL	DESCRIPTION / UPGRADE OPTIONS	PRICE USD	PRICE CAD
	20"W × 36"H × 4"D (19-¼"W × 36"H)		
P2C2036D4FPSC	Polished Edge, Slow-Close	\$929	\$1,229
P2C2036D4FBSC	Bevel Edge, Slow-Close	\$929	\$1,229
P2C2O36D4FPMM	Polished Edge, Magnification Mirror	\$979	\$1,299
P2C2036D4FBMM	Bevel Edge, Magnification Mirror	\$979	\$1,299
P2C2O36D4FPFS	Polished Edge, Storage	\$1,029	\$1,379
P2C2036D4FBFS	Bevel Edge, Storage	\$1,029	\$1,379
P2C2036D4FPTU	Polished Edge, Electric	\$1,379	\$1,829
P2C2036D4FBTU	Bevel Edge, Electric	\$1,379	\$1,829
P2C2036D4FPFT	Polished Edge, Storage + Electric	\$1,499	\$1,999
P2C2O36D4FBFT	Bevel Edge, Storage + Electric	\$1,499	\$1,999



\$1,329
\$1,329
\$1,399
\$1,399
\$1,499
\$1,499
\$1,929
\$1,929
\$2,099
\$2,099

UPGRADE OPTIONS

Slow-Close Upgrade: Slow-Close Hinges

Magnification Mirror Upgrade: Slow-Close Hinges, Sliding Magnification Mirror

Storage Upgrade: Slow-Close Hinges, Sliding Magnification Mirror, Quick Caddy

Electric Upgrade: Slow-Close Hinges, Magnetic Strip, Interior Lighting, USB Charging Ports, Electrical Outlets, Phone Holder

Storage + Electric Upgrade: Slow-Close Hinges, Sliding Magnification Mirror, Quick Caddy, Magnetic Strip, Interior Lighting,

USB Charging Ports, Electrical Outlets, Phone Holder

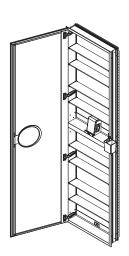
This product ships in multiple boxes. Component details can be requested.





robern.com/pl-portray

PL PORTRAY® MEDICINE CABINETS



MODEL	DESCRIPTION / UPGRADE OPTIONS	PRICE USD	PRICE CAD
	20"W×72"H×4"D (19-¼"W×72"H)		
P2C2072D4FPSC	Polished Edge, Slow-Close	\$2,949	\$3,929
P2C2072D4FBSC	Bevel Edge, Slow-Close	\$2,949	\$3,929
P2C2072D4FPMM	Polished Edge, Magnification Mirror	\$3,099	\$4,129
P2C2072D4FBMM	Bevel Edge, Magnification Mirror	\$3,099	\$4,129
P2C2072D4FPFS	Polished Edge, Storage	\$3,179	\$4,229
P2C2072D4FBFS	Bevel Edge, Storage	\$3,179	\$4,229
P2C2072D4FPTU	Polished Edge, Electric	\$3,399	\$4,529
P2C2072D4FBTU	Bevel Edge, Electric	\$3,399	\$4,529
P2C2O72D4FPFT	Polished Edge, Storage + Electric	\$3,729	\$4,949
P2C2072D4FBFT	Bevel Edge, Storage + Electric	\$3,729	\$4,949



	24"W × 30"H × 4"D (23-¼"W × 30"H)		
P2C2430D4FPSC	Polished Edge, Slow-Close	\$929	\$1,229
P2C2430D4FBSC	Bevel Edge, Slow-Close	\$929	\$1,229
P2C2430D4FPMM	Polished Edge, Magnification Mirror	\$979	\$1,299
P2C2430D4FBMM	Bevel Edge, Magnification Mirror	\$979	\$1,299
P2C2430D4FPFS	Polished Edge, Storage	\$1,029	\$1,379
P2C2430D4FBFS	Bevel Edge, Storage	\$1,029	\$1,379
P2C2430D4FPTU	Polished Edge, Electric	\$1,379	\$1,829
P2C2430D4FBTU	Bevel Edge, Electric	\$1,379	\$1,829
P2C2430D4FPFT	Polished Edge, Storage + Electric	\$1,499	\$1,999
P2C2430D4FBFT	Bevel Edge, Storage + Electric	\$1,499	\$1,999

UPGRADE OPTIONS

Slow-Close Upgrade: Slow-Close Hinges

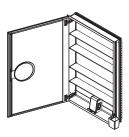
Magnification Mirror Upgrade: Slow-Close Hinges, Sliding Magnification Mirror Storage Upgrade: Slow-Close Hinges, Sliding Magnification Mirror, Quick Caddy

Electric Upgrade: Slow-Close Hinges, Magnetic Strip, Interior Lighting, USB Charging Ports, Electrical Outlets, Phone Holder Storage + Electric Upgrade: Slow-Close Hinges, Sliding Magnification Mirror, Quick Caddy, Magnetic Strip, Interior Lighting, USB Charging Ports, Electrical Outlets, Phone Holder

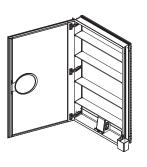




robern.com/pl-portray



MODEL	DESCRIPTION / UPGRADE OPTIONS	PRICE USD	PRICE CAD
	24"W × 36"H × 4"D (23-1/4" W × 36" H)		
P2C2436D4FPSC	Polished Edge, Slow-Close	\$999	\$1,329
P2C2436D4FBSC	Bevel Edge, Slow-Close	\$999	\$1,329
P2C2436D4FPMM	Polished Edge, Magnification Mirror	\$1,049	\$1,399
P2C2436D4FBMM	Bevel Edge, Magnification Mirror	\$1,049	\$1,399
P2C2436D4FPFS	Polished Edge, Storage	\$1,129	\$1,499
P2C2436D4FBFS	Bevel Edge, Storage	\$1,129	\$1,499
P2C2436D4FPTU	Polished Edge, Electric	\$1,449	\$1,929
P2C2436D4FBTU	Bevel Edge, Electric	\$1,449	\$1,929
P2C2436D4FPFT	Polished Edge, Storage + Electric	\$1,579	\$2,099
P2C2436D4FBFT	Bevel Edge, Storage + Electric	\$1,579	\$2,099



	24"W × 40"H × 4"D (23-1/4" W × 39-3/8" H)		
P2C2440D4FPSC	Polished Edge, Slow-Close	\$1,049	\$1,399
P2C2440D4FBSC	Bevel Edge, Slow-Close	\$1,049	\$1,399
P2C2440D4FPMM	Polished Edge, Magnification Mirror	\$1,129	\$1,499
P2C2440D4FBMM	Bevel Edge, Magnification Mirror	\$1,129	\$1,499
P2C2440D4FPFS	Polished Edge, Storage	\$1,149	\$1,529
P2C2440D4FBFS	Bevel Edge, Storage	\$1,149	\$1,529
P2C2440D4FPTU	Polished Edge, Electric	\$1,499	\$1,999
P2C2440D4FBTU	Bevel Edge, Electric	\$1,499	\$1,999
P2C2440D4FPFT	Polished Edge, Storage + Electric	\$1,629	\$2,179
P2C2440D4FBFT	Bevel Edge, Storage + Electric	\$1,629	\$2,179

UPGRADE OPTIONS

Slow-Close Upgrade: Slow-Close Hinges

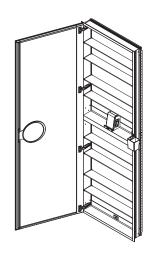
Magnification Mirror Upgrade: Slow-Close Hinges, Sliding Magnification Mirror Storage Upgrade: Slow-Close Hinges, Sliding Magnification Mirror, Quick Caddy

Electric Upgrade: Slow-Close Hinges, Magnetic Strip, Interior Lighting, USB Charging Ports, Electrical Outlets, Phone Holder Storage + Electric Upgrade: Slow-Close Hinges, Sliding Magnification Mirror, Quick Caddy, Magnetic Strip, Interior Lighting, USB Charging Ports, Electrical Outlets, Phone Holder





robern.com/pl-portray



MODEL	DESCRIPTION / UPGRADE OPTIONS	PRICE USD	PRICE CAD
	24"W × 72"H × 4"D (23-1/4"W × 72"H)		
P2C2472D4FPSC	Polished Edge, Slow-Close	\$3,329	\$4,429
P2C2472D4FBSC	Bevel Edge, Slow-Close	\$3,329	\$4,429
P2C2472D4FPMM	Polished Edge, Magnification Mirror	\$3,399	\$4,529
P2C2472D4FBMM	Bevel Edge, Magnification Mirror	\$3,399	\$4,529
P2C2472D4FPFS	Polished Edge, Storage	\$3,429	\$4,549
P2C2472D4FBFS	Bevel Edge, Storage	\$3,429	\$4,549
P2C2472D4FPTU	Polished Edge, Electric	\$3,779	\$5,029
P2C2472D4FBTU	Bevel Edge, Electric	\$3,779	\$5,029
P2C2472D4FPFT	Polished Edge, Storage + Electric	\$3,899	\$5,179
P2C2472D4FBFT	Bevel Edge, Storage + Electric	\$3,899	\$5,179

		Accessories		
5	P2PUSHKIT	Push-to-Open Kit $^{3}4''$ W \times $^{5}6''$ H \times 3- $^{3}6''$ D	\$229	\$299
	P2ELECTRIC	PORTRAY™ Electric Upgrade 3-1/2" W × 4-15/16" H × 3-11/16" D	\$450	\$599
	QUICKCADDY	PORTRAY Quick Caddy 2-7/16" W × 3-1/2" H × 4-5/16" D	\$80	\$100
	GLASSBIN5.25 GLASSBIN8.5	Glass Bins for all Cabinets 3-1/4" W × 5-1/4" H × 2-1/8" D 3-1/4" W × 8-1/2" H × 2-1/8" D	\$54 \$54	\$69 \$69



robern.com/pl-portray

	MODEL	DESCRIPTION / UPGRADE OPTIONS	PRICE USD	PRICE CAD
		Accessories		
		Surface-Mount Kits for 20"H Cabinets		
	P2SMKIT20D4P	4" D	\$149	\$199
		Surface-Mount Kits for 26"H Cabinets		
\sim	P2SMKIT26D4P	4" D	\$149	\$199
		Surface-Mount Kits for 30"H Cabinets		
	P2SMKIT30D4P	4" D	\$149	\$199
		Surface-Mount Kits for 36" H Cabinets		
	P2SMKIT36D4P	4" D	\$349	\$449
		Surface-Mount Kits for 40"H Cabinets		
7	P2SMKIT40D4P	4" D	\$349	\$449
		Surface-Mount Kits for 72" H Cabinets		
	P2SMKIT72D4P	4" D	\$699	\$929
		Ganging Kits		
S O. S O.	P2RMGKIT	For 20", 26", 30", 36" and 40" H Cabinets	\$87	\$129
	P2RMGKITFL	For 72" H Cabinets	\$149	\$199
•••	P2SMEXTENDKIT	Extension Kit for > 72" W	\$149	\$199
		Multiple Cabinet Surface-Mount and Ganging Kit		
	P2SM-GKIT20D4P	20"H×4"D	\$329	\$429
	P2SM-GKIT26D4P	26" H × 4" D	\$329	\$429
	P2SM-GKIT30D4P	30"H × 4"D	\$329	\$429
	P2SM-GKIT36D4P	36"H×4"D	\$449	\$599
	P2SM-GKIT40D4P	40"H × 4"D	\$449	\$599
	P2SM-GKIT72D4P	72"H×4"D	\$879	\$1,179









THE BOLD METAL FRAME MAKES A STUNNING FIRST IMPRESSION, WHILE THE CLEVER STORAGE SOLUTIONS WITHIN - LIKE INTEGRATED OUTLETS, USB CHARGING PORTS AND A MAGNETIC TOOL HOLDER - CREATE A LASTING IMPACT. PROFILES MEDICINE CABINETS ARE GANGABLE AND CAN BE EASILY COMBINED TO CREATE ADDITIONAL STORAGE SPACE. IF THE EXTRA SPACE ISN'T NECESSARY, PAIR WITH PROFILES MIRRORS OR PROFILES LIGHTING TO ACHIEVE THE PERFECT LOOK.



Scan here to see the full Profiles collection

DIMENSIONS AND WEIGHT

Dimensions:

- 15-1/4" x 30" (387 mm x 762 mm)
- 15-1/4" x 39-3/8" (387 mm x 1000 mm)
- 15-1/4" x 48" (387 mm x 1219 mm)
- 19-1/4" x 30" (489 mm x 762 mm)
- 19-1/4" x 39-3/8" (489 mm x 1000 mm)
- 19-1/4" x 48" (489 mm x 1219 mm)
- 23-1/4" x 30" (591 mm x 762 mm)
- 23-1/4" x 39-3/8" (591 mm x 1000 mm)
- 23-1/4" x 48" (591 mm x 1219 mm)

Depth: 4" (102 mm), 6" (152 mm - not available for 48" H); 4-11/16" (119 mm) surface-mount; 15/16" (24 mm) when recessed

Net Weight: 17 - 50 lbs

CONFIGURABLE OPTIONS

- Hinge Side:
 Reversible, Left or Right Hinge
- Upgrade Options:
 No Upgrade, Electric Upgrade
- Metal Finish Options: Chrome, Polished Nickel, Matte Black

FEATURES & BENEFITS

- Match all fixtures in your styling space with Profiles metal frame finishes for a coordinated look: Chrome, Polished Nickel, Matte Black
- Modular cabinets can be ganged with Profiles Lighting and Profiles
 Mirrors with optional ganging kit
- Electric option includes two USB charging ports and one 15A, 120VAC outlets (2 plugs)
- Includes magnetic tool holder (except 12" W electric options)
- Pair with Profiles Mirror when storage is not needed and Profiles Lighting to create task lighting in your styling space
- Create a coordinated ensemble by pairing with Profiles Lighting, Profiles Mirrors and Profiles Vanities
- Constructed to operate in high humidity or damp spaces. ETL/UL Certified for damp locations to UL 962, CSA Standard C22.2 No. 68

CONSTRUCTION

- Durable rust-free anodized aluminum and glass construction resists intense moisture, ensuring long-lasting beauty
- · Satin anodized aluminum body
- Quiet close Safeseal[™] Gasket with sealed corners on cabinet body
- 3 mirror design rear of cabinet and both sides of door
- Concealed finger pull-door edge
- Door opening angle 170 degrees (110 with provided stop):
 Blum self-closing hinges
- Adjustable shelving at 2" (51 mm) increments: 3 shelves for 30" H,
 4 shelves for 40" H & 48" H
- 1/4" (6 mm) thick adjustable clear glass shelves
- Magnetic area in the rail with cabinet to house magnetic tool holder



CABINETS

PROFILES® MEDICINE CABINETS

robern.com/profiles

INSTALLATION

- This installation may require more than one person
- Install as a single unit or gang together for a multiple cabinet installation
- Recessed, semi-recessed or surface-mount installation (6" deep cabinets can be semi-recessed by 4")
- Cabinets include hardware for recessed installation. Surface-mount and semi-recess installations require the purchase of a kit which includes the side kit as well as mounting hardware.
- Recessed cabinets project 15/16" from wall and must be recessed no less than 3-3/4" deep
- For ganging with Profiles Lighting or Profiles Mirrors, a ganging kit is needed to ensure flush alignment
- Optional MGKIT includes hardware to gang both sides of a cabinet.

 As a result, three cabinets or two cabinets and three lights can be ganged together from one MGKIT.





PROFILES. MEDICINE CABINETS WORKSHEET

Example Model:		P	С	1630	D	4	Т	N	Е	7	76
	L	Р	C		JL		T			¬ Г	•
Product Line	P = Profiles										
Category	C = Cabinet										
Dimensions	1630 = 16" W × 30" H 1640 = 16" W × 40" H 1648 = 16" W × 48" H 2030 = 20" W × 30" H 2040 = 20" W × 40" H 2048 = 20" W × 48" H 2430 = 24" W × 30" H 2440 = 24" W × 40" H 2448 = 24" W × 48" H D4 = 4" D6 = 6"*										
Frame Width	T = 3/4"										
Hinge Side	N = Reversible (Left orL = LeftR = Right	Right	t Hinge)**								
Upgrade Options	N = No Upgrade E = Electric Upgrade (Electr	ical Outle	ts, USB	Charg	ing Po	rts)				
Metal Finish	76 = Chrome77 = Polished Nickel83 = Matte Black										

^{* 48&}quot; H not available in 6" Depth

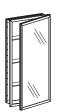
^{**} Reseversible available as no upgrade only

CABINETS



PROFILES® MEDICINE CABINETS

robern.com/profiles









UPGRADE OPTIONS

Electric Upgrade: Electrical Outlets, USB Charging Ports



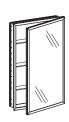
robern.com/profiles

PROFILES® MEDICINE CABINETS









MODEL	DESCRIPTION / UPGRADE OPTIONS	PRICE USD	PRICE CAD
	16″W×40″H×6″D (15-¾″W×39-¾″H)		
PC1640D6TNN76	Chrome, Reversible Hinge	\$2,449	\$3,249
PC1640D6TNN77	Polished Nickel, Reversible Hinge	\$2,449	\$3,249
PC1640D6TNN83	Matte Black, Reversible Hinge	\$2,629	\$3,499
PC1640D6TLE76	Chrome, Left Hinge, Electric	\$3,049	\$4,049
PC1640D6TRE76	Chrome, Right Hinge, Electric	\$3,049	\$4,049
PC1640D6TLE77	Polished Nickel, Left Hinge, Electric	\$3,049	\$4,049
PC1640D6TRE77	Polished Nickel, Right Hinge, Electric	\$3,049	\$4,049
PC1640D6TLE83	Matte Black, Left Hinge, Electric	\$3,179	\$4,229
PC1640D6TRE83	Matte Black, Right Hinge, Electric	\$3,179	\$4,229
	16"W × 48"H × 4"D (15-¼"W × 48"H)		
PC1648D4TNN76	Chrome, Reversible Hinge	\$2,449	\$3,249
PC1648D4TNN77	Polished Nickel, Reversible Hinge	\$2,449	\$3,249
PC1648D4TNN83	Matte Black, Reversible Hinge	\$2,579	\$3,429
PC1648D4TLE76	Chrome, Left Hinge, Electric	\$3,029	\$4,029
PC1648D4TRE76	Chrome, Right Hinge, Electric	\$3,029	\$4,029
PC1648D4TLE77	Polished Nickel, Left Hinge, Electric	\$3,029	\$4,029
PC1648D4TRE77	Polished Nickel, Right Hinge, Electric	\$3,029	\$4,029
PC1648D4TLE83	Matte Black, Left Hinge, Electric	\$3,179	\$4,229
PC1648D4TRE83	Matte Black, Right Hinge, Electric	\$3,179	\$4,229
	20"W × 30"H × 4"D (19-1/4"W × 30"H)		
PC2030D4TNN76	Chrome, Reversible Hinge	\$1,929	\$2,579
PC2030D4TNN77	Polished Nickel, Reversible Hinge	\$1,929	\$2,579
PC2030D4TNN83	Matte Black, Reversible Hinge	\$2,099	\$2,799
PC2030D4TLE76	Chrome, Left Hinge, Electric	\$2,449	\$3,249
PC2030D4TRE76	Chrome, Right Hinge, Electric	\$2,449	\$3,249
PC2030D4TLE77	Polished Nickel, Left Hinge, Electric	\$2,449	\$3,249
PC2030D4TRE77	Polished Nickel, Right Hinge, Electric	\$2,449	\$3,249
PC2030D4TLE83	Matte Black, Left Hinge, Electric	\$2,629	\$3,499
PC2030D4TRE83	Matte Black, Right Hinge, Electric	\$2,629	\$3,499

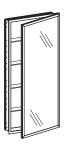
UPGRADE OPTIONS

Electric Upgrade: Electrical Outlets, USB Charging Ports

robern.com/profiles









MODEL	DESCRIPTION / UPGRADE OPTIONS	PRICE USD	PRICE CAD
	20"W × 30"H × 6"D (19-1/4"W × 30"H)		
PC2030D6TNN76	Chrome, Reversible Hinge	\$2,299	\$3,049
PC2030D6TNN77	Polished Nickel, Reversible Hinge	\$2,299	\$3,049
PC2030D6TNN83	Matte Black, Reversible Hinge	\$2,449	\$3,249
PC2030D6TLE76	Chrome, Left Hinge, Electric	\$2,879	\$3,829
PC2030D6TRE76	Chrome, Right Hinge, Electric	\$2,879	\$3,829
PC2030D6TLE77	Polished Nickel, Left Hinge, Electric	\$2,879	\$3,829
PC2030D6TRE77	Polished Nickel, Right Hinge, Electric	\$2,879	\$3,829
PC2030D6TLE83	Matte Black, Left Hinge, Electric	\$3,049	\$4,049
PC2030D6TRE83	Matte Black, Right Hinge, Electric	\$3,049	\$4,049
	20"W × 40"H × 4"D (19-1/4" W × 39-3/8" H)		
PC2040D4TNN76	Chrome, Reversible Hinge	\$2,249	\$2,999
PC2040D4TNN77	Polished Nickel, Reversible Hinge	\$2,249	\$2,999
PC2040D4TNN83	Matte Black, Reversible Hinge	\$2,349	\$3,129
PC2040D4TLE76	Chrome, Left Hinge, Electric	\$2,749	\$3,649
PC2040D4TRE76	Chrome, Right Hinge, Electric	\$2,749	\$3,649
PC2040D4TLE77	Polished Nickel, Left Hinge, Electric	\$2,749	\$3,649
PC2040D4TRE77	Polished Nickel, Right Hinge, Electric	\$2,749	\$3,649
PC2040D4TLE83	Matte Black, Left Hinge, Electric	\$2,999	\$3,999
PC2040D4TRE83	Matte Black, Right Hinge, Electric	\$2,999	\$3,999
	20"W × 40"H × 6"D (19-1/4"W × 39-3/8"H)		
PC2040D6TNN76	Chrome, Reversible Hinge	\$2,629	\$3,499
PC2040D6TNN77	Polished Nickel, Reversible Hinge	\$2,629	\$3,499
PC2040D6TNN83	Matte Black, Reversible Hinge	\$2,749	\$3,649
PC2040D6TLE76	Chrome, Left Hinge, Electric	\$3,179	\$4,229
PC2040D6TRE76	Chrome, Right Hinge, Electric	\$3,179	\$4,229
PC2040D6TLE77	Polished Nickel, Left Hinge, Electric	\$3,179	\$4,229
PC2040D6TRE77	Polished Nickel, Right Hinge, Electric	\$3,179	\$4,229
PC2040D6TLE83	Matte Black, Left Hinge, Electric	\$3,349	\$4,449
PC2040D6TRE83	Matte Black, Right Hinge, Electric	\$3,349	\$4,449

UPGRADE OPTIONS

Electric Upgrade: Electrical Outlets, USB Charging Ports



robern.com/profiles









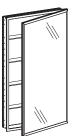
MODEL	DESCRIPTION / UPGRADE OPTIONS	PRICE USD	PRICE CAD
	20"W × 48"H × 4"D (19-1/4" W × 48"H)		
PC2048D4TNN76	Chrome, Reversible Hinge	\$2,579	\$3,429
PC2048D4TNN77	Polished Nickel, Reversible Hinge	\$2,579	\$3,429
PC2048D4TNN83	Matte Black, Reversible Hinge	\$2,679	\$3,549
PC2048D4TLE76	Chrome, Left Hinge, Electric	\$3,179	\$4,229
PC2048D4TRE76	Chrome, Right Hinge, Electric	\$3,179	\$4,229
PC2048D4TLE77	Polished Nickel, Left Hinge, Electric	\$3,179	\$4,229
PC2048D4TRE77	Polished Nickel, Right Hinge, Electric	\$3,179	\$4,229
PC2048D4TLE83	Matte Black, Left Hinge, Electric	\$3,299	\$4,379
PC2048D4TRE83	Matte Black, Right Hinge, Electric	\$3,299	\$4,379
	24"W × 30"H × 4"D (23-¼"W × 30"H)		
PC2430D4TNN76	Chrome, Reversible Hinge	\$2,099	\$2,799
PC2430D4TNN77	Polished Nickel, Reversible Hinge	\$2,099	\$2,799
PC2430D4TNN83	Matte Black, Reversible Hinge	\$2,249	\$2,999
PC2430D4TLE76	Chrome, Left Hinge, Electric	\$2,629	\$3,499
PC2430D4TRE76	Chrome, Right Hinge, Electric	\$2,629	\$3,499
PC2430D4TLE77	Polished Nickel, Left Hinge, Electric	\$2,629	\$3,499
PC2430D4TRE77	Polished Nickel, Right Hinge, Electric	\$2,629	\$3,499
PC2430D4TLE83	Matte Black, Left Hinge, Electric	\$2,749	\$3,649
PC2430D4TRE83	Matte Black, Right Hinge, Electric	\$2,749	\$3,649
	24"W × 30"H × 6"D (23-1/4"W × 30"H)		
PC2430D6TNN76	Chrome, Reversible Hinge	\$2,449	\$3,249
PC2430D6TNN77	Polished Nickel, Reversible Hinge	\$2,449	\$3,249
PC2430D6TNN83	Matte Black, Reversible Hinge	\$2,629	\$3,499
PC2430D6TLE76	Chrome, Left Hinge, Electric	\$3,049	\$4,049
PC2430D6TRE76	Chrome, Right Hinge, Electric	\$3,049	\$4,049
PC2430D6TLE77	Polished Nickel, Left Hinge, Electric	\$3,049	\$4,049
PC2430D6TRE77	Polished Nickel, Right Hinge, Electric	\$3,049	\$4,049
PC2430D6TLE83	Matte Black, Left Hinge, Electric	\$3,179	\$4,229
PC2430D6TRE83	Matte Black, Right Hinge, Electric	\$3,179	\$4,229

UPGRADE OPTIONS

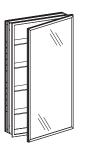
Electric Upgrade: Electrical Outlets, USB Charging Ports




robern.com/profiles









MODEL	DESCRIPTION / UPGRADE OPTIONS	PRICE USD	PRICE CAD
	24"W × 40"H × 4"D (23-1/4" W × 39-3/8" H)		
PC2440D4TNN76	Chrome, Reversible Hinge	\$2,349	\$3,129
PC2440D4TNN77	Polished Nickel, Reversible Hinge	\$2,349	\$3,129
PC2440D4TNN83	Matte Black, Reversible Hinge	\$2,579	\$3,429
PC2440D4TLE76	Chrome, Left Hinge, Electric	\$2,999	\$3,999
PC2440D4TRE76	Chrome, Right Hinge, Electric	\$2,999	\$3,999
PC2440D4TLE77	Polished Nickel, Left Hinge, Electric	\$2,999	\$3,999
PC2440D4TRE77	Polished Nickel, Right Hinge, Electric	\$2,999	\$3,999
PC2440D4TLE83	Matte Black, Left Hinge, Electric	\$3,129	\$4,149
PC2440D4TRE83	Matte Black, Right Hinge, Electric	\$3,129	\$4,149
	24"W × 40"H × 6"D (23-1/4" W × 39-3/8" H)		
PC2440D6TNN76	Chrome, Reversible Hinge	\$2,749	\$3,649
PC2440D6TNN77	Polished Nickel, Reversible Hinge	\$2,749	\$3,649
PC2440D6TNN83	Matte Black, Reversible Hinge	\$2,999	\$3,999
PC2440D6TLE76	Chrome, Left Hinge, Electric	\$3,349	\$4,449
PC2440D6TRE76	Chrome, Right Hinge, Electric	\$3,349	\$4,449
PC2440D6TLE77	Polished Nickel, Left Hinge, Electric	\$3,349	\$4,449
PC2440D6TRE77	Polished Nickel, Right Hinge, Electric	\$3,349	\$4,449
PC2440D6TLE83	Matte Black, Left Hinge, Electric	\$3,549	\$4,729
PC2440D6TRE83	Matte Black, Right Hinge, Electric	\$3,549	\$4,729
	24"W × 48"H × 4"D (23-1/4" W × 48"H)		
PC2448D4TNN76	Chrome, Reversible Hinge	\$2,679	\$3,549
PC2448D4TNN77	Polished Nickel, Reversible Hinge	\$2,679	\$3,549
PC2448D4TNN83	Matte Black, Reversible Hinge	\$2,949	\$3,929
PC2448D4TLE76	Chrome, Left Hinge, Electric	\$3,299	\$4,379
PC2448D4TRE76	Chrome, Right Hinge, Electric	\$3,299	\$4,379
PC2448D4TLE77	Polished Nickel, Left Hinge, Electric	\$3,299	\$4,379
PC2448D4TRE77	Polished Nickel, Right Hinge, Electric	\$3,299	\$4,379
PC2448D4TLE83	Matte Black, Left Hinge, Electric	\$3,449	\$4,579
PC2448D4TRE83	Matte Black, Right Hinge, Electric	\$3,449	\$4,579

UPGRADE OPTIONS

Electric Upgrade: Electrical Outlets, USB Charging Ports





robern.com/profiles


	MODEL	DESCRIPTION / UPGRADE OPTIONS	PRICE USD	PRICE CAD
		Accessories		
		Glass Bins for all Cabinets		
	GLASSBIN5.25	3-1/4" W × 5-1/4" H × 2-1/8" D	\$54	\$69
	GLASSBIN6.38	$4\mbox{-}\%\mbox{''}\mbox{W}\times 6\mbox{-}\%\mbox{''}\mbox{H}\times 2\mbox{-}\%\mbox{''}\mbox{D}, For 6\mbox{''}\mbox{D} Cabinets$	\$54	\$69
	GLASSBIN8.5	3-1/4" W × 8-1/2" H × 2-1/8" D	\$54	\$69
		Accessory Trays		
	MA-TRAY2.5	2-½"W × 3"H × 1-½"D, Razor/Phone Holder	\$32	\$39
	MA-TRAY3	3" W × 4-11/16" H × 1-½" D	\$32	\$39
D.	MA-TRAY5	5" W × 4-11/16" H × 1-½" D	\$32	\$39
		Pull-Out Magnification Mirror		
	POMM	8" W × 5-1/8" H × 2-1/2" D, 3×	\$379	\$499
		Push-to-Open Kit		
8	MPUSHKIT	³ /4"W × ⁵ /8"H × 3- ³ /8"D	\$149	\$199
_ \		Surface-Mount Kits for 30"H Cabinets		
	MSMK30D4P	4"D	\$149	\$199
	MSMK30D6P	6" D	\$279	\$379
		Surface-Mount Kits for 40"H Cabinets		
	MSMK40D4P	4" D	\$349	\$449
	MSMK40D6P	6" D	\$479	\$629
		Surface-Mount Kits for 48"H Cabinets		
	MSMK48D4P	4" D	\$479	\$629
		Accessories		
_		Semi-Recessed Kits for 30"H Cabinets		
	MSMK30D6SRP	6" D	\$149	\$199
		Semi-Recessed Kits for 40"H Cabinets		
	MSMK40D6SRP	6"D	\$349	\$449
	MGKIT	Ganging Kit	\$87	\$129
		33	+3,	73

CABINETS

MURRAY HILLTM MEDICINE CABINETS







ARCH see pg. 93

PILL see pg. 93

FACETED FRAME

see pg.93

THREE STUNNING SCULPTURAL FORMS TRANSFORM YOUR SPACE INTO A PERSONAL SANCTUARY WHILE PROVIDING FUNCTIONAL STORAGE WHERE IT'S NEEDED MOST. FROM THE CLEAN LINES AND GRACEFUL CURVES OF THE PILL AND ARCH MEDICINE CABINETS TO THE ELEGANT GEOMETRY OF THE FACET MEDICINE CABINET AND MIRROR, THE MURRAY HILL COLLECTION ADDS DEPTH AND DIMENSION TO YOUR DESIGN.



Scan here to see the full Murray Hill collection

DIMENSIONS & WEIGHT

Dimensions:

- 19-1/2" x 39-15/16" (495 mm x 1013 mm) - Arch
- 19-1/2" x 49-1/2" (495 mm x 1257 mm) - Pill
- 24" x 40-3/4" (610 mm x 1036 mm) - Facet

Depth: 3-3/16" (81 mm) - recessed cabinet depth

CONFIGURABLE OPTIONS

- Style: Pill, Arch or Facet
- **Upgrade Options:**
 - Standard: Slow-Close Hinges, Push-to-Open Kit
 - Electric Upgrade: Sliding Magnification Mirror, Quick Caddy, Magnetic Strip, Interior Lighting, USB Charging Ports, Electrical Outlets, Phone Holder
- Colors & Finishes: Chrome (Facet), Polished Stainless Steel (Pill and Arch) or Matte Black (all)

FEATURES & BENEFITS

- Hand welded, solid stainless steel decorative frame
- Included push-to-open mechanism for easy access
- Cantilever Shelves feature hidden adjustment holes for a clean and custom-built appearance
- Slow-close hinges prevent slamming, reduce wear and tear on your cabinet, and ensure a soft closure every time
- Electric Upgrade:
 - Electric Upgrade accessories designed in a complementary color to match interior and coordinates together for optimal storage and functionality solutions
 - Power when and where you need it most with PORTRAY Electric Upgrade, featuring two USB charging ports (total output 4.2 A, 5V) and one 15A, 120VAC tamper resistant outlet (2 plugs), to provide



robern.com/murray-hill

MURRAY HILL TM MEDICINE CABINETS

power for items such as electric razors and curling irons. Location of USB charging ports and outlet is customer configurable (left or right side of accessory)

- Interior cabinet light turns on when the door is open and off when it
 is closed, making it easy to find items even when your room is dark.
 The sensor controlled, low wattage interior LED light is available with
 the PORTRAY Electric Upgrade and features a warm white (3000K)
 for a relaxing tone
- Phone holder is available on the front of the PORTRAY Electric
 Upgrade by providing a shelf to house the phone while plugged into the USB charging port
- Magnetic Storage area on the PORTRAY Electric Upgrade allows for convenient access to small metal implements and to simplify your daily routine with quick access. Location of magnetic storage is customer configurable (left or right side of accessory)
- PORTRAY Sliding Magnification Mirror with 5x magnification to help with those up-close details that is integrated in the door creating a seamless design that allows for ergonomic vertical adjusting.
 This 6-7/8" diameter round magnification mirror pivots to bring the mirror to your face for ease of use and provides additional ergonomics to allow for mirror movement without smudging the mirror (two hands needed to adjust)
- PORTRAY Quick Caddy features five (5) divided sections ideal for holding smaller items such as cotton swabs, makeup and makeup brushes creating a functional accessory that eliminates clutter inside the medicine cabinet and on countertops. This accessory holder pivots to swing outside of the cabinet for access when the medicine cabinet is closed. The bin of three (3) dividers is removable allowing you to access items anywhere and for ease of cleaning
- Ideal for ADA applications
- Constructed to operate in high humidity or damp spaces. PORTRAY Electric Upgrade is ETL Certified for damp locations to UL 1598, CSA Standard C22.2, No.

CONSTRUCTION

- Durable rust-free anodized aluminum and glass construction resists intense moisture, ensuring long-lasting beauty
- · Satin anodized aluminum body with a subtle gray interior
- Three-mirror design provides a mirror on the inside rear of the cabinet and both sides of the door - simplifying the daily routine by providing access to personal items with the use of the mirror at the same time
- Door opening angle 110 degrees: Blum 3-way adjustable soft-close concealed hinges with a built in feature to ease the door closed silently, while the self-closing concealed hinges have a spring built in that catch the door and pulls it closed to tell you that the door is closed
- Configure the interior of your cabinet to accommodate essential items
 of varying heights, from electric toothbrushes to your favorite fragrance
 with four (4) 1/4" (6 mm) thick adjustable clear glass shelves that can
 adjust in 1" (51 mm) increments

- Salt Spray Testing ASTM
 Standard for 300 hours
 performed to test mirror
 quality against desilvering and
 degradation resulting from
 environmental exposure
- Cass Testing copper test
 (simulate whole life of product)

 accelerated age testing

INSTALLATION

- This installation may require more than one person
- Recessed installation only hardware included
- Recessed cabinets project 1" from wall for Pill and Arch and 1-1/2" for Facet and must be recessed no less than 3-3/4"
- All cabinets are reversible, allowing the customer to choose orientation for hinges





MURRAY HILL TM MEDICINE CABINETS WORKSHEET

Example Model:	D2 C 2040 D4 MF 76 SP	
	P	7
Product Line	D2 = Murray Hill	
Category	C = Cabinet	
Dimensions	2040 = 20" W × 40" H (Arch) 2050 = 20" W × 50" H (Pill) 2441 = 24" W × 41" H (Facet)	
Depth	D4 = 4"	
Frame Style	MP = Pill MA = Arch MF = Facet	
Metal Finish	76 = Chrome (Facet) 83 = Matte Black 84 = Polished Stainless Steel (Arch and Pill)	
Upgrade Options	SP = Slow-Close Hinges, Push-to-Open Kit TP = Electric Upgrade: Magnetic Strip, Interior Lighting, USB Charging Ports, Electrical Outlets, Phone Holder, Sliding Magnification Mirror, Quick Caddy	





MURRAY HILL TM MEDICINE CABINETS

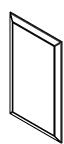
robern.com/murray-hill



MODEL	DESCRIPTION / UPGRADE OPTIONS	PRICE USD	PRICE CAD
ARCH	20" W × 30" H × 4" D Recessed Cabinet; 40" H with Frame and Surround		
D2C2040D4MA83SP	Matte Black	\$1,749	\$2,329
D2C2O4OD4MA83TP	Matte Black, Electric	\$2,229	\$2,979
D2C2040D4MA84SP	Polished Stainless Steel	\$1,999	\$2,649
D2C2040D4MA84TP	Polished Stainless Steel, Electric	\$2,249	\$2,999



PILL	20" W × 30" H × 4" D Recessed Cabinet; 50" H with Frame and Surround		
D2C2050D4MP83SP	Matte Black	\$1,999	\$2,649
D2C2050D4MP83TP	Matte Black, Electric	\$2,479	\$3,299
D2C2050D4MP84SP	Polished Stainless Steel	\$2,249	\$2,999
D2C2050D4MP84TP	Polished Stainless Steel, Electric	\$2,699	\$3,599



facet	20"W × 36"H × 4"D Recessed Cabinet; 24" W x 41" H with Frame		
D2C2441D4MF76SP	Chrome	\$3,899	\$5,179
D2C2441D4MF76TP	Chrome, Electric	\$4,199	\$5,579
D2C2441D4MF83SP	Matte Black	\$3,899	\$5,179
D2C2441D4MF83TP	Matte Black, Electric	\$4,199	\$5,579

FEATURES

Standard Offering: Slow-Close Hinges, Push-to-Open Kit

Electric Upgrade: Sliding Magnification Mirror, Quick Caddy, Magnetic Strip, Interior Lighting, USB Charging Ports, Electrical Outlets, Phone Holder





MURRAY HILL TM MEDICINE CABINETS

robern.com/murray-hill

	MODEL	DESCRIPTION / UPGRADE OPTIONS	PRICE USD	PRICE CAD
		Accessories		
	P2ELECTRIC	PORTRAY™ Electric Upgrade 3-½"W × 4-15/16"H × 3-11/16"D	\$450	\$599
	QUICKCADDY	PORTRAY Quick Caddy 2-7/16" W × 3-½" H × 4-5/16" D	\$80	\$100
_		Glass Bins for all Cabinets		
	GLASSBIN5.25	3-¼"W × 5-¼"H × 2-1/8"D	\$54	\$69
	GLASSBIN8.5	3-¼"W × 8-½"H × 2-½"D	\$54	\$69
		Handle Kit		
	EDGEPULL-84	2-½"W × 1/8"H × 3/4"D, Polished Stainless Steel	\$199	\$279





VITALITY® MEDICINE CABINETS



THE VITALITY MEDICINE CABINET OFFERS A QUALITY LIGHTED MEDICINE CABINET AT AN AFFORDABLE PRICE, MAKING THE SELECTION EASY WITH A SIMPLE OFFERING - 4 OPTIONS FROM 30" TO 40" HIGH- ALL EQUIPPED WITH DIMMABLE INTEGRATED LIGHTING AND INTEGRATED ELECTRICAL PORTS.



Scan here to see the full Vitality collection

DIMENSIONS & WEIGHT

Dimensions:

- 23-1/4" x 30" (591 mm x 762 mm)
- 23-1/4" x 39-3/8" (591 mm x 1000 mm)

Depth: 4-5/8" (117 mm) Net Weight: 33 - 43 lbs

CONFIGURABLE OPTIONS

• Hinge Side: Left or Right

FEATURES & BENEFITS

- Warm, relaxing tones (3000K) that replicate indoor lighting
- Remarkably accurate color rendering at 90+ CRI, so you can see your truest reflection
- Light direction and output eliminate dark shadows, provides bright even task lighting and rich, saturated tone in your reflection
- Dimmable LED task lighting to 1% lets you select the ideal brightness for any task, using a standard dimmer that works with existing wiring
- Power when and where you need it most, the in-cabinet outlet provides one 15A, 120VAC outlet (2 plugs) for items such as electric razors and toothbrushes

- Customize around your own needs with a modular design. Install
 as a single unit or gang together for a multiple cabinet installation
- Ideal for ADA applications
- Constructed to operate in high humidity or damp spaces. ETL/UL
 Certified for damp locations to UL 962, CSA Standard C22.2 No. 68

CONSTRUCTION

- Durable rust-free anodized aluminum and glass construction resists intense moisture, ensuring long-lasting beauty
- Quiet close Safeseal™ Gasket with sealed corners on cabinet body ensure a quiet, moisture-and dust-resistant interior
- Satin anodized aluminum body
- Quality polished edge mirror
- 3 mirror design rear of cabinet and both sides of door simplifies your styling routine with the ability to access to your personal items and use the mirror at the same time
- · Concealed finger pull surrounds the door edge for ease of opening
- Blum self-closing hinges provide a door opening angle of 170 degrees (110 degrees with provided stop)
- Configure the interior of your cabinet to accommodate essential items of varying heights, from electric toothbrushes to your favorite fragrance, with 1/4" thick adjustable clear glass shelves that can adjust in 2-inch increments: 3 shelves for 30" H and 4 shelves for 40" H
- Salt Spray Testing ASTM Standard for 300 hours performed to test mirror quality against desilvering and degradation resulting from environmental exposure
- Cast Testing copper test (simulate whole life of product) accelerated age testing
- Secure placement: Independent lab testing of cabinet mounting to ensure that it meets the standard for safety



VITALITY® MEDICINE CABINETS

robern.com/vitality

INSTALLATION

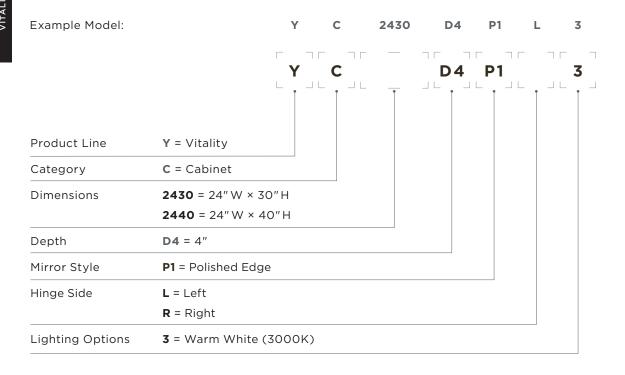
- This installation may require more than one person
- Compatible with most Triac/Phase-cut dimmers, available separately through electrical supply and home improvement centers
- · Recessed or surface-mount installation
- Cabinets include hardware for recessed installation. Surface-mount installations require the purchase of a surface-mount kit which includes the side kit as well as mounting hardware
- Recessed cabinets project 7/8" from wall and must be recessed no less than 3-3/4" deep
- Single field wire into electrical shelf front access serviceability
- MGKIT includes hardware to gang both sides of a cabinet. As a result, three cabinets can be ganged together from one MGKIT



109



VITALITY® MEDICINE CABINETS WORKSHEET



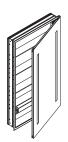




VITALITY® MEDICINE CABINETS

robern.com/vitality





MODEL	DESCRIPTION / UPGRADE OPTIONS 24"W × 30"H × 4"D (23-\/4"W × 30"H)	PRICE USD	PRICE CAD
YC2430D4P1L3	Left Hinge, 3000K	\$1,749	\$2,329
YC2430D4P1R3	Right Hinge, 3000K	\$1,749	\$2,329
	24"W×40"H×4"D (23-1/4" W×39-3/8" H)		
YC2440D4P1L3	Left Hinge, 3000K	\$2,149	\$2,849
YC2440D4P1R3	Right Hinge, 3000K	\$2,149	\$2,849

UPGRADE OPTIONS

3000K: Warm White





VITALITY® MEDICINE CABINETS

robern.com/vitality

	MODEL	DESCRIPTION / UPGRADE OPTIONS	PRICE USD	PRICE CAD
		Accessories		
		Glass Bins for all Cabinets		
	GLASSBIN5.25	3-1/4" W × 5-1/4" H × 2-1/8" D	\$54	\$69
	GLASSBIN8.5	3-¼"W × 8-½"H × 2-½"D	\$54	\$69
		Accessory Trays		
	MA-TRAY2.5	$2-\frac{1}{2}$ " W × 3" H × 1- $\frac{1}{2}$ " D, Razor/Phone Holder	\$32	\$39
	MA-TRAY3	3" W × 4-11/16" H × 1-½" D	\$32	\$39
	MA-TRAY5	5" W × 4-11/16" H × 1-½" D	\$32	\$39
		Pull-Out Magnification Mirror		
	POMM	8"W × 5-1/2"H × 2-1/2"D, 3×	\$379	\$499
		Push-to-Open Kit		
5	MPUSHKIT	³¼" W × ⁵/8" H × 3-¾" D	\$149	\$199
		Handle Kit		
	MHANDLEKIT	$^{3}\!4''$ W × 2- $^{9}\!$ 16" H × 2" D, Chrome	\$279	\$379
		Surface-Mount Kits for 30" H Cabinets		
	MSMK30D4P	4" D	*\$149	\$199
		Surface-Mount Kits for 40"H Cabinets		
	MSMK40D4P	4"D	\$349	\$449
		Surface-Mount Bottom Kits		
	MGKIT	Ganging Kit	\$87	\$129
337 337				





AVAILABLE IN THREE DISTINCTIVE FRAMING PROFILES AND SIX METAL FINISHES, MAIN LINE MEDICINE CABINETS AND MIRRORS BLEND THE WARMTH AND FAMILIARITY OF TRADITIONAL DESIGN ELEMENTS WITH STATE-OF-THE-ART FEATURES THAT ELEVATE YOUR DAILY ROUTINE.



Scan here to see the full Main Line collection

DIMENSIONS & WEIGHT

Dimensions:

- 15-3/8" x 30-1/6" (391 mm x 764 mm)
- 15-3/8" x 39-3/8" (391 mm x 1000 mm)
- 19-3/8" x 30-1/6" (492 mm x 764 mm)
- 19-3/8" x 39-3/8" (492 mm x 1000 mm)
- 23-3/4" x 30-1/6"
 (594 mm x 764 mm)
- 23-3/4" x 39-3/8" (594 mm x 1000 mm)

Depth: 4" (102 mm)

Net Weight: 36 - 60.8 lbs

CONFIGURABLE OPTIONS

- Styles: Bryn Mawr®, Merion®, Rosemont®
- Upgrade Options:
 - Standard: Slow-Close Hinges, Push-to-Open Kit
 - Electric Upgrade: Sliding Magnification Mirror, Magnetic Strip, Interior Lighting, USB Charging Ports, Electrical Outlets, Phone Holder
- Metal Finish Options: Chrome, Polished Nickel, Nickel, Brushed Bronze, Brushed Black

FEATURES & BENEFITS

- Available in three uniquely designed frame profiles: Bryn Mawr,
 Merion, Rosemont
- Included push-to-open mechanism for easy access
- Cantilever Shelves feature hidden adjustment holes for a clean and custom-built appearance
- Slow-close hinges prevent slamming, reduce wear and tear on your cabinet, and ensure a soft closure every time
- Electric Upgrade:
 - Electric Upgrade accessories designed in a complementary color to match interior and coordinates together for optimal storage and functionality solutions
 - Power when and where you need it most with PORTRAY Electric
 Upgrade, featuring two USB charging ports (total output 4.2 A, 5V)
 and one 15A, 120VAC tamper resistant outlet (2 plugs), to provide
 power for items such as electric razors and curling irons. Location of
 USB charging ports and outlet is customer configurable (left or right
 side of accessory)
 - Interior cabinet light turns on when the door is open and off when it
 is closed, making it easy to find items even when your room is dark.
 The sensor controlled, low wattage interior LED light is available with
 the PORTRAY Electric Upgrade and features a warm white (3000K)
 for a relaxing tone



robern.com/main-line

MAIN LINE MEDICINE CABINETS

- Phone holder is available on the front of the PORTRAY Electric Upgrade by providing a shelf to house the phone while plugged into the USB charging port
- Magnetic Storage area on the PORTRAY Electric Upgrade allows for convenient access to small metal implements and to simplify your daily routine with quick access. Location of magnetic storage is customer configurable (left or right side of accessory)
- PORTRAY Sliding Magnification Mirror with 5x magnification to help with those up-close details that is integrated in the door creating a seamless design that allows for ergonomic vertical adjusting. This 6-7/8" diameter round magnification mirror pivots to bring the mirror to your face for ease of use and provides additional ergonomics to allow for mirror movement without smudging the mirror (two hands needed to adjust)
- PORTRAY Quick Caddy features five (5) divided sections ideal for holding smaller items such as cotton swabs, makeup and makeup brushes creating a functional accessory that eliminates clutter inside the medicine cabinet and on countertops. This accessory holder pivots to swing outside of the cabinet for access when the medicine cabinet is closed. The bin of three (3) dividers is removable allowing you to access items anywhere and for ease of cleaning
- Constructed to operate in high humidity or damp spaces. PORTRAY Electric Upgrade is ETL Certified for damp locations to UL 1598, CSA Standard C22.2, No.

CONSTRUCTION

- Durable rust-free anodized aluminum and glass construction resists intense moisture, ensuring long-lasting beauty
- · Satin anodized aluminum body with a subtle gray interior
- Three-mirror design provides a mirror on the inside rear of the cabinet and both sides of the door - simplifying the daily routine by providing access to personal items with the use of the mirror at the same time
- Door opening angle 110 degrees: Blum 3-way adjustable soft-close concealed hinges with a built in feature to ease the door closed silently, while the self-closing concealed hinges have a spring built in that catch the door and pulls it closed to tell you that the door is closed
- Configure the interior of your cabinet to accommodate essential items
 of varying heights, from electric toothbrushes to your favorite fragrance
 with four (4) 1/4" (6 mm) thick adjustable clear glass shelves that can
 adjust in 1" (51 mm) increments
- Salt Spray Testing ASTM Standard for 300 hours performed to test mirror quality against desilvering and degradation resulting from environmental exposure
- Cass Testing copper test (simulate whole life of product) accelerated age testing

INSTALLATION

- This installation may require more than one person
- Recessed or surface-mount installation
- Cabinets include hardware for recessed installation. Surfacemount installations require the purchase of a kit which includes the side kit as well as mounting hardware.
- Recessed cabinets project 1-1/8" for Bryn Mawr, 1-3/8" for Merion, 1-3/8" for Rosemont and must be recessed no less than 3-3/4" deep
- Electric option cabinet: standard knock out for 1/2" (13mm) cable connector, wired internally front access serviceability



CABINETS



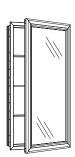
MAIN LINE MEDICINE CABINETS WORKSHEET

Example Model:		D2	С	1630	D4	вм	66	sc
		D2	C	•	D4			
Product Line	D2 = Main Line							
Category	C = Cabinet							
Dimensions	1630 = 16" W × 30 1640 = 16" W × 40 2030 = 20" W × 30	0" H 0" H						
	2040 = 20" W × 4 2430 = 24" W × 30 2440 = 24" W × 40	D" H						
Depth	D4 = 4"							
Frame Styles	BM = Bryn Mawr® ME = Merion® RM = Rosemont®							
Metal Finish	66 = Nickel 74 = Brushed Black 75 = Brushed Bron 76 = Chrome 77 = Polished Nick	ize						
Package Option	SC = Standard Off TM = Electric Upgr USB Charging Por Phone Holder and	rade (Mag ts, Electr	gnetic St ical Outl	rip, Inte lets,	erior Light	ing,		



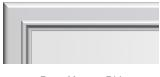
robern.com/main-line

MAIN LINE MEDICINE CABINETS






MODEL	DESCRIPTION / UPGRADE OPTIONS	PRICE USD	PRICE CAD
	16"W × 30"H × 4"D (15-¼"W × 30"H)		
D2C1630D466SC	Nickel, Slow-Close Hinges	\$1,149	\$1,529
D2C1630D474SC	Brushed Black, Slow-Close Hinges	\$1,149	\$1,529
D2C1630D475SC	Brushed Bronze, Slow-Close Hinges	\$1,149	\$1,529
D2C1630D476SC	Chrome, Slow-Close Hinges	\$1,479	\$1,979
D2C1630D477SC	Polished Nickel, Slow-Close Hinges	\$1,479	\$1,979
D2C1630D466TM	Nickel, Electric Upgrade	\$1,549	\$2,049
D2C1630D474TM	Brushed Black, Electric Upgrade	\$1,549	\$2,049
D2C1630D475TM	Brushed Bronze, Electric Upgrade	\$1,549	\$2,049
D2C1630D476TM	Chrome, Electric Upgrade	\$1,849	\$2,449
D2C1630D477TM	Polished Nickel, Electric Upgrade	\$1,849	\$2,449
	16"W × 40"H × 4"D (15-1/4" W × 39-3/8" H)		
D2C1640D466SC	Nickel, Slow-Close Hinges	\$1,479	\$1,979
D2C1640D474SC	Brushed Black, Slow-Close Hinges	\$1,479	\$1,979
D2C1640D475SC	Brushed Bronze, Slow-Close Hinges	\$1,479	\$1,979
D2C1640D476SC	Chrome, Slow-Close Hinges	\$1,779	\$2,379
D2C1640D477SC	Polished Nickel, Slow-Close Hinges	\$1,779	\$2,379
D2C1640D466TM	Nickel, Electric Upgrade	\$1,849	\$2,449
D2C1640D474TM	Brushed Black, Electric Upgrade	\$1,849	\$2,449
D2C1640D475TM	Brushed Bronze, Electric Upgrade	\$1,849	\$2,449
D2C1640D476TM	Chrome, Electric Upgrade	\$2,149	\$2,849
D2C1640D477TM	Polished Nickel, Electric Upgrade	\$2,149	\$2,849







Merion_® ME 2-%16" frame width



Rosemont_® RM 13/16" frame width

FRAME OPTIONS

Select style by inserting the frame code into the model number (__):

FEATURES

Standard Offering: Slow-Close Hinges

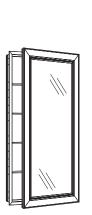
Electric Upgrade: Sliding Magnification Mirror, Magnetic Strip, Interior Lighting, USB Charging Ports, Electrical Outlets, Phone Holder





robern.com/main-line





MODEL	DESCRIPTION / UPGRADE OPTIONS	PRICE USD	PRICE CAD
	20"W × 30"H × 4"D (19-1/4"W × 30"H)		
D2C2030D466SC	Nickel, Slow-Close Hinges	\$1,279	\$1,699
D2C2030D474SC	Brushed Black, Slow-Close Hinges	\$1,279	\$1,699
D2C2030D475SC	Brushed Bronze, Slow-Close Hinges	\$1,279	\$1,699
D2C2030D476SC	Chrome, Slow-Close Hinges	\$1,599	\$2,129
D2C2030D477SC	Polished Nickel, Slow-Close Hinges	\$1,599	\$2,129
D2C2030D466TM	Nickel, Electric Upgrade	\$1,679	\$2,229
D2C2030D474TM	Brushed Black, Electric Upgrade	\$1,679	\$2,229
D2C2030D475TM	Brushed Bronze, Electric Upgrade	\$1,679	\$2,229
D2C2030D476TM	Chrome, Electric Upgrade	\$1,979	\$2,629
D2C2030D477TM	Polished Nickel, Electric Upgrade	\$1,979	\$2,629
	20"W × 40"H × 4"D (19-1/4"W × 39-3/8"H)		
D2C2040D466SC	Nickel, Slow-Close Hinges	\$1,599	\$2,129
D2C2040D474SC	Brushed Black, Slow-Close Hinges	\$1,599	\$2,129
D2C2040D475SC	Brushed Bronze, Slow-Close Hinges	\$1,599	\$2,129
D2C2040D476SC	Chrome, Slow-Close Hinges	\$1,899	\$2,529
D2C2040D477SC	Polished Nickel, Slow-Close Hinges	\$1,899	\$2,529
D2C2040D466TM	Nickel, Electric Upgrade	\$1,979	\$2,629
D2C2O4OD474TM	Brushed Black, Electric Upgrade	\$1,979	\$2,629
D2C2O4OD475TM	Brushed Bronze, Electric Upgrade	\$1,979	\$2,629
D2C2O4OD476TM	Chrome, Electric Upgrade	\$2,279	\$3,029
D2C2O4OD477TM	Polished Nickel, Electric Upgrade	\$2,279	\$3,029



Bryn Mawr_® BM 1-3/4" frame width



Merion_® ME 2-%16" frame width



Rosemont® RM 13/16" frame width

FRAME OPTIONS

Select style by inserting the frame code into the model number (__):

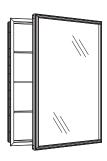
FEATURES

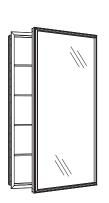
Standard Offering: Slow-Close Hinges

Electric Upgrade: Sliding Magnification Mirror, Magnetic Strip, Interior Lighting, USB Charging Ports, Electrical Outlets, Phone Holder



robern.com/main-line





24"W × 30"H × 4"D (23-1/4"W × 30"H)	
24 W ^ 30 H ^ 4 D (23-74 W ^ 30 H)	
D2C2430D466SC Nickel, Slow-Close Hinges \$1,4	79 \$1,979
D2C2430D474SC Brushed Black, Slow-Close Hinges \$1,4	79 \$1,979
D2C2430D475SC Brushed Bronze, Slow-Close Hinges \$1,4	79 \$1,979
D2C2430D476SC Chrome, Slow-Close Hinges \$1,7	79 \$2,379
D2C2430D477SC Polished Nickel, Slow-Close Hinges \$1,7	79 \$2,379
D2C2430D466TM Nickel, Electric Upgrade \$1,8	49 \$2,449
D2C2430D474TM Brushed Black, Electric Upgrade \$1,8	49 \$2,449
D2C2430D475TM Brushed Bronze, Electric Upgrade \$1,8	49 \$2,449
D2C2430D476TM Chrome, Electric Upgrade \$2,1	49 \$2,849
D2C2430D477TM Polished Nickel, Electric Upgrade \$2,3	49 \$2,849
24"W × 40"H × 4"D (23-1/4"W × 39-3/8"H)	
D2C2440D466SC Nickel, Slow-Close Hinges \$1,7	79 \$2,379
D2C2440D474SC Brushed Black, Slow-Close Hinges \$1,7	79 \$2,379
D2C2440D475SC Brushed Bronze, Slow-Close Hinges \$1,7	79 \$2,379
D2C2440D476SC Chrome, Slow-Close Hinges \$2,0	49 \$2,729
D2C2440D477SC Polished Nickel, Slow-Close Hinges \$2,0	49 \$2,729
D2C2440D466TM Nickel, Electric Upgrade \$2,3	49 \$2,849
D2C2440D474TM Brushed Black, Electric Upgrade \$2,3	49 \$2,849
D2C2440D475TM Brushed Bronze, Electric Upgrade \$2,3	49 \$2,849
D2C2440D476TM Chrome, Electric Upgrade \$2,4	29 \$3,229
D2C2440D477TM Polished Nickel, Electric Upgrade \$2,4	29 \$3,229



Bryn Mawr® BM 1-³⁄4″ frame width



Merion_® ME 2-%16" frame width



Rosemont® RM 13/16" frame width

FRAME OPTIONS

Select style by inserting the frame code into the model number (__):

FEATURES

Standard Offering: Slow-Close Hinges

Electric Upgrade: Sliding Magnification Mirror, Magnetic Strip, Interior Lighting, USB Charging Ports, Electrical Outlets, Phone Holder



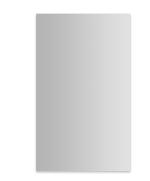


robern.com/main-line

		Accessories		
5	P2PUSHKIT	Push-to-Open Kit $3/4$ " W × $5/8$ " H × 3- $3/8$ " D	\$229	\$299
	P2ELECTRIC	PORTRAY™ Electric Upgrade 3-½"W × 4-15/16"H × 3-11/16"D	\$450	\$599
	GLASSBIN5.25 GLASSBIN8.5	Glass Bins for all Cabinets $3-\frac{1}{4}" \ W \times 5-\frac{1}{4}" \ H \times 2-\frac{1}{8}" \ D$ $3-\frac{1}{4}" \ W \times 8-\frac{1}{2}" \ H \times 2-\frac{1}{8}" \ D$	\$54 \$54	\$69 \$69
	P2SMKIT30D4P	Surface-Mount Kits for 30" H Cabinets 4" D Surface-Mount Kits for 40" H Cabinets	\$149	\$199
	P2SMKIT40D4P	4" D	\$349	\$449



R3® SERIES MEDICINE CABINETS



REVITALIZE YOUR BATHROOM WITH R³ SERIES MEDICINE CABINETS. DESIGNED TO QUICKLY AND SEAMLESSLY REPLACE OLD MEDICINE CABINETS, R³ SERIES CABINETS ARE AN EASY UPGRADE THAT WILL ELEVATE YOUR GROOMING EXPERIENCE AND PROVIDE CONVENIENT BATHROOM STORAGE.



Scan here to see the full R³ collection

DIMENSIONS & WEIGHT

Dimensions:

- 16" x 20" (406 mm x 508 mm)
- 16" x 26" (406 mm x 660 mm)
- 16" x 36" (406 mm x 914 mm)
- 20" x 26" (508 mm x 660 mm)
- 20" x 36" (508 mm x 914 mm)
- 24" x 26" (610 mm x 660 mm)
- 24" x 36" (610 mm x 914 mm)

Depth: 4-3/4" (121 mm) Net Weight: 15 - 40 lbs

CONFIGURABLE OPTIONS

Edge Type:
 Polished or Bevel Edge

FEATURES & BENEFITS

- 1/2" bevel or polished edge mirror door
- Ideal for remodeling: features
 1" (25 mm) flange to hide
 gaps, paint lines or any wall
 imperfections
- Slow-close functionality
- Cantilever Shelving: clean interior due to "hidden" shelf adjustments and off-set door hinge
- Thin door and off-set hinge allow for more storage than any cabinet of similar size

Designed to seamlessly fit in your cabinet, the optional IQ™ Digital Lock
Box features improved technology to keep your most important items
secure. With key code entry, remote access, and tamper notifications via
smartphone, you will have total control over your personal items

CONSTRUCTION

- Durable rust-free anodized aluminum and glass construction resists intense moisture, ensuring long-lasting beauty
- Satin anodized aluminum body
- 3 mirror design rear of cabinet and both sides of door
- 108-degree in-set adjustable hinge system
- Two adjustable cantilever glass shelving
- 1/4" (6 mm) thick adjustable clear glass shelves
- Low-profile laminated door design

INSTALLATION

- · Recessed or surface-mount installation
- Cabinets include hardware for recessed installation. Surface-mount installations require the purchase of a surface-mount kit which includes the side kit as well as mounting hardware
- Non-handed single door cabinets can be installed with left or right opening. Left or Right = hinge side when facing cabinet
- Recessed cabinets project 1" from wall



R3 SERIES MEDICINE CABINETS WORKSHEET

Example Model:		R	С	1620	D4	FP	1
		R	C		D4		1
Product Line	R = R ³ Series						
Category	C = Cabinet						
Dimensions	1620 = 16" W × 20'	′ H					
	1626 = 16" W × 26"	Н					
	1636 = 16" W × 36"	Н					
	2026 = 20" W × 26	5" H					
	2036 = 20" W × 36	5" H					
	2426 = 24" W × 26	" H					
	2436 = 24" W × 36	" H					
Depth	D4 = 4"						
Mirror Styles	FP = Polished Edg	е					
	FB = Bevel Edge						
Cabinet Style	1 = Single Door						





R3® SERIES MEDICINE CABINETS

robern.com/r3-series

MODEL	DESCRIPTION / UPGRADE OPTIONS	PRICE USD	PRICE CAD
	16"W × 20"H × 4"D		
RC1620D4FP1	Polished Edge, Reversible Hinge	\$399	\$529
RC1620D4FB1	Bevel Edge, Reversible Hinge	\$399	\$529
	16"W × 26"H × 4"D		
RC1626D4FP1	Polished Edge, Reversible Hinge	\$649	\$849
RC1626D4FB1	Bevel Edge, Reversible Hinge	\$649	\$849
		***	,
	16" W × 36" H × 4" D		
RC1636D4FP1	Polished Edge, Reversible Hinge	\$829	\$1,099
RC1636D4FB1	Bevel Edge, Reversible Hinge	\$829	\$1,099
	20"W × 26"H × 4"D		
RC2026D4FP1	Polished Edge, Reversible Hinge	\$779	\$1,029
RC2026D4FB1	Bevel Edge, Reversible Hinge	\$779	\$1,029
	20"W × 36"H × 4"D		
RC2036D4FP1	Polished Edge, Reversible Hinge	\$1,049	\$1,399
RC2036D4FB1	Bevel Edge, Reversible Hinge	\$1,049	\$1,399

CABINETS



robern.com/r3-series

\$54

\$69

R3 ® SERIES MEDICINE CABINETS

MODEL	DESCRIPTION / UPGRADE OPTIONS	PRICE USD	PRICE CAD
	24"W × 26"H × 4"D		
RC2426D4FP1	Polished Edge, Reversible Hinge	\$829	\$1,099
RC2426D4FB1	Bevel Edge, Reversible Hinge	\$829	\$1,099

Accessories

GLASSBIN5.25

Glass Bins for all Cabinets

3-1/4" W × 5-1/4" H × 2-1/8" D




	24"W × 36"H × 4"D		
RC2436D4FP1	Polished Edge, Reversible Hinge	\$1,149	\$1,529
RC2436D4FB1	Bevel Edge, Reversible Hinge	\$1,149	\$1,529

GLASSBIN8.5	3-1/4" W × 8-1/2" H × 2-1/6" D	\$54	\$69
	Surface-Mount Kits for 20"H Cabinets		
RSMK20D4P	4" D	\$199	\$279
	Surface-Mount Kits for 26"H Cabinets		
RSMK26D4P	4" D	\$199	\$279
	Surface-Mount Kits for 36" H Cabinets		
RSMK36D4P	4" D	\$199	\$279





PL SERIES MEDICINE CABINETS



AFFORDABLE YET LUXURIOUS, PL SERIES CABINETS
OFFER RELIABLE PERFORMANCE AND ENDURING VISUAL
APPEAL. WITH THEIR MODULAR VERSATILITY, THESE
CABINETS CAN BE GANGED OR STACKED TO MEET THE
NEEDS OF YOUR SPACE.



Scan here to see the full PL Series collection

DIMENSIONS & WEIGHT

Dimensions:

- 15-1/4" x 30" (387 mm x 762 mm)
- 15-1/4" x 39-3/8" (387 mm x 1000 mm)
- 19-1/4" x 30" (489 mm x 762 mm)
- 19-1/4" x 39-3/8" (489 mm x 1000 mm)
- 23-1/4" x 30" (591 mm x 762 mm)
- 23-1/4" x 39-3/8" (591 mm x 1000 mm)
- 30" x 30" (762 mm x 762 mm)
- 36" x 30" (914 mm x 762 mm)

Depth: 4" (102 mm)

Net Weight: 29.50 - 66.5 lbs

CONFIGURABLE OPTIONS

- Edge Type:
 Polished Edge or Bevel Edge;
 Three Door is Bevel Edge only
- Hinge Side:
 Reversible, Left or Right
- Upgrade Options:
 No Upgrade, Electric Upgrade

FEATURES & BENEFITS

- Door styles: Single Door*
- 1/2" bevel or polished edge mirror door
- Electric option includes one 15A, 120VAC outlet (2 plugs); three door cabinet outlet located in the left compartment
- Cabinets can be ganged horizontally or vertically, offering semi-custom configurations
- · Pair with modular lighting for a coordinated look
- Constructed to operate in high humidity or damp spaces. ETL/UL Certified for damp locations to UL 962, CSA Standard C22.2 No. 68

CONSTRUCTION

- Durable rust-free anodized aluminum and glass construction resists intense moisture, ensuring long-lasting beauty
- · Satin anodized aluminum body
- Quiet close Safeseal[™] Gasket with sealed corners on cabinet body
- 3 mirror design rear of cabinet and both sides of door
- · Concealed finger pull-door edge
- Door opening angle 170 degrees (110 with provided stop):
 Blum self-closing hinges (3 door cabinets open 100 degrees)
- 3-way adjustable concealed hinge system
- Adjustable shelving at 2" (51 mm) increments: 3 shelves for 30" H, 4 shelves for 40" H
- 1/4" (6 mm) thick adjustable clear glass shelves
- All 30" and 36" W cabinets have three bevel edge doors





robern.com/pl-series

PL SERIES MEDICINE CABINETS

INSTALLATION

- Recessed or surface-mount installation
- Cabinets include hardware for recessed installation. Surface-mount installations require the purchase of a surface-mount kit which includes the side kit as well as mounting hardware.
- Recessed cabinets project 7/8" from wall and must be recessed no less than 3-3/4" deep
- Reversible hinge door cabinets can be installed with left or right opening. Left or Right = hinge side when facing cabinet.
- IQ Digital Lock Box cannot be used with Three Door Cabinets
- PLGKIT includes hardware to gang both sides of a cabinet. As a result, three cabinets can be ganged together from one PLGKIT.





PL SERIES MEDICINE CABINETS WORKSHEET

B L E	G I	1630	М	PL	Example Model:
	G	- <u>-</u>	M	PL	
				_ Series	Product Line
				binet	Category
				16"W × 30"H	Dimensions
				16" W × 40" H	
				: 20" W × 30" H	
				= 20" W × 40" H	
				: 24" W × 30" H	
				= 24" W × 40" H	
				ssic Gray	Interior Color
	oace	vith no sp	blank	ished Edge — leave	Mirror Styles
				vel Edge	
space	blank with no) — leave l	nt Hinge	versible (Left or Rig	Hinge Side
				t	
				ıht	
	ce	h no spac	lank wi	Upgrade — leave b	Upgrade Options
Ports)	SB Charging F	utlets, US	ctrical C	ctric Upgrade (Ele	
	1640 = 16" W × 40" H 2030 = 20" W × 30" H 2040 = 20" W × 40" H 2430 = 24" W × 30" H 2440 = 24" W × 40" H G = Classic Gray = Polished Edge — leave blank with no space B = Bevel Edge = Reversible (Left or Right Hinge) — leave blank with no space L = Left R = Right = No Upgrade — leave blank with no space				



CABINETS



robern.com/pl-series

PL SERIES MEDICINE CABINETS

MODEL	DESCRIPTION / UPGRADE OPTIONS PRICE USD	PRICE CAD
	16"W×30"H×4"D (15-1/4"W×30"H)	
PLM1630G	Polished Edge, Reversible Hinge \$799	\$1,049
PLM1630GB	Bevel Edge, Reversible Hinge \$799	\$1,049
PLM1630GLE	Polished Edge, Left Hinge, Electric \$1,329	\$1,779
PLM1630GRE	Polished Edge, Right Hinge, Electric \$1,329	\$1,779
PLM1630GBL	E Bevel Edge, Left Hinge, Electric \$1,329	\$1,779
PLM1630GBF	RE Bevel Edge, Right Hinge, Electric \$1,329	\$1,779
	16"W×40"H×4"D (15-1⁄4"W×39-₹6"H)	
PLM1640G	Polished Edge, Reversible Hinge \$1,029	\$1,379
PLM1640GB	Bevel Edge, Reversible Hinge \$1,029	\$1,379
PLM1640GLE	Polished Edge, Left Hinge, Electric \$1,449	\$1,929
PLM1640GRE	Polished Edge, Right Hinge, Electric \$1,449	\$1,929
PLM1640GBL	LE Bevel Edge, Left Hinge, Electric \$1,449	\$1,929
PLM1640GBF	RE Bevel Edge, Right Hinge, Electric \$1,449	\$1,929
	20"W × 30"H × 4"D (19-1/4"W × 30"H)	
PLM2030G	Polished Edge, Reversible Hinge \$899	\$1,199
PLM2030GB	Bevel Edge, Reversible Hinge \$899	\$1,199
PLM2030GLE	E Polished Edge, Left Hinge, Electric \$1,399	\$1,849
PLM2030GR	E Polished Edge, Right Hinge, Electric \$1,399	\$1,849
PLM2030GB	LE Bevel Edge, Left Hinge, Electric \$1,399	\$1,849
PLM2030GB	RE Bevel Edge, Right Hinge, Electric \$1,399	\$1,849
	20"W × 40"H × 4"D (19-1/4"W × 39-3/8"H)	
PLM2040G	Polished Edge, Reversible Hinge \$1,099	\$1,449
PLM2040GB	Bevel Edge, Reversible Hinge \$1,099	\$1,449
PLM2040GLI	E Polished Edge, Left Hinge, Electric \$1,499	\$1,999
PLM2040GR	E Polished Edge, Right Hinge, Electric \$1,499	\$1,999
PLM2040GB	LE Bevel Edge, Left Hinge, Electric \$1,499	\$1,999
PLM2040GB	RE Bevel Edge, Right Hinge, Electric \$1,499	\$1,999
	24"W × 30"H × 4"D (23-1/4"W × 30"H)	
PLM2430G	Polished Edge, Reversible Hinge \$1,029	\$1,379
PLM2430GB	Bevel Edge, Reversible Hinge \$1,029	\$1,379
PLM2430GLE		\$1,929
PLM2430GRI		\$1,929
PLM2430GBI		\$1,929
B		

Bevel Edge, Right Hinge, Electric

UPGRADE OPTIONS

Electric Upgrade: Electrical Outlets

PLM2430GBRE

continued on next page »

\$1,449

\$1,929





PL SERIES MEDICINE CABINETS

robern.com/pl-series

	MODEL	DESCRIPTION / UPGRADE OPTIONS	PRICE USD	PRICE CAD
K		24"W × 40"H × 4"D (23-1/4" W × 39-3/8" H)		
	PLM2440G	Polished Edge, Reversible Hinge	\$1,149	\$1,529
	PLM2440GB	Bevel Edge, Reversible Hinge	\$1,149	\$1,529
	PLM2440GLE	Polished Edge, Left Hinge, Electric	\$1,549	\$2,049
	PLM2440GRE	Polished Edge, Right Hinge, Electric	\$1,549	\$2,049
	PLM2440GBLE	Bevel Edge, Left Hinge, Electric	\$1,549	\$2,049
	PLM2440GBRE	Bevel Edge, Right Hinge, Electric	\$1,549	\$2,049
		Accessories		
_		Glass Bins for all Cabinets		
	GLASSBIN5.25	3-1/4" W × 5-1/4" H × 2-1/8" D	\$54	\$69
	GLASSBIN8.5	3-1/4" W × 8-1/2" H × 2-1/8" D	\$54	\$69
•				
		Pull-Out Magnification Mirror		
	POMM	8"W × 5-1/2"H × 2-1/2"D, 3×	\$379	\$499
		Push-to-Open Kit		
5	MPUSHKIT	¾″ W × 5/8″ H × 3-3/8″ D	\$149	\$199
		Handle Kit		
	MHANDLEKIT	³ / ₄ " W × 2- ⁹ /16" H × 2" D, Chrome	\$279	\$379
		Surface-Mount Kits for 30"H Cabinets		
	PLSMK30D4P	4" D	\$199	\$279
		Surface-Mount Kits for 40"H Cabinets		
	PLSMK40D4P	4" D	\$349	\$449
	PLGKIT	Ganging Kit	\$87	\$129

UPGRADE OPTIONS

Electric Upgrade: Electrical Outlets

NOTES



NICHES







NICHES: COV™ ILLUMINATED* NICHE



BUILT TO NEST INTO YOUR WALL, COV IS OUR ILLUMINATED NICHE THAT ALLOWS YOU TO CURATE YOUR BELONGINGS ON DISPLAY—LIKE A MUSEUM OF ONLY YOUR FAVORITE THINGS. WHETHER USED AS A CHARGING STATION OR OPEN STORAGE, COV OFFERS ENDLESS DESIGN APPLICATIONS - WHETHER WITHIN THE STYLING SPACE OR ANYWHERE THROUGHOUT THE HOME.

DIMENSIONS AND WEIGHT

Dimensions (W x H x D):

- 22-½" x 8-5%" (571.5 mm x 219 mm)
- Depth: 4" (102 mm)
- Net Weight: 26 lbs

CONFIGURABLE OPTIONS

- Standard: Interior Illumination
- Charging: Interior Illumination, USB Charging Ports, and Electrical Outlets
- Metal Finish Options: Chrome, Matte Black, Matte White

FEATURES & BENEFITS

- Charging version includes two electrical outlets and two USB ports
 (A&C) to conveniently charge devices like cell phones or digital watches
- Full illumination of niche interior including top illumination paired with glowing frosted glass shelf for soft and dramatic accent lighting
- Integrated light dimmer recessed in product with on/off and dimming
- Install as a standalone niche or integrated within a modular Robern application with compatible products
- Compatible cabinets (24 width only): AiO Reserve, Presence (FP only), and MR Series (E2/E4 only)
- Ideal for ADA applications
- Constructed to operate in high humidity or damp spaces. ETL Certified for damp locations to UL 962, (Not rated for wet applications or environments such as shower enclosures)
- CSA Standard C22.2. No. 68

CONSTRUCTION

- Rust free stainless steel construction
- Salt Spray Testing (ASTM Standard) for 300 hours to ensure durability
- Cass Testing copper test (simulate whole life of product) accelerated age testing

INSTALLATION

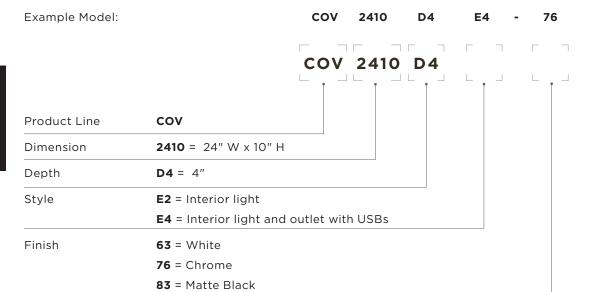
- This installation may require more than one person
- COV can be installed alone as a recessed application. Modular recessed or surface mount installation options with compatible products - see
 COV advanced installation guide or spec sheets for details.
- COV includes hardware for recessed installation. See COV Advanced Installation instructions for details for other installations
- Recessed COV project $\frac{5}{16}$ " from wall and must be recessed no less than $3-\frac{3}{4}$ "





NICHES WORKSHEET

robern.com/craft-series







NICHES: COV™ ILLUNIATED NICHE


	MODEL	DESCRIPTION / UPGRADE OPTIONS	PRICE USD	PRICE CAD
		24"W × 10"H × 4"D (23-1/4"W × 10"H)		
	COV2410D4E2-76	Chrome, Glow	\$1,229	\$1,629
	COV2410D4E2-83	Matte Black, Glow	\$1,229	\$1,629
	COV2410D4E2-63	Matte White, Glow	\$1,229	\$1,629
	COV2410D4E4-76	Chrome, Charging + Glow	\$1,499	\$1,999
	COV2410D4E4-83	Matte Black, Charging + Glow	\$1,499	\$1,999
	COV2410D4E4-63	Matte White, Charging + Glow	\$1,499	\$1,999
4				
_	MODEL	DESCRIPTION / UPGRADE OPTIONS	PRICE USD	PRICE CAD
		Surface-Mount Kit		
	P2SMKIT40D4P	40"H x 4"D	\$349	\$449
7		Ganging Kits		
	P2RMGKIT	For 40" H Cabinets	\$87	\$129
	P2SMEXTENDKIT	Extension Kit for > 72" W	\$149	\$199
, N		Multiple Cabinet Surface-Mount and Ganging Kits`		
	P2SM-GKIT40D4P	40" H × 4" D	\$449	\$599



LIGHTING

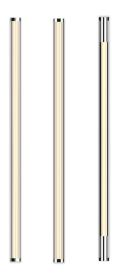


LIGHTING




INLINE 2.0 see pgs.140-146 modular starting at \$1,179 sconce starting at \$1,029





TENOR™ see pgs.152-161 modular starting at \$849 sconce starting at \$729



VESPER® see pgs. 162-167 starting at \$499*



LIGHTING PRODUCT COMPARISON GUIDE

COLLECTIONS	INLINE 2.0	PROFILES®	TEN O R _{TH}	VESPER®
WIDTH				
1-3/8"			•	•
2-3/4"				•
3-1/2"	•	•		
5"		•		
HEIGHT				
30"	•	•	•	•
36"	•		•	•
40"	•	•	•	•
48"	•			
ТҮРЕ				
Sconce	•		•	
Modular	•	•	•	•
STYLES				
Frameless	•			•
Framed		•	•	
Decorative			•	
COLOR TEMPERATURE				
Warm White (2700K)		•		
Warm White (3000K)	•		•	•
Cool White (4000K)		•		
Dimmable LED via Third Party Control	•	•	•	•
Tunable LED via SWAY™ Control (2700K-5600K)	•		•	
Variable LED via Third Party Control (2700K-5600K and 3000K-4000K options)		•		



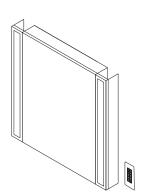
LIGHTING PRODUCT COMPARISON GUIDE

COLLECTIONS	INLINE 2.0	PROFILES®	TENOR _{TM}	VESPER。
METAL FINISHES				
Chrome		•		Endcaps
Polished Nickel		•		Endcaps
Brass				Endcaps
Matte Black		•		Endcaps
INSTALLATION TYPE				
Recessed	•	•	•	•
Semi-Recessed	•	•	•	•
Surface-Mount	•	•	•	•
Sold As	Each	Each	Each	Pair/Each**
PAIRS WITH (MODULAR)				
M Series Reserve Cabinets	•		•	•
M Series Cabinets	•		•	•
PL PORTRAY Cabinets	•		•	•
Profiles Cabinets		•		
PL Series Cabinets	•		•	•
Profiles Mirrors		•		
Modular Mirrors		•		
CERTIFICATIONS & CODE COMPLIANCE				
UL/ETL	•	•	•	•
ADD-ON ACCESSORIES				
Ganging Kit	•	•	•	•
Side Kits	•	•	•	•
LEAD TIME				
2 Weeks	•		•	

^{*}Pair for Edgeline, each for Midline and Outline



LIGHTING GANGING REFERENCE



LIGHT / CABINET / LIGHT

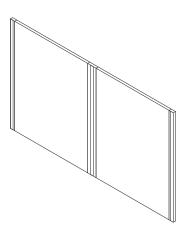
- (2) InLine 2.0 Modular Lighting MLC30IKSSVC
- (1) M Series Cabinet: MC2430D4FPLE4
- (1) SWAY Light Control SWAY

Recessed Installation Kit

No Additional Kits Needed

Surface-Mount Installation Kit (shown)

(2) Side Kits: MSMK30D4P



LIGHT / CABINET / LIGHT / CABINET / LIGHT

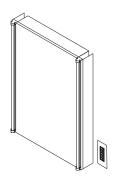
- (1) Vesper Lighting (Edgeline): GLA30ELPS3D
- (1) Vesper Lighting (Midline): GLB30MLSS3D
- (2) PL PORTRAY Cabinets: P2C2430D4FPFT

Recessed Installation Kit (shown)

(1) Ganging Kit: P2RMGKIT

Surface-Mount Installation Kit

(2) Surface-Mount and Ganging Kits: P2SM-GKIT30D4P



LIGHT / CABINET / LIGHT

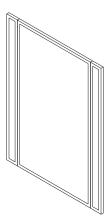
- (2) Tenor Lighting (Diamond): JLA30DKSCVC86
- (1) M Series Reserve Cabinet: MR2030D4FPE4L
- (1) SWAY Control: SWAY

Recessed Installation Kit

No Additional Kits Needed

Surface-Mount Installation Kit (shown)

(2) Side Kits: P2SMKIT30D4P



LIGHT / CABINET / LIGHT

- (2) Profiles Lighting: PL3.540TLSC76DV
- (1) Profiles Cabinet: PC2440D4TLE76

Recessed Installation Kit (shown)

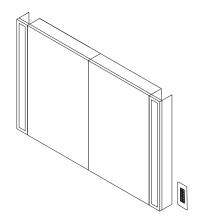
No Additional Kits Needed

Surface-Mount Installation Kit

(2) Side Kits: MSMK40D4P



LIGHTING GANGING REFERENCE



LIGHT / CABINET / CABINET / LIGHT

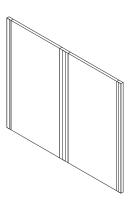
- (2) InLine 2.0 Modular Lighting MLC30IKSSVC
- (2) PL Series Cabinets: PLM2030G
- (1) SWAY Light Control SWAY

Recessed Installation Kit

(1) Ganging Kit: PLGKIT

Surface-Mount Installation Kit (shown)

(1) Ganging Kit: PLGKIT, (2) Side Kits: PLSMK30D4P



LIGHT / CABINET / LIGHT / CABINET / LIGHT

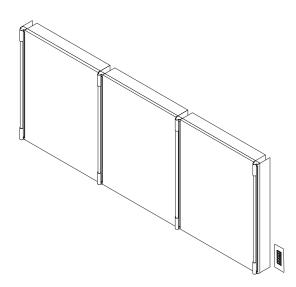
- (1) Vesper Lighting (Edgeline): GLA30ELPS3D
- (1) Vesper Lighting (Midline): GLB30MLSS3D
- (2) M Series Cabinets MC1630D4FPLE4

Recessed Installation Kit (shown)

(1) Ganging Kit: MGKIT

Surface-Mount Installation Kit

(1) Ganging Kit: MGKIT, (2) Side Kits: MSMK30D4P



LIGHT / CABINET / LIGHT / CABINET / LIGHT / CABINET / LIGHT

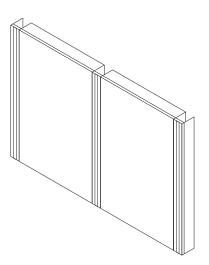
- (4) Tenor Lighting (Round): JLA30RKSCVC77
- (2) M Series Reserve Cabinets: MR2430D4FPE2
- (1) PL PORTRAY Cabinet: P2C2430D4FPFT
- (1) SWAY Control: SWAY

Recessed Installation Kit

(1) Ganging Kit: P2RMGKIT

Surface-Mount Installation Kit (shown)

- (2) Surface-Mount and Ganging Kits: P2SM-GKIT30D4P
- (1) Extender Ganging Kit: P2SMEXTENDKIT



LIGHT / CABINET / LIGHT / CABINET / LIGHT

- (3) Vesper Lighting (Outline): GLB36ULSS3D
- (2) PL PORTRAY Cabinets: P2C2436D4FPFT

Recessed Installation Kit

(1) Ganging Kit: P2RMGKIT

Surface-Mount Installation Kit (shown)

(2) Surface-Mount and Ganging Kits: P2SM-GKIT36D4P



INLINE 2.0 LIGHTING

AVAILABLE IN MODULAR AND SCONCE OPTIONS, INLINE 2.0 LIGHTING ADDS MODERN ELEGANCE TO YOUR DESIGN. PERFECTLY ILLUMINATE ANY TASK WITH DIMMABLE LED LIGHTING AND OUR STATE-OF-THE-ART TUNABLE LIGHTING OPTION.



Scan here to see the full InLine 2.0 collection

DIMENSIONS & WEIGHT

Dimensions (W × H):

- 3-1/2" × 30" (89 mm × 762 mm)
- 3-1/2" × 36" (89 mm × 914 mm)
- 3-½" × 39-¾" (89 mm × 1000 mm)
- 3-1/2" × 48" (89 mm × 1219 mm)

Depth:

- Modular: 4-5/8" (117 mm) surface-mount, 15/16" (24 mm) recessed
- Sconce: 1-1/4" (32 mm) surface-mount

Net Weight: 10 - 15 lbs.

CONFIGURABLE OPTIONS

- Type: Modular Lighting,
 Sconce Lighting
- Upgrade Options: Dimmable:
 Dimming to 5%, 3000K;
 Tunable: Dimming to 5%,
 Color Temperature Tuning
 2700K 5600K (requires
 SWAY™ Control, sold separately)

FEATURES & BENEFITS

- Modular lighting has a seamless and flush aesthetic that can be ganged with medicine cabinets
- Sconce design can add precision lighting to the bathroom or enhance any space with an artistic lighting display
- Sconce installation offers incredible design versatility add task lighting to the bathroom, highlight an architectural feature, or add a touch of artistry anywhere in the home
- Dimmable LEDs add ambiance that can be used as a night light allowing for wayfinding at night and safe trips to the bathroom
- InLine Dimmable Lighting is compatible with most standard residential dimmers; InLine Tunable Lighting utilizes the SWAY Control for full control over dimming and color tuning
- InLine Dimmable provides warm, relaxing tones (3000K) that replicate indoor lighting; InLine Tunable lets you fine-tune your color temperature between warm white (2700K) and bright white (5600K) with the use of the SWAY Control (required)
- Light direction and output eliminate dark shadows, provides bright even lighting and rich, saturated tone in your reflection
- Remarkably accurate color rendering with a CRI value of 90+ and R9
 of 50+. An R9 value of 50+ in conjunction with a CRI of 90+ is needed
 to accurately render colors, bring out skin tones and accurately match
 makeup to skin tone
- Lighting has been tested and certified to California Title 24 standards and meets JA8 2016 requirements
- Will operate in high humidity or damp spaces. ETL certified to UL 8750 CSA Standard C22.2 No. 250.13



INLINE 2.0 LIGHTING

robern.com/inline

CONSTRUCTION

- Durable rust-free anodized aluminum and glass construction resists intense moisture, ensuring long-lasting beauty
- Satin anodized aluminum body
- Front frosted glass lens
- Quality glass diffuser for consistent light output, reducing eye strain with no dark/hot spots
- Fully encased lighting construction eliminating exposed LEDs and electrical components

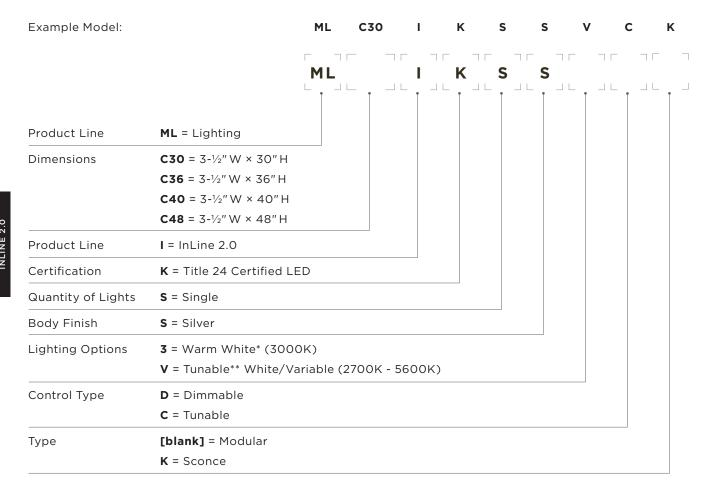
INSTALLATION

- This installation may require more than one person
- Sold as a single unit (not as pairs)
- Modular lighting adds 3-1/2" per light to the overall rough-in width
- Modular light fixture comes with ganging hardware to mount to one side of a cabinet. Ganging kit is required when ganging more than one cabinet
- Modular lighting can be surface-mounted with 4" depth (D4) and
 6" depth (D6) cabinets (D4 and D6 surface-mount kit required). Can be semi-recessed with 6" (D6) cabinets (D6 semi-recessed kit required) and fully recessed with 4" depth (D4) and 6" depth (D6) cabinets
- Modular lighting ease of installation: build the modular lighting and cabinet configuration prior to placing in the wall using keyhole installation brackets and quick plug-in wire connectors, making installation a cinch
- Sconce ease of installation: no cabinet required, mounts easily to the wall
- Sconce orientation: portrait
- 6' Cat. 5 cable included for connection to SWAY Control or additional InLine lighting (if using InLine Tunable Lighting)
- InLine Dimmable operates on 120VAC 102.6W 60Hz per fixture;
 InLine Tunable operates on 120VAC 68.4W 60Hz per fixture
- Wired internally front access serviceability
- Recommended dimmer for fixture (dimmable model only): Lutron
 C.L Dimmers or Caseta Wireless. This dimmer has a full range control,
 low light adjustment, stops flickering and last setting memory
- InLine Tunable requires SWAY Control (sold separately) and a decora wall plate



INLINE 2.0 LIGHTING WORKSHEET

robern.com/inline



Notes: *Warm White lighting option available in Dimmable only.

^{**}Tunable White lighting option available in Tunable only.

INLINE 2.0 MODULAR LIGHTING

robern.com/inline

	MODEL	DESCRIPTION / UPGRADE OPTIONS	PRICE USD	PRICE CAD
		InLine 2.0 Modular Lighting		
		$3-\frac{1}{2}$ "W × 30 "H x $\frac{15}{16}$ " recessed (4- $\frac{5}{8}$ " surface	mount)	
	MLC30IKSS3D	Dimmable: Dimming to 5%, 3000K	\$1,179	\$1,579
_	MLC30IKSSVC	Tunable: Dimming to 5%, Color Temperature Tuning 2700K - 5600K*	\$1,349	\$1,799
		$3-\frac{1}{2}$ "W × 36 "H x $\frac{15}{16}$ " recessed (4- $\frac{5}{8}$ " surface-	mount)	
	MLC36IKSS3D	Dimmable: Dimming to 5%, 3000K	\$1,249	\$1,649
	MLC36IKSSVC	Tunable: Dimming to 5%, Color Temperature Tuning 2700K - 5600K*	\$1,449	\$1,929
		$3-\frac{1}{2}$ " W × 40" H x $\frac{15}{16}$ " recessed (4- $\frac{5}{8}$ " surface	-mount)	
	MLC40IKSS3D	Dimmable: Dimming to 5%, 3000K	\$1,299	\$1,729
	MLC40IKSSVC	Tunable: Dimming to 5%, Color Temperature Tuning 2700K - 5600K*	\$1,599	\$2,129
		$3-\frac{1}{2}$ " W × 48" H x $\frac{15}{16}$ " recessed (4- $\frac{5}{16}$ " surface-	mount)	
	MLC48IKSS3D	Dimmable: Dimming to 5%, 3000K	\$1,379	\$1,829
	MLC48IKSSVC	Tunable: Dimming to 5%, Color Temperature Tuning 2700K - 5600K*	\$1,849	\$2,449

	Wall Control		
SWAY	SWAY™ Control for Tuning and Dimming (requires a decora wall plate - not included)	\$189	\$249

Accessories for Inline 2.0 Modular Lighting





INLINE 2.0 MODULAR LIGHTING

robern.com/inline

MODEL	DESCRIPTION / UPGRADE OPTIONS	PRICE USD	PRICE CAD
	Accessories for Inline 2.0 Modular Lighting Only		
	Ganging Kits		
MGKIT	For M Series 30" and 40" H Cabinets	\$87	\$129
P2RMGKIT	For M Series Reserve™ and PL PORTRAY™ 20", 26", 30", 36", 40" and 48" H Cabinets	\$87	\$129
P2SMEXTENDKIT	Extension Kit for > 72" W For M Series Reserve and PL PORTRAY	\$149	\$199
PLGKIT	For PL Series Cabinets	\$149	\$199
	Surface-Mount Kits for 30" H Cabinets		
MSMK30D4P	4" D, For M Series Cabinets	\$149	\$199
P2SMKIT30D4P	4" D, For M Series Reserve and PL PORTRAY Cabinets	\$149	\$199
P2SM-GKIT30D4P	30" H × 4" D, +Ganging Kit, For M Series Reserve and PL PORTRAY Cabinets	\$329	\$429
MSMK30D6P	6"D, For M Series Cabinets	\$279	\$379
P2SMKIT30D6P	6"D, For M Series Reserve Cabinets	\$279	\$379
P2SM-GKIT30D6P	30" H × 6"D, +Ganging Kit, For M Series Reserve Cabinets	\$379	\$499
	Surface-Mount Kits for 36" H Cabinets		
P2SMKIT36D4P	4" D, For M Series Reserve and PL PORTRAY Cabinets	\$349	\$449
P2SM-GKIT36D4P	36" H × 4"D, +Ganging Kit, For M Series Reserve and PL PORTRAY Cabinets	\$449	\$599
P2SMKIT36D6P	6" D, For M Series Reserve Cabinets	\$429	\$579
P2SM-GKIT36D6P	36" H × 6" D, +Ganging Kit, For M Series Reserve Cabinets	\$499	\$649
	Surface-Mount Kits for 40"H Cabinets		
MSMK40D4P	4" D, For M Series Cabinets	\$349	\$449
P2SMKIT40D4P	4"D, For M Series Reserve and PL PORTRAY Cabinets	\$349	\$449
P2SM-GKIT40D4P	40" H × 4"D, +Ganging Kit, For M Series Reserve and PL PORTRAY Cabinets	\$449	\$599
MSMK40D6P	6" D, For M Series Cabinets	\$479	\$629
P2SMKIT40D6P	6" D, For M Series Reserve Cabinets	\$429	\$579
P2SM-GKIT40D6P	40"H × 6"D, +Ganging Kit, For M Series Reserve Cabinets	\$499	\$649
	Surface-Mount Kits for 48"H Cabinets		
MSMK48D4P	4" D, For Profiles	\$479	\$629
P2SMKIT48D4P	4" D, For M Series Reserve	\$429	\$579
P2SM-GKIT48D4P	48" H × 4" D, +Ganging Kit, For M Series Reserve Cabinets	\$529	\$699
P2SMKIT48D6P	6" D, For M Series Reserve	\$499	\$649

INLINE 2.0 MODULAR LIGHTING

	MODEL P2SM-GKIT48D6P	DESCRIPTION / UPGRADE OPTIONS 48" H × 6"D, +Ganging Kit, For M Series Reserve Cabinets Semi-Recessed Kits for 30" H Cabinets	PRICE USD \$599	PRICE CAD \$799
	MSMK30D6SRP	6" D, For M Series Cabinets	\$149	\$199
	P2SMKIT30D6SRP	6" D, For M Series Reserve Cabinets	\$279	\$379
	P2SM-GKIT30D6SR	30"H x 6"D, +Ganging Kit, For M Series Reserve Cabinets	\$379	\$499
Λ		Semi-Recessed Kits for 36"H Cabinets		
	P2SMKIT36D6SRP	6" D, For M Series Reserve Cabinets	\$429	\$579
	P2SM-GKIT36D6SR	36" H x 6"D, +Ganging Kit, For M Series Reserve Cabinets	\$499	\$649
		Semi-Recessed Kits for 40"H Cabinets		
	MSMK40D6SRP	6"D, For M Series Cabinets	\$349	\$449
	P2SMKIT40D6SRP	6" D, For M Series Reserve Cabinets	\$429	\$579
	P2SM-GKIT40D6SR	40" H x 6" D, +Ganging Kit, For M Series Reserve Cabinets	\$499	\$649
		Semi-Recessed Kits for 48"H Cabinets		
	P2SMKIT48D6SRP	6" D, For M Series Reserve Cabinets	\$499	\$649
	P2SM-GKIT48D6SR	48" H × 6"D, +Ganging Kit, For M Series Reserve Cabinets	\$599	\$799



robern.com/inline

INLINE 2.0 SCONCE LIGHTING

		MODEL	DESCRIPTION / UPGRADE OPTIONS	PRICE USD	PRICE CAD
			InLine 2.0 Sconce		
			$3-\frac{1}{2}$ " W × 30" H x 1- $\frac{1}{4}$ " surface-mount		
		MLC30IKSS3DK	Dimmable: Dimming to 5%, 3000K	\$1,029	\$1,379
	_	MLC30IKSSVCK	Tunable: Dimming to 5%, Color Temperature Tuning 2700K - 5600K*	\$1,079	\$1,429
			3-1/2" W × 36" H x 1-1/4" surface-mount		
		MLC36IKSS3DK	Dimmable: Dimming to 5%, 3000K	\$1,079	\$1,429
		MLC36IKSSVCK	Tunable: Dimming to 5%, Color Temperature Tuning 2700K - 5600K*	\$1,049	\$1,399
		3-1/2" W × 40" H x 1-1/4" surface-mount			
		MLC40IKSS3DK	Dimmable: Dimming to 5%, 3000K	\$1,079	\$1,429
		MLC40IKSSVCK	Tunable: Dimming to 5%, Color Temperature Tuning 2700K - 5600K*	\$1,249	\$1,649
	7		3-1/2" W × 48" H x 1-1/4" surface-mount		
		MLC48IKSS3DK	Dimmable: Dimming to 5%, 3000K	\$1,129	\$1,499
		MLC48IKSSVCK	Tunable: Dimming to 5%, Color Temperature Tuning 2700K - 5600K*	\$1,499	\$1,999
			Accessories for Inline 2.0 Sconce Lighting		
			Wall Control		
	♠ ·♠ ·♠ ·	SWAY	SWAY™ Control for Tuning and Dimming (requires a decora wall plate - not included)	\$189	\$249
	<u>⊹</u> .				

^{*}Requires SWAY Control, sold separately; see Accessories section.

PROFILES® LIGHTING





Scan here to see the full Profiles collection

DIMENSIONS AND WEIGHT

Dimensions (W × H):

- 3-1/2" × 30" (89 mm × 762 mm)
- 3-½" × 39-¾" (89 mm × 1000 mm)
- 5" × 30" (127 mm × 762 mm)
- 5" × 39-3/8" (127 mm × 1000 mm)

Depth: 4-5%" (117 mm) surface-mount, 7%" (22 mm)

when recessed

Net Weight: 10 - 15 lbs.

CONFIGURABLE OPTIONS

- Metal Frame Finish: Chrome,
 Polished Nickel, Matte Black
- Lighting Options: Warm White (2700K), Cool White (4000K), Variable (2700K - 5600K)

FEATURES & BENEFITS

- Create a coordinated ensemble by pairing with Profiles Medicine Cabinets, Profiles Mirrors and Profiles Vanities
- Match all fixtures in your styling space with Profiles metal frame finishes for coordinated look: Chrome, Polished Nickel, Matte Black

- Modular lighting can be ganged with Profiles Medicine Cabinets and Profiles Mirrors
- Choose between warm, relaxing tones (2700K) that replicate indoor lighting and cool, invigorating tones (4000K), which simulate bright daylight or choose variable lighting that lets you fine-tune your color temperature between warm white (2700K) and bright white (5600K) with the use of dimmers
- Remarkably accurate color rendering with a CRI value of 90+ and R9 of 50+, so you can see your truest reflection
- Light direction and output eliminate dark shadows, provides bright even task lighting and rich, saturated tone in your reflection
- Dimmable LED task lighting to 1% lets you select the ideal brightness for any task, using a standard residential dimmer that works with your home's existing wiring
- Constructed to operate in high humidity or damp spaces. ETL/UL Certified for damp locations to UL 1598 CSA Standard C22.2 No. 250.0

CONSTRUCTION

- Durable rust-free anodized aluminum and glass construction resists intense moisture, ensuring long-lasting beauty
- Satin anodized aluminum back frame
- Front frosted glass lens
- Internal light diffuser evenly distributes light





robern.com/profiles

PROFILES® LIGHTING

INSTALLATION

- This installation may require more than one person
- Sold as a single unit (not as pairs)
- Fixture adds 3-½" or 5" per light to the overall rough-in width
- Can be recessed or surface-mount with 4" depth (D4) cabinets
 (D4 surface-mount kit required) and fully recessed with 6" depth
 (D6) cabinets
- Ganging kit required if used to mount with multiple cabinets light comes with ganging hardware on one side
- Operates on 120VAC and 0.5A (2700K/4000K) or 1.0A (variable) per fixture
- Glass lens plane sits flush when paired with a Profiles Medicine Cabinet and Mirror (the mirror when used with ganging kit)
- Wired internally front access serviceability
- Recommended dimmer for Profile fixture: Lutron Diva ELV Dimmer (Model DVELV300P) or Caseta Wireless ELV Dimmer (Model PD5NE).
 These dimmers have full range control, low light adjustment, stop flickering and last setting memory



PROFILES® LIGHTING WORKSHEET

robern.com/profiles

Example Model:	P	L	3.5	30	Т	L	S	С	76	D	3
	P		¬		T	L	S	C		D	
Product Line	P = Profiles										
Category	L = Lighting										
Dimensions	3.530 = 3-½" W × 30" 3.540 = 3-½" W × 40" 5.030 = 5" W × 30" H 5.040 = 5" W × 40" H										
Frame Width	T = 3/4"										
Light Type	L = LED				_						
Color	S = Silver										
Lens Type	C = Clear										
Finishes	76 = Chrome77 = Polished Nickel83 = Matte Black										
Dimmable	D = Dimmable										
Lighting Options	3 = Warm White (270 4 = Cool White (4000 V = Variable (3000K)K)	OK)								





PROFILES® LIGHTING

robern.com/profiles









MODEL	DESCRIPTION / UPGRADE OPTIONS	PRICE USD	PRICE CAD
	3-½"W × 30"H × 4-5%"D		
PL3.530TLSC76D3	Chrome, 2700K (shown)	\$1,479	\$1,979
PL3.530TLSC76D4	Chrome, 4000K	\$1,479	\$1,979
PL3.530TLSC77D3	Polished Nickel, 2700K	\$1,479	\$1,979
PL3.530TLSC77D4	Polished Nickel, 4000K	\$1,479	\$1,979
PL3.530TLSC83D3	Matte Black, 2700K	\$1,679	\$2,229
PL3.530TLSC83D4	Matte Black, 4000K	\$1,679	\$2,229
PL3.530TLSC76DV	Chrome, Variable (2700K-5600K)	\$1,729	\$2,199
PL3.530TLSC77DV	Polished Nickel, Variable (2700K-5600K)	\$1,729	\$2,199
PL3.530TLSC83DV	Matte Black, Variable (2700K - 5600K)	\$1,899	\$2,529
	$3-\frac{1}{2}$ " W × 40 " H × $4-\frac{5}{8}$ " D ($3-\frac{1}{2}$ " W × $39-\frac{3}{8}$ " H)		
PL3.540TLSC76D3	Chrome, 2700K	\$1,799	\$2,399
PL3.540TLSC76D4	Chrome, 4000K	\$1,799	\$2,399
PL3.540TLSC77D3	Polished Nickel, 2700K	\$1,799	\$2,399
PL3.540TLSC77D4	Polished Nickel, 4000K	\$1,799	\$2,399
PL3.540TLSC83D3	Matte Black, 2700K	\$2,029	\$2,699
PL3.540TLSC83D4	Matte Black, 4000K	\$2,029	\$2,699
PL3.540TLSC76DV	Chrome, Variable (2700K-5600K)	\$2,099	\$2,799
PL3.540TLSC77DV	Polished Nickel, Variable (2700K-5600K)	\$2,099	\$2,799
PL3.540TLSC83DV	Matte Black, Variable (2700K-5600K)	\$2,279	\$3,029
	5"W × 30"H × 4-5%"D		
PL5.030TLSC76D3	Chrome, 2700K	\$2,029	\$2,699
PL5.030TLSC76D4	Chrome, 4000K (shown)	\$2,029	\$2,699
PL5.030TLSC77D3	Polished Nickel, 2700K	\$2,029	\$2,699
PL5.030TLSC77D4	Polished Nickel, 4000K	\$2,029	\$2,699
PL5.030TLSC83D3	Matte Black, 2700K	\$2,179	\$2,899
PL5.030TLSC83D4	Matte Black, 4000K	\$2,179	\$2,899
PL5.030TLSC76DV	Chrome, Variable (2700K-5600K)	\$2,279	\$3,029
PL5.030TLSC77DV	Polished Nickel, Variable (2700K-5600K)	\$2,279	\$3,029
PL5.030TLSC83DV	Matte Black, Variable (2700K-5600K)	\$2,399	\$3,199

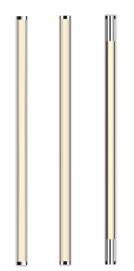
robern.com/profiles

PROFILES® LIGHTING

	MODEL	DESCRIPTION / UPGRADE OPTIONS	PRICE USD	PRICE CAD
		$5"W \times 40"H \times 4-\%"D (5"W \times 39-\%"H)$		
	PL5.040TLSC76D3	Chrome, 2700K	\$2,349	\$3,129
	PL5.040TLSC76D4	Chrome, 4000K	\$2,349	\$3,129
	PL5.040TLSC77D3	Polished Nickel, 2700K	\$2,349	\$3,129
	PL5.040TLSC77D4	Polished Nickel, 4000K	\$2,349	\$3,129
	PL5.040TLSC83D3	Matte Black, 2700K	\$2,449	\$3,249
	PL5.040TLSC83D4	Matte Black, 4000K	\$2,449	\$3,249
	PL5.040TLSC76DV	Chrome, Tunable (2700K-5600K)	\$2,579	\$3,429
	PL5.040TLSC77DV	Polished Nickel, Tunable (2700K-5600K)	\$2,579	\$3,429
	PL5.040TLSC83DV	Matte Black, Tunable (2700K-5600K)	\$2,699	\$3,599
		Accessories		
B. B.		Ganging Kits		
	MGKIT	For Profiles 30" and 40" H Cabinets	\$87	\$129
		Surface-Mount Kits for 30"H Cabinets		
	MSMK30D4P	4"D (Profiles)	\$149	\$199
	MSMK30D4P			
	MSMK30D6P	6"D (Profiles) Surface-Mount Kits for 40"H Cabinets	\$279	\$379
	MSMK40D4P		\$349	\$449
		4" D (Profiles)	·	•
	MSMK40D6P	6"D (Profiles)	\$479	\$629
		Ganging Kits For Profiles _® Mirrors		
	PMGKIT2430	For 24" W × 30" H Mirrors	\$549	\$729
	PMGKIT2440	For 24" W × 40" H Mirrors	\$549	\$729
	PMGKIT3030	For 30" W × 30" H Mirrors	\$599	\$799
	PMGKIT3040	For 30" W × 40" H Mirrors	\$599	\$799
4	PMGKIT3630	For 36" W × 30" H Mirrors	\$649	\$849
	PMGKIT3640	For 36" W × 40" H Mirrors	\$649	\$849



TENORTM LIGHTING



AVAILABLE IN MODULAR AND SCONCE OPTIONS, SET THE IDEAL AMBIANCE FOR ANY OCCASION WITH TWO LEVELS OF LIGHTING CONTROL. TENOR DIMMABLE PROVIDES ENERGY-EFFICIENT LED LIGHTING WITH FLICKER-FREE DIMMING FOR IDEAL BRIGHTNESS. TENOR TUNABLE PAIRS WITH OUR PROPRIETARY SWAY CONTROL FOR ONE-TOUCH DIMMING, COLOR TUNING, AND PERSONALIZED PRESETS.



Scan here to see the full Tenor collection

DIMENSIONS AND WEIGHT

Dimensions ($W \times H$):

- $1-\frac{3}{8}$ " × 30" (35 mm × 762 mm)
- $1-\frac{3}{8}$ " × 36" (35 mm × 914 mm)
- $1-\frac{3}{8}$ " × $39-\frac{3}{8}$ " $(35 \, \text{mm} \times 1000 \, \text{mm})$

Depth:

- Modular: 5-1/2" (140 mm) surface-mount, 1-3/4" (44 mm) recessed
- Sconce: 1-3/4" (44 mm) surface-mount

Net Weight: 5 lbs.

CONFIGURABLE OPTIONS

- · Styles: Diamond, Fluted, Round
- Type: Modular Lighting, Sconce Lighting

- Upgrade Options: Dimmable: Dimming to 5%, 3000K; Tunable: Dimming to 5%, Color Temperature Tuning 2700K - 5600K (requires SWAY™ Control, sold separately)
- Metal Finishes: Chrome, Polished Nickel, Brass, Matte Black

FEATURES & BENEFITS

- · Luxury decorative light design
- Modular lighting is designed for easy, modular installation with medicine cabinets
- Sconce design can add precision lighting to the bathroom or enhance any space with an artistic lighting display
- Sconce installation offers incredible design versatility add task lighting to the bathroom, highlight an architectural feature, or add a touch of artistry anywhere in the home
- Dimmable LEDs add ambiance that can be used as a night light allowing for wayfinding at night and safe trips to the bathroom
- Tenor Dimmable Lighting is compatible with most standard residential dimmers; Tenor Tunable Lighting utilizes the SWAY Control for full control over dimming and color tuning
- Tenor Dimmable provides warm, relaxing tones (3000K) that replicate indoor lighting; Tenor Tunable lets you fine-tune your color temperature between warm white (2700K) and bright white (5600K) with the use of the SWAY Control (required)

DIAMOND





FLUTED





ROUND







robern.com/tenor

TENOR™ LIGHTING

- Light direction and output eliminate dark shadows, provides bright even lighting and rich, saturated tone in your reflection
- Remarkably accurate color rendering with a CRI value of 90+ and R9
 of 50+. An R9 value of 50+ in conjunction with a CRI of 90+ is needed
 to accurately render colors, bring out skin tones and accurately match
 makeup to skin tone
- Lighting has been tested and certified to California Title 24 standards and meets JA8 2016 requirements
- Will operate in high humidity or damp spaces. ETL certified to UL 8750 CSA Standard C22.2 No. 250.13

CONSTRUCTION

- Durable rust-free aluminum and glass construction glass resists intense moisture, ensuring long-lasting beauty
- · Chrome plated back frame
- Quality glass diffuser for consistent light output, reducing eye strain with no dark/hot spots
- Fully encased lighting construction eliminating exposed LEDs and electrical components

INSTALLATION

- This installation may require more than one person
- Sold as a single unit (not as pairs)
- Modular lighting adds 3-½" per light to the overall rough-in width
- Modular light fixture comes with ganging hardware to mount to one side of a cabinet. Ganging kit is required when ganging more than one cabinet
- Hinge stop required for door hinge swing greater than 110° with modular lighting (included with medicine cabinet)
- Modular lighting can be surface-mounted with 4" depth (D4) and 6" depth (D6) cabinets (D4 and D6 surface-mount kit required). Can be semi-recessed with 6" (D6) cabinets (D6 semi-recessed kit required) and fully recessed with 4" depth (D4) and 6" depth (D6) cabinets
- Modular lighting ease of installation: build the modular lighting and cabinet configuration prior to placing in the wall using keyhole installation brackets and quick plug-in wire connectors, making installation a cinch
- Sconce ease of installation: no cabinet required, mounts easily to the wall

- Sconce orientation: Any orientation on the wall
 6' Cat. 5 cable included for connection to SWAY Control or additional Tenor lighting (if using Tenor Tunable Lighting)
- Tenor Dimmable operates on 120VAC 102.6W 60Hz per fixture; Tenor Tunable operates on 120VAC 68.4W 60Hz per fixture
- Wired internally front access serviceability
- Recommended dimmer for fixture (dimmable model only): Lutron C.L Dimmers or Caseta Wireless. This dimmer has a full range control, low light adjustment, stops flickering and last setting memory
- Tenor Tunable requires SWAY Control (sold separately) and a decora wall plate

TENOR™ LIGHTING WORKSHEET

robern.com/tenor

Example Model:	J L A40 D K S C V C 86	i
Product Line	J L K S C L J L J L J L J L J L J L J L J L J L	
Category	L = Lighting	
Dimensions	A30 = 1-3%" W × 30" H	
Dimensions	A36 = 1-3%" W × 36" H	
	A40 = 1-3/8" W × 40" H	
Lighting Style	D = Diamond	
	F = Fluted	
	R = Round	
Light Type	K = Title 24 Certified LED	
Quantity of Lights	S = Single	
Body Finish	C = Chrome	
Lighting Option	3 = Warm White (3000K)* V = Tunable White (2700K - 5600K)*	
Control Type	D = Dimmable	
	C = Tunable	
Endcap Finishes	76 = Chrome	
	77 = Polished Nickel	
	83 = Matte Black	
	86 = Brass	
Туре	[blank] = Modular	
	K = Sconce	

Notes: *Warm White lighting option available in Dimmable only.

Tunable White lighting option available in Tunable only.

MODEL	DESCRIPTION / UPGRADE OPTIONS	PRICE USD	PRICE CAD
	Tenor Lighting (price per single light)		
Diamond	1-3/8" W × 30" H × 1-3/4" D		
JLA30DKSC3D76	Chrome, Dimmable: Dimming to 5%, 3000K	\$849	\$1,149
JLA30DKSC3D77	Polished Nickel, Dimmable: Dimming to 5%, 3000K	\$979	\$1,349
JLA30DKSC3D83	Matte Black, Dimmable: Dimming to 5%, 3000K	\$979	\$1,349
JLA30DKSC3D86	Brass, Dimmable: Dimming to 5%, 3000K	\$979	\$1,349
JLA30DKSCVC76	Chrome, Tunable: Dimming to 5%, Color Temperature Tuning 2700K - 5600K*	\$1,398	\$1,929
JLA30DKSCVC77	Polished Nickel, Tunable: Dimming to 5%, Color Temperature Tuning 2700K - 5600K*	\$1,528	\$2,099
JLA30DKSCVC83	Matte Black, Tunable: Dimming to 5%, Color Temperature Tuning 2700K - 5600K*	\$1,528	\$2,099
JLA30DKSCVC86	Brass, Tunable: Dimming to 5%, Color Temperature Tuning 2700K - 5600K*	\$1,528	\$2,099
Diamond	1-3/8" W × 36" H × 1-3/4" D		
JLA36DKSC3D76	Chrome, Dimmable: Dimming to 5%, 3000K	\$949	\$1,299
JLA36DKSC3D77	Polished Nickel, Dimmable: Dimming to 5%, 3000K	\$1,079	\$1,479
JLA36DKSC3D83	Matte Black, Dimmable: Dimming to 5%, 3000K	\$1,079	\$1,479
JLA36DKSC3D86	Brass, Dimmable: Dimming to 5%, 3000K	\$1,079	\$1,479
JLA36DKSCVC76	Chrome, Tunable: Dimming to 5%, Color Temperature Tuning 2700K - 5600K*	\$1,498	\$2,049
JLA36DKSCVC77	Polished Nickel, Tunable: Dimming to 5%, Color Temperature Tuning 2700K - 5600K*	\$1,628	\$2,229
JLA36DKSCVC83	Matte Black, Tunable: Dimming to 5%, Color Temperature Tuning 2700K - 5600K*	\$1,628	\$2,229
JLA36DKSCVC86	Brass, Tunable: Dimming to 5%, Color Temperature Tuning 2700K - 5600K*	\$1,628	\$2,229
Diamond	1-3/8" W × 40" H × 1-3/4" D		
JLA40DKSC3D76	Chrome, Dimmable: Dimming to 5%, 3000K	\$1,049	\$1,429
JLA40DKSC3D77	Polished Nickel, Dimmable: Dimming to 5%, 3000K	\$1,179	\$1,629
JLA40DKSC3D83	Matte Black, Dimmable: Dimming to 5%, 3000K	\$1,179	\$1,629
JLA40DKSC3D86	Brass, Dimmable: Dimming to 5%, 3000K	\$1,179	\$1,629
JLA40DKSCVC76	Chrome, Tunable: Dimming to 5%, Color Temperature Tuning 2700K - 5600K*	\$1,598	\$2,199
JLA40DKSCVC77	Polished Nickel, Tunable: Dimming to 5%, Color Temperature Tuning 2700K - 5600K*	\$1,728	\$2,379
JLA40DKSCVC83	Matte Black, Tunable: Dimming to 5%, Color Temperature Tuning 2700K - 5600K*	\$1,728	\$2,379
JLA40DKSCVC86	Brass, Tunable: Dimming to 5%, Color Temperature Tuning 2700K - 5600K*	\$1,728	\$2,379



^{*}Requires SWAY $_{\text{\tiny TM}}$ Control, sold separately; see Accessories section.

robern.com/tenor

	MODEL	DESCRIPTION / UPGRADE OPTIONS	PRICE USD	PRICE CAD
	Fluted	1-3/8" W × 30" H × 2" D		
A	JLA30FKSC3D76	Chrome, Dimmable: Dimming to 5%, 3000K	\$849	\$1,149
	JLA30FKSC3D77	Polished Nickel, Dimmable: Dimming to 5%, 3000K	\$979	\$1,349
	JLA30FKSC3D83	Matte Black, Dimmable: Dimming to 5%, 3000K	\$979	\$1,349
	JLA30FKSC3D86	Brass, Dimmable: Dimming to 5%, 3000K	\$979	\$1,349
	JLA30FKSCVC76	Chrome, Tunable: Dimming to 5%, Color Temperature Tuning 2700K - 5600K*	\$1,398	\$1,929
	JLA30FKSCVC77	Polished Nickel, Tunable: Dimming to 5%, Color Temperature Tuning 2700K - 5600K*	\$1,528	\$2,099
	JLA30FKSCVC83	Matte Black, Tunable: Dimming to 5%, Color Temperature Tuning 2700K - 5600K*	\$1,528	\$2,099
	JLA30FKSCVC86	Brass, Tunable: Dimming to 5%, Color Temperature Tuning 2700K - 5600K*	\$1,528	\$2,099
	Fluted	1-³/8"W × 36"H × 2"D		
	JLA36FKSC3D76	Chrome, Dimmable: Dimming to 5%, 3000K	\$949	\$1,299
	JLA36FKSC3D77	Polished Nickel, Dimmable: Dimming to 5%, 3000K	\$1,079	\$1,479
	JLA36FKSC3D83	Matte Black, Dimmable: Dimming to 5%, 3000K	\$1,079	\$1,479
	JLA36FKSC3D86	Brass, Dimmable: Dimming to 5%, 3000K	\$1,079	\$1,479
	JLA36FKSCVC76	Chrome, Tunable: Dimming to 5%, Color Temperature Tuning 2700K - 5600K*	\$1,498	\$2,049
	JLA36FKSCVC77	Polished Nickel, Tunable: Dimming to 5%, Color Temperature Tuning 2700K - 5600K*	\$1,628	\$2,229
	JLA36FKSCVC83	Matte Black, Tunable: Dimming to 5%, Color Temperature Tuning 2700K - 5600K*	\$1,628	\$2,229
	JLA36FKSCVC86	Brass, SWAY™ Tunable: Dimming to 5%, Color Temperature Tuning 2700K - 5600K*	\$1,628	\$2,229
	Fluted	1- ³ / ₈ "W × 40"H × 2"D		
	JLA40FKSC3D76	Chrome, Dimmable: Dimming to 5%, 3000K	\$1,049	\$1,429
	JLA40FKSC3D77	Polished Nickel, Dimmable: Dimming to 5%, 3000K	\$1,179	\$1,629
	JLA40FKSC3D83	Matte Black, Dimmable: Dimming to 5%, 3000K	\$1,179	\$1,629
	JLA40FKSC3D86	Brass, Dimmable: Dimming to 5%, 3000K	\$1,179	\$1,629
	JLA40FKSCVC76	Chrome, Tunable: Dimming to 5%, Color Temperature Tuning 2700K - 5600K*	\$1,598	\$2,199
	JLA40FKSCVC77	Polished Nickel, Tunable: Dimming to 5%, Color Temperature Tuning 2700K - 5600K*	\$1,728	\$2,379
	JLA40FKSCVC83	Matte Black, Tunable: Dimming to 5%, Color Temperature Tuning 2700K - 5600K*	\$1,728	\$2,379
	JLA40FKSCVC86	Brass, Tunable: Dimming to 5%, Color Temperature Tuning 2700K - 5600K*	\$1,728	\$2,379

^{*}Requires SWAY $_{\text{TM}}$ Control, sold separately; see Accessories section.

robern.com/tenor

	MODEL	DESCRIPTION / UPGRADE OPTIONS	PRICE USD	PRICE CAD
	Round	1-3/8" W × 30" H × 1-9/16" D		
/ ●	JLA30RKSC3D76	Chrome, Dimmable: Dimming to 5%, 3000K	\$849	\$1,149
	JLA30RKSC3D77	Polished Nickel, Dimmable: Dimming to 5%, 3000K	\$979	\$1,349
	JLA30RKSC3D83	Matte Black, Dimmable: Dimming to 5%, 3000K	\$979	\$1,349
	JLA30RKSC3D86	Brass, Dimmable: Dimming to 5%, 3000K	\$979	\$1,349
	JLA30RKSCVC76	Chrome, Tunable: Dimming to 5%, Color Temperature Tuning 2700K - 5600K*	\$1,398	\$1,929
	JLA30RKSCVC77	Polished Nickel, Tunable: Dimming to 5%, Color Temperature Tuning 2700K - 5600K*	\$1,528	\$2,099
Щ	JLA30RKSCVC83	Matte Black, Tunable: Dimming to 5%, Color Temperature Tuning 2700K - 5600K*	\$1,528	\$2,099
<u>H</u>	JLA30RKSCVC86	Brass, Tunable: Dimming to 5%, Color Temperature Tuning 2700K - 5600K*	\$1,528	\$2,099
	Round	1- ³ / ₈ " W × 36" H × 1- ⁹ / ₁₆ " D		
Ĥ	JLA36RKSC3D76	Chrome, Dimmable: Dimming to 5%, 3000K	\$949	\$1,299
	JLA36RKSC3D77	Polished Nickel, Dimmable: Dimming to 5%, 3000K	\$1,079	\$1,479
	JLA36RKSC3D83	Matte Black, Dimmable: Dimming to 5%, 3000KK	\$1,079	\$1,479
	JLA36RKSC3D86	Brass, Dimmable: Dimming to 5%, 3000K	\$1,079	\$1,479
	JLA36RKSCVC76	Chrome, Tunable: Dimming to 5%, Color Temperature Tuning 2700K - 5600K*	\$1,498	\$2,049
	JLA36RKSCVC77	Polished Nickel, Tunable: Dimming to 5%, Color Temperature Tuning 2700K - 5600K*	\$1,628	\$2,229
	JLA36RKSCVC83	Matte Black, Tunable: Dimming to 5%, Color Temperature Tuning 2700K - 5600K*	\$1,628	\$2,229
<u> </u>	JLA36RKSCVC86	Brass, Tunable: Dimming to 5%, Color Temperature Tuning 2700K - 5600K*	\$1,628	\$2,229
	Round	1-3/8"W × 40"H × 1-9/16"D		
	JLA40RKSC3D76	Chrome, Dimmable: Dimming to 5%, 3000K	\$1,049	\$1,429
	JLA40RKSC3D77	Polished Nickel, Dimmable: Dimming to 5%, 3000K	\$1,179	\$1,629
	JLA40RKSC3D83	Matte Black, Dimmable: Dimming to 5%, 3000K	\$1,179	\$1,629
	JLA40RKSC3D86	Brass, Dimmable: Dimming to 5%, 3000K	\$1,179	\$1,629
	JLA40RKSCVC76	Chrome, Tunable: Dimming to 5%, Color Temperature Tuning 2700K - 5600K*	\$1,598	\$2,199
	JLA40RKSCVC77	Polished Nickel, Tunable: Dimming to 5%, Color Temperature Tuning 2700K - 5600K*	\$1,728	\$2,379
	JLA40RKSCVC83	Matte Black, Tunable: Dimming to 5%, Color Temperature Tuning 2700K - 5600K*	\$1,728	\$2,379
	JLA40RKSCVC86	Brass, Tunable: Dimming to 5%, Color Temperature Tuning 2700K - 5600K*	\$1,728	\$2,379
		Accesories		
(A)		Wall Control		
©:	SWAY	SWAY™ Control for Tuning and Dimming (requires a decora wall plate - not included)	\$189	\$249

^{*}Requires SWAY $_{\text{\tiny TM}}$ Control, sold separately; see Accessories section.





robern.com/tenor

	MODEL	DESCRIPTION / UPGRADE OPTIONS	PRICE USD	PRICE CAI
		Accesories		
		Ganging Kits		
	MGKIT	For M Series 30" and 40" H Cabinets	\$87	\$129
	P2RMGKIT	For M Series Reserve [™] and PL PORTRAY [™] 20", 26", 30", 36", 40" and 48" H Cabinets	\$87	\$129
	P2SMEXTENDKIT	Extension Kit for > 72" W, For M Series Reserve and PL PORTRAY	\$149	\$199
	PLGKIT	For PL Series Cabinets	\$87	\$129
		Surface-Mount Installation Options		
		Surface-Mount Kits for 30"H Cabinets		
	MSMK30D4P	4"D, For M Series Cabinets	\$149	\$199
	P2SMKIT30D4P	4"D, For M Series Reserve and PL PORTRAY Cabinets	\$149	\$199
	P2SM-GKIT30D4P	30" H × 4" D with Ganging Kit, For M Series Reserve and PL PORTRAY Cabinets	\$329	\$429
	MSMK30D6P	6"D, For M Series Cabinets	\$279	\$379
	P2SMKIT30D6P	6"D, For M Series Reserve Cabinets	\$279	\$379
	P2SM-GKIT30D6P	30" H × 6" D, For M Series Reserve Cabinets	\$379	\$499
		Surface-Mount Kits for 36" H Cabinets		
	P2SMKIT36D4P	4" D, For M Series Reserve and PL PORTRAY Cabinets	\$349	\$449
	P2SM-GKIT36D4P	36" H × 4" D with Ganging Kit, For M Series Reserve and PL PORTRAY Cabinets	\$449	\$599
	P2SMKIT36D6P	6"D, For M Series Reserve Cabinets	\$429	\$579
	P2SM-GKIT36D6P	$36"\mathrm{H}\times6"\mathrm{D}$, For M Series Reserve Cabinets	\$499	\$649
		Surface-Mount Kits for 40"H Cabinets		
	MSMK40D4P	4" D, For M Series Cabinets	\$349	\$449
	P2SMKIT40D4P	4" D, For M Series Reserve and PL PORTRAY Cabinets	\$349	\$449
	P2SM-GKIT40D4P	40"H × 4"D with Ganging Kit, For M Series Reserve and PL PORTRAY Cabinets	\$449	\$599
	MSMK40D6P	6"D, For M Series Cabinets	\$479	\$629
	P2SMKIT40D6P	6"D, For M Series Reserve Cabinets	\$429	\$579
	P2SM-GKIT40D6P	40"H × 6"D, For M Series Reserve Cabinets	\$499	\$649
		Semi-Recessed Installation Options		
		Semi-Recessed Kits for 30"H Cabinets		
, []	MSMK30D6SRP	6" D, For M Series Cabinets	\$149	\$199
	P2SMKIT30D6SRP	6" D, For M Seri es Reserve Cabinets	\$279	\$379
	P2SM-GKIT30D6SR	30" H x 6" D, For M Series Reserve Cabinets	\$379	\$499
		Semi-Recessed Kits for 36"H Cabinets		
	P2SMKIT36D6SRP	6"D, For M Series Reserve Cabinets	\$429	\$579
	P2SM-GKIT36D6SR	36" H x 6" D, For M Series Reserve Cabinets	\$499	\$649
		Semi-Recessed Kits for 40"H Cabinets		
	MSMK40D6SRP	6"D, For M Series Cabinets	\$349	\$449
	P2SMKIT40D6SRP	6"D, For M Series Reserve Cabinets	\$429	\$579
	P2SM-GKIT40D6SR	40" H x 6" D, For M Series Reserve Cabinets	\$499	\$649

TENOR™ SCONCE LIGHTING

robern.com/tenor

	MODEL	DESCRIPTION / UPGRADE OPTIONS	PRICE USD	PRICE CAD
		Tenor Sconce (price per single light)		
	Diamond Sconce	1-3/8" W x 30" H x $1-3/4$ " D surface-mount		
	JLA30DKSC3D76K	Chrome, Dimmable: Dimming to 5%, 3000K	\$729	\$979
	JLA30DKSC3D77K	Polished Nickel, Dimmable: Dimming to 5%, 3000K	\$829	\$1,099
	JLA30DKSC3D83K	Matte Black, Dimmable: Dimming to 5%, 3000K	\$829	\$1,099
	JLA30DKSC3D86K	Brass, Dimmable: Dimming to 5%, 3000K	\$829	\$1,099
	JLA30DKSCVC76K	Chrome, SWAY™ Tunable: Dimming to 5%, Color Temperature Tuning 2700K - 5600K	\$1,149	\$1,529
	JLA30DKSCVC77K	Polished Nickel, SWAY Tunable: Dimming to 5%, Color Temperature Tuning 2700K - 5600K	\$1,249	\$1,649
	JLA30DKSCVC83K	Matte Black, SWAY Tunable: Dimming to 5%, Color Temperature Tuning 2700K - 5600K	\$1,249	\$1,649
	JLA30DKSCVC86K	Brass, SWAY Tunable: Dimming to 5%, Color Temperature Tuning 2700K - 5600K	\$1,249	\$1,649
	Diamond Sconce	1-3/8" W x 36 " H x $1-3/4$ " D surface-mount		
	JLA36DKSC3D76K	Chrome, Dimmable: Dimming to 5%, 3000K	\$799	\$1,049
	JLA36DKSC3D77K	Polished Nickel, Dimmable: Dimming to 5%, 3000K	\$899	\$1,199
	JLA36DKSC3D83K	Matte Black, Dimmable: Dimming to 5%, 3000K	\$899	\$1,199
	JLA36DKSC3D86K	Brass, Dimmable: Dimming to 5%, 3000K	\$899	\$1,199
	JLA36DKSCVC76K	Chrome, SWAY Tunable: Dimming to 5%, Color Temperature Tuning 2700K - 5600K	\$1,229	\$1,629
	JLA36DKSCVC77K	Polished Nickel, SWAY Tunable: Dimming to 5%, Color Temperature Tuning 2700K - 5600K	\$1,329	\$1,779
	JLA36DKSCVC83K	Matte Black, SWAY Tunable: Dimming to 5%, Color Temperature Tuning 2700K - 5600K	\$1,329	\$1,779
	JLA36DKSCVC86K	Brass, SWAY Tunable: Dimming to 5%, Color Temperature Tuning 2700K - 5600K	\$1,329	\$1,779
^	Diamond Sconce	1-3/8" W x 40" H x 1-3/4" D surface-mount		
	JLA40DKSC3D76K	Chrome, Dimmable: Dimming to 5%, 3000K	\$879	\$1,179
	JLA40DKSC3D77K	Polished Nickel, Dimmable: Dimming to 5%, 3000K	\$979	\$1,299
	JLA40DKSC3D83K	Matte Black, Dimmable: Dimming to 5%, 3000K	\$979	\$1,299
	JLA40DKSC3D86K	Brass, Dimmable: Dimming to 5%, 3000K	\$979	\$1,299
	JLA40DKSCVC76K	Chrome, SWAY Tunable: Dimming to 5%, Color Temperature Tuning 2700K - 5600K	\$1,299	\$1,729
	JLA40DKSCVC77K	Polished Nickel, SWAY Tunable: Dimming to 5%, Color Temperature Tuning 2700K - 5600K	\$1,399	\$1,849
	JLA40DKSCVC83K	Matte Black, SWAY Tunable: Dimming to 5%, Color Temperature Tuning 2700K - 5600K	\$1,399	\$1,849
	JLA40DKSCVC86K	Brass, SWAY Tunable: Dimming to 5%, Color Temperature Tuning 2700K - 5600K	\$1,399	\$1,849



robern.com/tenor

TENOR™ SCONCE LIGHTING


MODEL	DESCRIPTION / UPGRADE OPTIONS	PRICE USD	PRICE CAD
Fluted Sconce	1-3/8" W x 30" H x 2" D surface-mount		
JLA30FKSC3D76K	Chrome, Dimmable: Dimming to 5%, 3000K	\$729	\$979
JLA30FKSC3D77K	Polished Nickel, Dimmable: Dimming to 5%, 3000K	\$829	\$1,099
JLA30FKSC3D83K	Matte Black, Dimmable: Dimming to 5%, 3000K	\$829	\$1,099
JLA30FKSC3D86K	Brass, Dimmable: Dimming to 5%, 3000K	\$829	\$1,099
JLA30FKSCVC76K	Chrome, SWAY™ Tunable: Dimming to 5%, Color Temperature Tuning 2700K - 5600K	\$1,149	\$1,529
JLA30FKSCVC77K	Polished Nickel, SWAY Tunable: Dimming to 5%, Color Temperature Tuning 2700K - 5600K	\$1,249	\$1,649
JLA30FKSCVC83K	Matte Black, SWAY Tunable: Dimming to 5%, Color Temperature Tuning 2700K - 5600K	\$1,249	\$1,649
JLA30FKSCVC86K	Brass, SWAY Tunable: Dimming to 5%, Color Temperature Tuning 2700K - 5600K	\$1,249	\$1,649
Fluted Sconce	1-3/8" W x 36" H x 2" D surface-mount		
JLA36FKSC3D76K	Chrome, Dimmable: Dimming to 5%, 3000K	\$799	\$1,049
JLA36FKSC3D77K	Polished Nickel, Dimmable: Dimming to 5%, 3000K	\$899	\$1,199
JLA36FKSC3D83K	Matte Black, Dimmable: Dimming to 5%, 3000K	\$899	\$1,199
JLA36FKSC3D86K	Brass, Dimmable: Dimming to 5%, 3000K	\$899	\$1,199
JLA36FKSCVC76K	Chrome, SWAY Tunable: Dimming to 5%, Color Temperature Tuning 2700K - 5600K	\$1,229	\$1,679
JLA36FKSCVC77K	Polished Nickel, SWAY Tunable: Dimming to 5%, Color Temperature Tuning 2700K - 5600K	\$1,329	\$1,779
JLA36FKSCVC83K	Matte Black, SWAY Tunable: Dimming to 5%, Color Temperature Tuning 2700K - 5600K	\$1,329	\$1,779
JLA36FKSCVC86K	Brass, SWAY Tunable: Dimming to 5%, Color Temperature Tuning 2700K - 5600K	\$1,329	\$1,779
Fluted Sconce	1-3/8" W x 40" H x 2" D surface-mount		
JLA40FKSC3D76K	Chrome, Dimmable: Dimming to 5%, 3000K	\$879	\$1,179
JLA40FKSC3D77K	Polished Nickel, Dimmable: Dimming to 5%, 3000K	\$979	\$1,299
JLA40FKSC3D83K	Matte Black, Dimmable: Dimming to 5%, 3000K	\$979	\$1,299
JLA40FKSC3D86K	Brass, Dimmable: Dimming to 5%, 3000K	\$979	\$1,299
JLA40FKSCVC76K	Chrome, SWAY Tunable: Dimming to 5%, Color Temperature Tuning 2700K - 5600K	\$1,229	\$1,729
JLA40FKSCVC77K	Polished Nickel, SWAY Tunable: Dimming to 5%, Color Temperature Tuning 2700K - 5600K	\$1,399	\$1,849
JLA40FKSCVC83K	Matte Black, SWAY Tunable: Dimming to 5%, Color Temperature Tuning 2700K - 5600K	\$1,399	\$1,849
JLA40FKSCVC86K	Brass, SWAY Tunable: Dimming to 5%, Color Temperature Tuning 2700K - 5600K	\$1,399	\$1,849

TENOR™ SCONCE LIGHTING

	MODEL	DESCRIPTION / UPGRADE OPTIONS	PRICE USD	PRICE CAD
	Round Sconce	1-3/8" W x 30" H x $1-9/16$ " D surface-mount		
Ĥ	JLA30RKSC3D76K	Chrome, Dimmable: Dimming to 5%, 3000K	\$729	\$979
	JLA30RKSC3D77K	Polished Nickel, Dimmable: Dimming to 5%, 3000K	\$829	\$1,099
	JLA30RKSC3D83K	Matte Black, Dimmable: Dimming to 5%, 3000K	\$829	\$1,099
	JLA30RKSC3D86K	Brass, Dimmable: Dimming to 5%, 3000K	\$829	\$1,099
	JLA30RKSCVC76K	Chrome, SWAY™ Tunable: Dimming to 5%, Color Temperature Tuning 2700K - 5600K	\$1,149	\$1,529
	JLA30RKSCVC77K	Polished Nickel, SWAY Tunable: Dimming to 5%, Color Temperature Tuning 2700K - 5600K	\$1,249	\$1,649
	JLA30RKSCVC83K	Matte Black, SWAY Tunable: Dimming to 5%, Color Temperature Tuning 2700K - 5600K	\$1,249	\$1,649
w.	JLA30RKSCVC86K	Brass, SWAY Tunable: Dimming to 5%, Color Temperature Tuning 2700K - 5600K	\$1,249	\$1,649
	Round Sconce	1-3/8" W x 36" H x $1-9/16$ " D surface-mount		
Ĥ	JLA36RKSC3D76K	Chrome, Dimmable: Dimming to 5%, 3000K	\$799	\$1,049
	JLA36RKSC3D77K	Polished Nickel, Dimmable: Dimming to 5%, 3000K	\$899	\$1,199
	JLA36RKSC3D83K	Matte Black, Dimmable: Dimming to 5%, 3000K	\$899	\$1,199
	JLA36RKSC3D86K	Brass, Dimmable: Dimming to 5%, 3000K	\$899	\$1,199
	JLA36RKSCVC76K	Chrome, SWAY Tunable: Dimming to 5%, Color Temperature Tuning 2700K - 5600K	\$1,229	\$1,629
	JLA36RKSCVC77K	Polished Nickel, SWAY Tunable: Dimming to 5%, Color Temperature Tuning 2700K - 5600K	\$1,329	\$1,779
	JLA36RKSCVC83K	Matte Black, SWAY Tunable: Dimming to 5%, Color Temperature Tuning 2700K - 5600K	\$1,329	\$1,779
<u> </u>	JLA36RKSCVC86K	Brass, SWAY Tunable: Dimming to 5%, Color Temperature Tuning 2700K - 5600K	\$1,329	\$1,779
	Round Sconce	1-3/8" W x 40" H x $1-9/16$ " D surface-mount		
Ĥ	JLA40RKSC3D76K	Chrome, Dimmable: Dimming to 5%, 3000K	\$879	\$1,179
	JLA40RKSC3D77K	Polished Nickel, Dimmable: Dimming to 5%, 3000K	\$979	\$1,299
	JLA40RKSC3D83K	Matte Black, Dimmable: Dimming to 5%, 3000K	\$979	\$1,299
	JLA40RKSC3D86K	Brass, Dimmable: Dimming to 5%, 3000K	\$979	\$1,299
	JLA40RKSCVC76K	Chrome, SWAY Tunable: Dimming to 5%, Color Temperature Tuning 2700K - 5600K	\$1,299	\$1,729
	JLA40RKSCVC77K	Polished Nickel, SWAY Tunable: Dimming to 5%, Color Temperature Tuning 2700K - 5600K	\$1,399	\$1,849
	JLA40RKSCVC83K	Matte Black, SWAY Tunable: Dimming to 5%, Color Temperature Tuning 2700K - 5600K	\$1,399	\$1,849
	JLA40RKSCVC86K	Brass, SWAY Tunable: Dimming to 5%, Color Temperature Tuning 2700K - 5600K	\$1,399	\$1,849
		Accesories		
[#]		Wall Control		
• • • • • • • • • • • • • • • • • • •	SWAY	SWAY™ Control for Tuning and Dimming (requires a decora wall plate - not included)	\$189	\$249



VESPER® LIGHTING



SOFT MINIMALIST DESIGN ADDS AN INVITING GLOW AND TOUCH OF SOPHISTICATION TO YOUR SPACE.



Scan here to see the full Vesper collection

DIMENSIONS AND WEIGHT

Dimensions (W × H):

- $1-\frac{3}{8}$ " × 30" (35 mm × 762 mm)
- 1-3%" × 36" (35 mm × 914 mm)
- 1-3%" × 39-3%" (35 mm × 1000 mm)
- 2-³/₄" × 30" (70 mm × 762 mm)
- $2^{-3/4}$ " × 36" (70 mm × 914 mm)
- $2^{-3/4}$ " × $39^{-3/8}$ " (70 mm × 1000 mm)

Depth: 4-5/6" (117 mm) surface-mount, 15/16" (24 mm) when recessed

Net Weight: 6-9 lbs.

CONFIGURABLE OPTIONS

Lighting Styles: Edgeline, Midline, Outline

FEATURES AND BENEFITS

 Seamless and flush aesthetic creates a visually clean cabinet and light installation when ganged with M Series Reserve, M Series, PL PORTRAY and PL Series medicine cabinets

- Light provides ambient lighting for a room with a soft glow that envelops a space and onto the wall with enough light to function and provides a consistent level of lighting
- Warm, relaxing tones (3000K) that replicate indoor lighting
- Remarkably accurate color rendering with a CRI value of 90+ and R9
 of 50+. An R9 value of 50+ in conjunction with a CRI of 90+ is needed
 to accurately render colors, bring out skin tones and accurately match
 makeup to skin tone
- Thinner profile with Edgeline is ideal for urban spaces with a style that is reversible (rotate light pattern inside or outside) for ease of installation
- Ease of installation: build the lighting and cabinet configuration prior to placing in the wall using keyhole installation brackets and quick plug-in wire connectors, making installation a cinch
- Dimmable LED to add ambiance and can be used as a night light to allow for wayfinding at night for safe trips to the bathroom, using most standard residential dimmer that works with your home's existing wiring
- Will operate in high humidity or damp spaces. ETL certified to UL 1598 CSA Standard C22.2 No. 250.0

CONSTRUCTION

- Durable rust-free anodized aluminum and glass construction glass resists intense moisture, ensuring long-lasting beauty
- Anodized aluminum back frame
- Quality polished edge mirror
- Diffuser built into the product eliminating the need for plastic diffusers to be purchased separately, reducing eye strain with no dark/hot spots.
- Fully encased lighting construction eliminating exposed LEDs and electrical components
- Salt Spray Testing ASTM Standard for 300 hours performed to test mirror quality against desilvering and degradation resulting from environmental exposure





robern.com/vesper

VESPER® LIGHTING

INSTALLATION

- This installation may require more than one person
- Midline and Outline sold as a single unit (not as pairs);
 Edgeline sold as pairs
- Fixture adds 1-3/4" (2-3/4" pair) per light for Edgeline or 2-3/4" (5-1/2" pair) per light for Midline and Outline to the overall rough-in width
- Can be surface-mounted with 4" depth (D4) and 6" depth (D6) cabinets (D4 and D6 surface-mount kit required). Can be semi-recessed with 6" (D6) cabinets (D6 semi-recessed kit required) and fully recessed with 4" depth (D4) and 6" depth (D6) cabinets
- Operates on 120 volts AC and 0.5A (3000K) per fixture
- Wired internally front access serviceability
- Each light includes ganging hardware on one side; additional ganging kit required when mounting with multiple cabinets
- Recommended dimmer for fixture: Lutron C.L Dimmers or Caseta Wireless. This dimmer has a full range control, low light adjustment, stops flickering and last setting memory
- The Master-to-Remote Cable is included with the Edgeline fixture (sold in pairs) to allow for the pairing of the style Edgeline to a medicine cabinet (4-¼-foot limit for distance)



VESPER® LIGHTING WORKSHEET

robern.com/vesper

Example Model:		G	L	A30	E		L	P	S	3	D
		G	L .			¬ г	L 		S	3	D
Product Line	G = Vesper										
Category	L = Lighting										
Dimensions Lighting Style	A30 = 1-3/8" W × A36 = 1-3/8" W × A40 = 1-3/8" W × B30 = 2-3/4" W × B36 = 2-3/4" W × B40 = 2-3/4" W ×	36" H 40" H 30" H 36" H									
	M = Midline*U = Outline*										
Light Type	L = LED										
Quantity of Lights	S = Single (Midl P = Pair (Edgeli			only)			_				
Color	S = Silver										
Lighting Option	3 = Warm White	e (2700k	()								
Dimmable	D = Dimmable										

^{*} Edgeline is available in A and P only. Midline and Outline are available in B and S only.

VESPER_® LIGHTING robern.com/vesper

MODEL	DESCRIPTION / UPGRADE OPTIONS	PRICE USD	PRICE CAD
GLB30MLSS3D GLB36MLSS3D GLB40MLSS3D	Midline (left) (price per single light) 2-3/4" W × 30" H × 4-5/8" D, 3000 K 2-3/4" W × 36" H × 4-5/8" D, 3000 K 2-3/4" W × 40" H × 4-5/8" D, 3000 K	\$499 \$599 \$649	\$649 \$799 \$849
GLB30ULSS3D GLB36ULSS3D GLB40ULSS3D	Outline (center) (price per single light) 2-3/4" W × 30" H × 4-5/8" D, 3000K 2-3/4" W × 36" H × 4-5/8" D, 3000K 2-3/4" W × 40" H × 4-5/8" D, 3000K	\$599 \$649 \$699	\$799 \$849 \$929
GLA30ELPS3D GLA36ELPS3D GLA40ELPS3D	Edgeline (right) (price per pair) 1-3%" W × 30" H × 4-5%" D, 3000K 1-3%" W × 36" H × 4-5%" D, 3000K 1-3%" W × 40" H × 4-5%" D, 3000K	\$929 \$1,049 \$1,179	\$1,229 \$1,399 \$1,579

	Accessories		
	Ganging Kits		
MGKIT	For M Series 30" and 40" H Cabinets	\$87	\$129
P2RMGKIT	For M Series Reserve™ and PL PORTRAY™ 20", 26", 30", 36", 40" and 48" H Cabinets	\$87	\$129
P2SMEXTENDKIT	Extension Kit for > 72" W For M Series Reserve and PL PORTRAY	\$149	\$199
PLGKIT	For PL Series Cabinets	\$87	\$129





VESPER® LIGHTING robern.com/vesper

	MODEL	DESCRIPTION / UPGRADE OPTIONS	PRICE USD	PRICE CAD
		Surface-Mount Installation Options		
		Surface-Mount Kits for 30"H Cabinets		
	MSMK30D4P	4"D (M Series)	\$149	\$199
	P2SMKIT30D4P	4"D (M Series Reserve and PL PORTRAY)	\$149	\$199
	P2SM-GKIT30D4P	30"H × 4"D with Ganging Kit (M Series Reserve and PL PORTRAY)	\$329	\$429
	MSMK30D6P	6"D (M Series)	\$279	\$379
	P2SMKIT30D6P	6"D (M Series Reserve)	\$279	\$379
	P2SM-GKIT30D6P	30" H × 6" D, For M Series Reserve Cabinets	\$379	\$499
		Surface-Mount Kits for 36" H Cabinets		
	P2SMKIT36D4P	4"D (M Series Reserve and PL PORTRAY)	\$349	\$449
	P2SM-GKIT36D4P	36" H × 4" D with Ganging Kit (M Series Reserve and PL PORTRAY)	\$449	\$599
	P2SMKIT36D6P	6"D (M Series Reserve)	\$429	\$579
	P2SM-GKIT36D6P	36" H × 6" D, For M Series Reserve Cabinets	\$499	\$649
		Surface-Mount Kits for 40"H Cabinets		
	MSMK40D4P	4"D (M Series)	\$349	\$449
	P2SMKIT40D4P	4"D (M Series Reserve and PL PORTRAY)	\$349	\$449
	P2SM-GKIT40D4P	40"H × 4"D with Ganging Kit (M Series Reserve and PL PORTRAY)	\$449	\$599
	MSMK40D6P	6" D (M Series)	\$479	\$629
	P2SMKIT40D6P	6" D (M Series Reserve)	\$429	\$579
	P2SM-GKIT40D6P	40" H × 6" D, For M Series Reserve Cabinets	\$499	\$649
		Semi-Recessed Installation Options		
		Semi-Recessed Kits for 30"H Cabinets		
	MSMK30D6SRP	6"D (M Series)	\$149	\$199
	P2SMKIT30D6SRP	6"D (M Series Reserve)	\$279	\$379
	P2SM-GKIT30D6SR	30" H x 6" D, For M Series Reserve Cabinets	\$379	\$499
		Semi-Recessed Kits for 36"H Cabinets		
	P2SMKIT36D6SRP	6"D (M Series Reserve)	\$429	\$579
	P2SM-GKIT36D6SR	36" H x 6" D, For M Series Reserve Cabinets	\$499	\$649
		Semi-Recessed Kits for 40"H Cabinets		
Ų	MSMK40D6SRP	6"D (M Series)	\$349	\$449
	P2SMKIT40D6SRP	6"D (M Series Reserve)	\$429	\$579
	P2SM-GKIT40D6SR	40" H x 6" D, For M Series Reserve Cabinets	\$499	\$649



NOTES			



CURATED & MODULAR MIRRORS





CABINETS



STATUESQUE see pgs.177-181 starting at \$1,549




INSTINCT™ see pgs.182-186 starting at \$999



SCULPT® see pgs.187-191 starting at \$1,649



AiO® see pgs.192-195 starting at \$2,249



VITALITY® see pgs.196-200 starting at \$899



CURATED & MODULAR MIRRORS



CRAFT SERIES see pgs.346-360 starting at \$829



MURRAY HILL™ see pgs.201-202 starting at \$1,729



PROFILES® see pgs.203-205 starting at \$1,499



HANGING MIRRORS see pgs.206-208 starting at \$1,639



MAIN LINE see pgs.209-211 starting at \$949



MODULAR see pgs.212-214 starting at \$499



		E .	IES	IES	RNER	ED	IES	IES AL	IES	IES	ES
	INSTINCT	STATUESQUE	CRAFT SERIES ARCH FRAMED	CRAFT SERIES PILL METAL	CRAFT SERIES ROUND CORNER METAL	CRAFT SERIES THIN FRAMED METAL	CRAFT SERIES INDUSTRIAL METAL	CRAFT SERIES MIXED METAL	CRAFT SERIES ROUND METAL	CRAFT SERIES ARCH METAL	CRAFT SERIES TRIPTYCH METAL
COLLECTIONS	ž	ST	O A	CR	Ω N Z	STE	RZZZ	ΩΣ	N O N	A B	A T M
WIDTH											
12" - 25"	•		•	•	•	•	•	•		•	
26" - 36"	•								•		
37" - 48"	•	•									•
Greater than 49"	•	•									
Modular Options		•									
HEIGHT											
30" - 40"	•		•	•	•	•	•	•	•	•	•
41" - 50"	•	•			•						
Greater than 50"	•	•									
SHAPE											
Rectangle	•	•			•	•	•	•			
Round		•							•		
Arched		•	•							•	•
Oval		•		•							
MIRROR TYPE											
Integrated Lighting	•	•									
Framed			•	•	•	•	•	•	•	•	•
Frameless	•	•									
Full Length	•	•									
MATERIAL											
Wood											
Metal		•	•	•	•	•	•	•	•	•	•
COLORS & FINISHES											
Chrome		•									
Polished Nickel		•									
Polished Stainless Steel			•	•	•	•					
Brushed Pewter			•	•	•	•	•	•		•	•
Brass		•							•		
Aged Brass					•	•	•	•		•	•
Bronze							•				
Antique Bronze					•			•			
Iron Black					•	•	•	•			
Matte Black		•	•	•	•						





COLLECTIONS	CRAFT SERIES PIVOT METAL	CRAFT SERIES CONTOUR METAL	MURRAY HILL™	SCULPT HANGING	SCULPT。	PROFILES.	MAIN LINE	MODULAR	AIO.	VITALITY®
WIDTH										
12" - 25"		•	•	•	•	•	•	•	•	•
26" - 36"	•				•	•			•	•
37" - 48"			•							•
Greater than 49"										
Modular (Build Your Own)						•		•		
HEIGHT										
30" - 40"	•	•		•	•	•	•	•	•	•
41" - 50"			•		•					
Greater than 50"									•	
SHAPE										
Rectangle			•	•	•	•	•	•	•	•
Round										•
Arched				•						
Oval	•	•		•						
MIRROR TYPE										
Integrated Lighting					•				•	•
Framed	•	•	•	•	•	•	•			
Frameless								•	•	•
Full Length									•	
MATERIAL										
Wood										
Metal	•	•	•	•	•	•	•			
COLORS & FINISHES										
Chrome			•			•	•			
Polished Nickel						•	•			
Polished Stainless Steel	•			•						
Brushed Pewter		•								
Matte Gold					•					
Brass				•						
Aged Brass		•								
Bronze										
Antique Bronze	•									
Iron Black										
Matte Black			•	•		•				

COLLECTIONS	INSTINCT	STATUESQUE	CRAFT SERIES ARCH FRAMED	CRAFT SERIES PILL METAL	CRAFT SERIES ROUND CORNER METAL	CRAFT SERIES THIN FRAMED METAL	CRAFT SERIES INDUSTRIAL METAL	CRAFT SERIES MIXED METAL	CRAFT SERIES ROUND METAL	CRAFT SERIES ARCH METAL	CRAFT SERIES TRIPTYCH METAL
COLOR TEMPERATURE											
Warm White (2700K)	•										
Warm White (3000K)	•	•									
Cool White (4000K)	•										
TECHNOLOGY											
Audio											
Defogger	•										
Dimmable	•	•									
Touch Control	•										
USB Charging Ports											
ORIENTATION											
Portrait	•	•	•	•	•	•	•	•	•	•	•
Landscape	•	•	•	•	•	•	•	•		•	
INSTALLATION TYPE											
Dimmable LED via Capacitive Touch	•										
Dimmable LED via Third Party Control		•									
Tunable LED (2700K - 5600K and 3000K - 4000K options)	•										
Pinch Cleat Installation											
Plug and Hang Installation	•	•									
PAIRS WITH (MODULAR)											
AiO Reserve	•										
M Series Reserve Cabinets	•										
M Series Cabinets	•										
PL Portray Cabinets	•										
Profiles Cabinets	•										
PL Series Cabinets	•										
CERTIFICATIONS											
UL/ETL	•	•									
Title 24 Compliant											
ADA Compliant	•	•									
ADD-ON ACCESSORIES											
Ganging Kit											
LEAD TIME											
2 Weeks	•		•	•	•	•	•	•	•	•	•



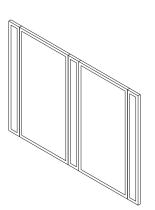


COLLECTIONS	CRAFT SERIES PIVOT METAL	CRAFT SERIES CONTOUR METAL	MURRAY HILL™	SCULPT HANGING	SCULPT®	PROFILES.	MAIN LINE	MODULAR	AIO.	VITALITY.
COLLECTIONS COLOR TEMPERATURE	0 6	0.0		v	v				۹	
Warm White (2700K)										
Warm White (3000K)					•					
Cool White (4000K)									•	
TECHNOLOGY										
Audio										
Defogger					•					
Dimmable					•				•	
Touch Control									•	
USB Charging Ports									•	
ORIENTATION										
Portrait	•	•	•	•	•		•		•	•
Landscape			•							•
INSTALLATION TYPE										
Dimmable LED via Capacitive Touch (LUM)									•	
Dimmable LED via Third Party Control					•	With Modular Lighting		With Modular Lighting		
Tunable LED (2700K - 5600K and 3000K - 4000K options)						With Modular Lighting		With Modular Lighting		
Pinch Cleat Installation			•				•		•	
Plug and Hang Installation					•					
PAIRS WITH (MODULAR)										
M Series Reserve Cabinets										
M Series Cabinets										
PL Portray Cabinets								•		
Profiles Cabinets						•				
PL Series Cabinets								•		
CERTIFICATIONS										
UL/ETL					•	N/A	N/A	N/A	•	
Title 24 Compliant					•					•
ADA Compliant								•	•	•
ADD-ON ACCESSORIES										
Ganging Kit										
LEAD TIME										
2 Weeks	•	•	•	•	•		•		•	•



6

MIRRORS GANGING REFERENCE



LIGHT / MIRROR / LIGHT / MIRROR / LIGHT

(2) Profiles Mirrors: PM2430T76

(3) Profiles Lighting: PL3.530TLSC76DV

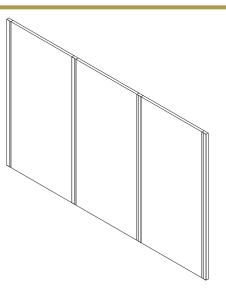
Recessed Installation Kit (shown)

(2) Mirror Ganging Kits: PMGKIT2430

Surface-Mount Installation Kit

(2) Mirror Ganging Kits: PMGKIT2430

(2) Side Kits: MSMK30D4P



LIGHT / CABINET / LIGHT / MIRROR / LIGHT / CABINET / LIGHT

(1) Modular Mirror: MODM2040FP*

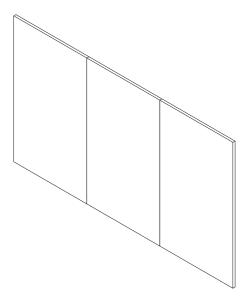
(2) PL PORTRAY Cabinets: P2C2O40D4FPFT

(2) Vesper Lighting: GLA40ELPS3D

Recessed Installation Kit (shown)

(1) Cabinet Ganging Kit: P2RMGKIT **Surface-Mount Installation Kit**

Not Applicable



MIRROR / CABINET / MIRROR

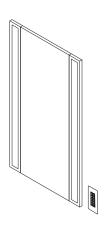
(2) Modular Mirrors: MODM2440FP*(1) M Series Cabinet: MC2440D4FPLE4

Recessed Installation Kit (shown)

No Additional Kits Needed

Surface-Mount Installation Kit

Not Applicable



LIGHT / MIRROR / LIGHT

(1) Modular Mirror: MODM1640FP*

(2) InLine 2.0 Modular Lighting - MLC40IKSSVC

(1) SWAY Light Control - SWAY

Recessed Installation Kit (shown)

No Additional Kits Needed

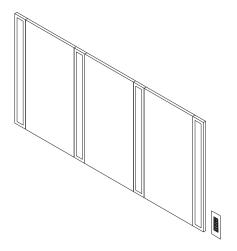
Surface-Mount Installation Kit

Not Applicable

^{*}Modular Mirrors are placed (not ganged) next to recessed installations.



MIRRORS GANGING REFERENCE



LIGHT / CABINET / LIGHT / MIRROR / LIGHT / CABINET / LIGHT


- (1) Modular Mirror: MODM1630FP*
- (2) M Series Reserve Cabinets: MR1630D4FPE4L
- (4) InLine 2.0 Modular Lighting MLC30IKSSVC
- (1) SWAY Light Control SWAY

Recessed Installation Kit (shown)

No Additional Kits Needed

Surface-Mount Installation Kit

Not Applicable



CABINET / LIGHT / MIRROR / LIGHT / CABINET

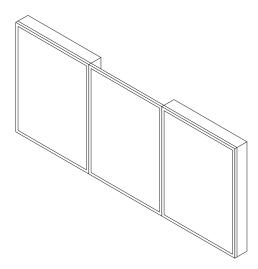
- (1) Modular Mirror: MODM2440FP*
- (2) PL Series Cabinets: PLM2440G
- (2) Tenor Lighting: JLA40FKSC3D76

Recessed Installation Kit (shown)

No Additional Kits Needed

Surface-Mount Installation Kit

Not Applicable

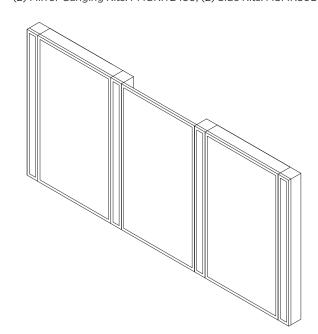


CABINET / MIRROR / CABINET

- (2) Profiles Mirror: PM2430T76
- (1) Profiles Cabinet: PC2430D4TNN76

Recessed Installation Kit

- (2) Mirror Ganging Kits: PMGKIT2430 Surface-Mount Installation Kit (shown)
- (2) Mirror Ganging Kits: PMGKIT2430, (2) Side Kits: MSMK30D4P



LIGHT / CABINET / LIGHT / MIRROR / LIGHT / CABINET / LIGHT

- (1) Profiles Mirror: PM2440T76
- (2) Profiles Cabinets: PC2440D4TNN76
- (4) Profiles Lighting: PL3.540TLSC76DV

Recessed Installation Kit


(1) Mirror Ganging Kit: PMGKIT2440

Surface-Mount Installation Kit (shown)

- (1) Mirror Ganging Kit: PMGKIT2440
- (1) Cabinet Ganging Kit: MGKIT, (2) Side Kits: MSMK40D4P

^{*}Modular Mirrors are placed (not ganged) next to recessed installations.

STATUESQUE LIGHTED MIRROR - CURATED



"EMBODYING THE HEIGHTS OF LUXURY, STATELY STYLE, AND REFINED DESIGN, A GRAND LIGHTED MIRROR OFFERS BEAUTIFUL, LUMINOUS SELF-REFLECTION FOR EVERY MOMENT AND MOOD IN THE LUXURY HOME. CAPTURE THE DAY'S INNER AND OUTER BEAUTY AND BRING YOUR BEST SELF TO LIGHT."

DIMENSIONS AND WEIGHT

Dimensions (W x H):

• 86"x 44" (2184 mm x 1118 mm))

Depth: 1-3/4" (44 mm) Net Weight: 140 lbs

CONFIGURABLE OPTIONS

 See Statuesque Custom Mirror Options page 181

FEATURES & BENEFITS

- Dimmable LED task lighting to 1%
- Compatible with most Triac/
 Phase-cut dimmers
- Energy efficient LED lighting (measurements may vary)
- Warm & relaxing light temperature of 3000K that replicate indoor lighting
- Light direction and output eliminate dark shadows, provides bright, even task lighting and rich, saturated tone in your reflection

- Remarkably accurate color rendering with a CRI value of 90+ and R9 of 50+, so you can see your truest reflection
- Dimmable LED task lighting lets you select the ideal brightness for any task, using a standard dimmer that works with existing wiring. The mirror's LED task lighting provides continuously dimmable brightness to 1%
- Flip Installation: the Statuesque Mirror can be mounted either portrait or landscape.
- Constructed to operate in high humidity or damp spaces. ETL/UL
 Certified for damp locations to UL 962, CSA Standard C22.2, No. 250.4

CONSTRUCTION

- Durable rust-free anodized aluminum and glass construction resists intense moisture, ensuring long-lasting beauty
- · Anodized aluminum back frame
- · Quality polished edge mirror
- Diffuser built into the product eliminating the need for plastic diffusers to be purchased separately
- Fully encased lighting construction eliminating exposed LEDs and electrical components
- · Constructed for surface mounting
- Salt Spray Testing ASTM Standard for 300 hours performed to test mirror quality against desilvering and degradation resulting from environmental exposure
- Secure placement: Independent lab testing of mirror and frame mounting to ensure that it meets the standard for safety

Call the Robern Customer Service team for product availability and to receive a freight quote at 1-800-877-2376.



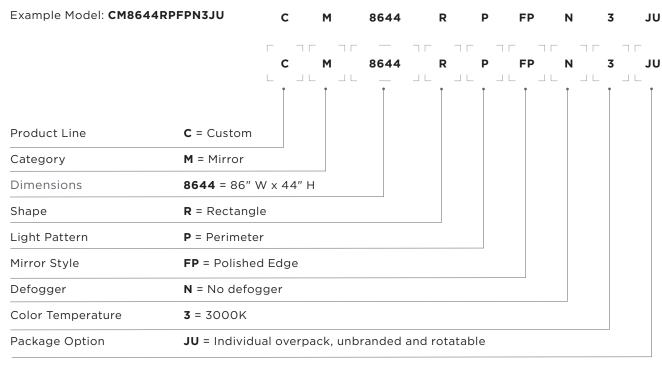


STATUESQUE™ LIGHTED MIRROR - CURATED

INSTALLATION

- Includes all required mounting hardware
- This installation may require more than one person
- Hang in portrait or landscape orientation
- Includes installation hardware with easy installation via Plug and Hang System.
- · Install mirror by plugging into an outlet behind the mirror, eliminating the need to bring back an electrician
- to install or remove making it a cinch for both new construction and renovations. Works in all North American outlets
- Hang the mirror using a pinch cleat mounting system, which provides strength and simplicity to the installation process
- Requires 120 VAC 20 amp GFCI circuit protected wall outlet (configured as detailed in installation instructions)
- Mirror functions using standard residential dimmers and switches, available separately through electrical supply and home improvements centers
- Dimmer recommendation: C.L Dimmers or Caseta Wireless from Lutron
- For on/off (no dimmer) operation a standard wall switch may be substituted in place of the dimmer.

STATUESQUE™ MIRRORS WORKSHEET





STATUESQUE LIGHTED MIRROR - CURATED

 MODEL
 DESCRIPTION / UPGRADE OPTIONS
 PRICE USD
 PRICE CAD

 44" W x 86" H x 1-¾" D (44" W x 86" H)
 \$5,299
 \$7,049

STATUESQUE LIGHTED MIRROR- CUSTOM

Reimagine the Statuesque lighted mirror in your own inimitable style — and size. Design a custom-sized lighted mirror for primary baths, dressing rooms, closets, hallways, and front entries and relish the calm of quiet reflections.

STATUESQUE CUSTOMIZATION OPTIONS

SIZE

Maximum size 60" × 86" portrait or landscape for Rectangle, Pill and Arch

Maximum size 60" × 60" for Round

LIGHT PATTERN









Nightlight

• Defogger

Rectangle

OTHER FEATURES



Perimeter Glow

FRAME



½ inch width

FRAME FINISHES







Round





To request a custom quote email custom@robern.com



Brass

Chrome

Polished Nickel

Matte Black

White

Statuesque Mirror Program Terms & Conditions • Due to the unique qualities of this product, the Statuesque Mirror Program is not part of Robern's standard freight program. Freight will be quoted for each order, custom or otherwise. Custom orders cannot be canceled and are non-returnable. Products shipped and received in accordance with customers' accepted orders are nonrefundable. Purchase orders cannot be adjusted. Robern's Safe Arrival Policy applies. Concealed Damage Policy: Buyer has 15 days to open and inspect product upon receipt and to notify Customer Service via customerservice@robern.com or 800-877-2376. • Robern's Limited Warranty, One-Year Term applies. Limited stock is available for the Model CM8644RPFPN3JU; call for availability (800)-877-2376. Model CM8644RPFPN3JU has a 2-week lead time while supplies last; subsequent back order lead time is 12 -18 weeks. Custom Product lead time is approximately 12 - 18 weeks production.





DISCOVER THE LATEST IN ILLUMINATED MIRRORS WITH INSTINCT - FEATURING CUSTOMIZABLE LIGHTING AND INTUITIVE ON-MIRROR TOUCH CONTROLS FOR EFFORTLESS ADJUSTMENTS TO COLOR TEMPERATURE AND BRIGHTNESS. DESIGNED TO ADAPT TO YOUR EVERY MOOD, INSTINCT PROVIDES THE PERFECT LIGHTING FOR ANY MOMENT. COMPLETE WITH ADVANCED DEFOGGING TECHNOLOGY, A SLEEK, MINIMALIST DESIGN, AND EASY INSTALLATION, INSTINCT BECOMES THE CENTERPIECE OF ANY ROOM, COMBINING SOPHISTICATED STYLE WITH EXCEPTIONAL FUNCTIONALITY.

DIMENSIONS AND WEIGHT

Dimensions (W x H):

- 19-1/8" x 29-1/8" (486 mm x 759 mm)
- 23-1/8" 29-1/8" (587 mm x 759 mm)
- 23-1/8" x 39-1/4" (587 mm x 997 mm)
- 29-1/8" x 39-1/4" (740 mm x 997 mm)
- 29-1/8" x 47-1/8" (740 mm x 1216 mm)
- 29-1/8" x 71-1/8" (740 mm x 1826 mm)
- 35-1/4" (892 mm x 997 mm)
- 35-1/8" x 47-1/8" (892 mm x 1216 mm)
- 47-1/8" x 35-1/8" (1197 mm x 911 mm)
- 59-1/8" x 35-1/8" (1502 mm x 911 mm)
- 30" x 30" (762 mm x 762 mm)
- 39-3%" x 39-3%" (1000 mm x 1000 mm)

Depth: 7/8" (22 mm)

Net Weight: 16 - 50 lbs.

CONFIGURABLE OPTIONS

 Light Patterns: Perimeter Round, Perimeter Rectangle, Edge Lit Rectangle

FEATURES & BENEFITS

- Perimeter and Edge light patterns provide task lighting ideal for grooming and allows you to see yourself in the best light.
- Elegant on-mirror touch controls with TUN™ technology allow user to set the ideal brightness and color temperature for any task (2700K -5600K).
- Defogging technology with auto-off timer ensures a clear reflection and will turn off on its own to save electricity.
- Slim profile with easy push-lock installation.
- Constructed to operate in humid or damp spaces. Certified to UL 8750, CSA Standard C22.2, No. 250.13.



CONSTRUCTION

- Durable rust-free anodized aluminum and glass construction resists intense moisture, ensuring long-lasting beauty
- · Anodized aluminum back frame
- · Quality polished edge mirror
- · Diffuser built into the product eliminating the need for plastic diffusers to be purchased separately
- · Fully encased lighting construction eliminating exposed LEDs and electrical components
- Constructed for surface mounting
- Salt Spray Testing ASTM Standard for 300 hours performed to test mirror quality against desilvering and degradation resulting from environmental exposure
- Secure placement: Independent lab testing of mirror and frame mounting to ensure that it meets the standard for safety.

- This installation may require more than one person
- Hang in portrait orientation (unless the 60" wide which mounts landscape)
- · Includes installation hardware
- · Electrical Enclosure (Power Supply) can be recess mounted behind mirror or remote/surface mounted
- Electrical enclosure includes standard 1/2" knockouts
- Operates on 120V 0.80A max per power supply
- Total power use 51W (LED = 35W, Defogger = 16W)
- Can be installed within a Robern modular array



robern.com/murray-hill

Example Model:		1	M	2030	R	P	FP	D	т
	L	 	M	2030	MF		FP	D	T
Product Line	I = Instinct								
Category	M = Mirror								
Dimensions	0030 = 30" Diameter*		_						
	0040 = 40" Diameter*								
	2030 = 20" W x 30" H								
	2430 = 24" W x 30" H								
	2440 = 24" W x 40" H								
	3040 = 30" W x 40" H								
	3048 = 30" W x 48" H								
	3072 = 30" W x 72" H								
	3640 = 36" W x 40" H								
	3648 = 36" W x 48" H								
	4836 = 48" W x 36" H								
	6036 = 60" W x 36" H								
Shape	C = Circle								
	R = Rectangle								
Light Pattern	P = Perimeter								
	S = Sides								
Mirror Style	FP = Polished Edge								
Defogger	D = Defogger								
Color Temperature	T = TUN (2700K - 5600	OK)						_	

^{*} Only available in perimeter light pattern



robern.com/sculpt

INSTINCT™ LIGHTED MIRRORS

	MODEL	DESCRIPTION / UPGRADE OPTIONS 30" Diameter × %" D	PRICE USD	PRICE CAD
•	IM0030CPFPDT	Perimeter, TUN™	\$1,529	\$2,029
	IM0040CPFPDT	40" Diameter × %" D Perimeter, TUN™	\$1,779	\$2,379
	IM2030RPFPDT	20"W × 30"H x % " D Perimeter, TUN™	\$1,099	\$1,449
•	IM2030RSFPDT	Edge Lit, TUN™	\$999	\$1,329
	IM2430RPFPDT	24″W × 30″H × ⅓″ D Perimeter, TUN™	\$1,329	\$1,749
,	IM2430RSFPDT	Edge Lit, TUN™	\$1,229	\$1,629
		24"W×40"H×%"D		
	IM2440RPFPDT IM2440RSFPDT	Perimeter, TUN™ Edge Lit, TUN™	\$1,429 \$1,329	\$1,899 \$1,749
,	1112440131 FD1	Luge Lit, TON	ф1,329	φ1,743
		30"W × 40"H × 1/8"D		4
7	IM3040RPFPDT IM3040RSFPDT	Perimeter, TUN™ Edge Lit, TUN™	\$1,649 \$1,549	\$2,199 \$2,049
	IMZO 40PDEDDZ	30"W × 48"H × 1/8"D	44 ===	¢2.770
	IM3048RPFPDT IM3048RSFPDT	Perimeter, TUN™ Edge Lit, TUN™	\$1,779 \$1,679	\$2,379 \$2,229





MODEL	DESCRIPTION / UPGRADE OPTIONS	PRICE USD	PRICE CAD
IM3072RPFPDT IM3072RSFPDT	30"W × 72"H × %" D (29-%"W × 72"H) Perimeter, TUN™ Edge Lit, TUN™	\$2,199 \$2,099	\$2,929 \$2,799
IM3640RPFPDT IM3640RSFPDT	36" W × 40" H × 7½" D (35-1½" W × 40" H) Perimeter, TUN™ Edge Lit, TUN™	\$1,779 \$1,679	\$2,379 \$2,229
IM3648RPFPDT IM3648RSFPDT	36"W × 48"H × %" D (35-%"W × 48"H) Perimeter, TUN™ Edge Lit, TUN™	\$1,979 \$1,879	\$2,629 \$2,499
IM4836RPFPDT	48"W × 36"H × ½ " D (48"W × 36"H) Perimeter, TUN™	\$1,979	\$2,629
IM6036RPFPDT	60"W × 36"H × ½ " D (60"W × 36"H) Perimeter, TUN™	\$2,199	\$2,929



SCULPT® LIGHTED MIRRORS



THE SOPHISTICATED INTERPLAY OF PREMIUM TASK LIGHTING AND MUSEUM FRAMES MAKES THE SCULPT LIGHTED MIRROR AN UNDENIABLY EXQUISITE FOCAL POINT IN A VARIETY OF STYLING SPACES.



Scan here to see the full Sculpt Lighted collection

DIMENSIONS AND WEIGHT

Dimensions (W x H):

Slim Museum:

- 25-¼" x 31-¼" (641 mm x 794 mm)
- 25-1/4" x 41-1/4" (641 mm x 1048 mm)
- 31-¼" x 41-¼" (794 mm x 1048 mm)

Chamfer Museum:

- 27" x 33" (686 mm x 838 mm)
- 27" x 43" (686 mm x 1092 mm)
- 33" x 43" (838 mm x 1092 mm)

Frame Depth:

- Slim Museum: 2-1/4"
- Chamfer Museum: 2-5/16"

Net Weight: 28 - 40 lbs.

CONFIGURABLE OPTIONS

- Frame Styles: Slim Museum, Chamfer Museum
- Title 24 Compliant: Title 24
 Compliant and not compliant
- Metal Frame Finishes: Chrome, Polished Nickel, Matte Gold, Matte Black

FEATURES & BENEFITS

- An assortment of styles and sizes to accentuate and meet the needs of a variety of styling spaces
- Museum frames showcase a 3/6" gap between the edge of the mirror and the overall frame. The lighting and gap work together to create an even, uniformed illumination across the frame and finishes while providing ambiance and task lighting
- Museum frames include two frame styles: Chamfer and Slim
 - Slim Museum Frame: for a shadow box effect and to complement a modern aesthetic, the sleek profile creates a minimalist look
 - Chamfer Museum Frame: the angled design adds dimension for a unique look that pairs well with transitional and traditional environments
- Match or coordinate fixtures in your styling space with four popular metal frame finishes: Chrome, Polished Nickel, Matte Gold, Matte Black
- · Create a coordinated ensemble by pairing with Profiles Vanities
- · Warm, relaxing tones (3000K) that replicate indoor lighting
- Light direction and output eliminate dark shadows, provides bright, even task lighting and rich, saturated tone in your reflection
- Remarkably accurate color rendering with a CRI value of 90+ and R9 of 50+, so you can see your truest reflection
- Dimmable LED task lighting to 1% lets you select the ideal brightness for any task, using a standard dimmer that works with existing wiring
- Defogging technology ensures a clear reflection using a standard wall switch
- Compatible with most Triac/Phase-cut dimmers
- Constructed to operate in high humidity or damp spaces. UL Certified for damp locations to UL 962, CSA Standard C22.2.



robern.com/sculpt

SCULPT_® LIGHTED MIRRORS

TITLE 24 COMPLIANT MODELS

- LED mirror models (K) tested and certified to California Title 24 standards and meet JA8 2016 requirements
- The Title 24 certified LED mirror has up to 60% more lumen output than the standard model. This increases the overall brightness of warm white light that illuminates your space and reflection
- Dimmable lighting lets you select the ideal brightness for any task, using a standard dimmer that works with existing wiring. The mirror's LED task lighting exceeds Title 24 requirements (< 10% minimum dimming level) with continuously dimmable brightness to 1%.
- Vacancy and dimmer recommendation: Maestro C.L Dimmer and **Motion Sensor**

CONSTRUCTION

- Frame Construction
 - Plated chrome and polished nickel finishes provide easy upkeep. exceptional durability, and a timeless look that complements any design
 - Anodized matte gold and matte black finish options are easy to maintain and won't chip, peel, or fade - so you can enjoy their beauty for years to come
- Durable rust-free anodized aluminum and glass construction resists intense moisture, ensuring long-lasting beauty
- Anodized aluminum frame
- Quality polished edge mirror
- Constructed for surface mounting
- Salt Spray Testing ASTM Standard for 300 hours performed to test mirror quality against desilvering and degradation resulting from environmental exposure
- Secure placement: Independent lab testing of mirror and frame mounting to ensure that it meets the standard for safety.

- This installation may require more than one person
- Hang in portrait orientation only
- Includes installation hardware with easy installation via Plug and Hang System.
 - · Install mirror by plugging into an outlet behind the mirror, eliminating the need to bring back an electrician to install or remove - making it a cinch for both new construction and renovations. Works in all North American outlets
 - · Hang the mirror using a pinch cleat mounting system, which provides strength and simplicity to the installation process
- Requires 120 VAC 20 amp GFCI circuit protected wall outlet (configured as detailed in installation instructions)

- · Mirror functions (lighting, defogger) operated using standard residential dimmers and switches, available separately through electrical supply and home improvements centers
- Dimmer recommendation: C.L Dimmers or Caseta Wireless from Lutron
- For on/off (no dimmer) operation, a standard wall switch may be substituted in place of the dimmer



SCULPT® LIGHTED MIRROR WORKSHEET

robern.com/sculpt

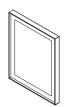
Example Model:	Υ	M	2531	R		P	SM	D		3	K		76
	Y	M		R .	7 F	P] []	D	¬ г	3		¬ Γ	•
Product Line	Y = Sculpt												
Category	M = Mirror												
Dimensions	2531 = 25" W × 31" H 2541 = 25" W × 41" H 2733 = 27" W × 33" H 2743 = 27" W × 43" H 3141 = 31" W × 41" H 3343 = 33" W × 43" H	H H											
Shape	R = Rectange/Squar	re re											
Light Pattern	P = Perimeter												
Mirror Styles	SM = Slim Museum F CM = Chamfer Muse		ıe			_							
Defogger	D = Defogger												
Lighting Option	3 = Warm White (30	00K)											
Title 24 Compliant	_ = Not Title 24 Com K = Title 24 Complia		leave bl	ank wit	h no s	space							
Finishes	76 = Chrome 77 = Polished Nickel 82 = Matte Gold 83 = Matte Black	ı											

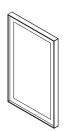
Slim Museum available in 25" x 31" and 31" x 41"; Chamfer Museum available in 27" x 33" and 33" x 43"

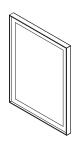


robern.com/sculpt

SCULPT® LIGHTED MIRRORS







	25"W × 31"H × 2-1⁄4" D (25-1⁄4" W × 31-1⁄4" H)		
YM2531RPSMD376	Slim Frame, 3000K, Chrome	\$1,649	\$2,199
YM2531RPSMD377	Slim Frame, 3000K, Polished Nickel	\$1,649	\$2,199
YM2531RPSMD382	Slim Frame, 3000K, Matte Gold	\$1,799	\$2,399
YM2531RPSMD383	Slim Frame, 3000K, Matte Black	\$1,799	\$2,399
YM2531RPSMD3K76	Slim Frame, 3000K, Chrome, Title 24	\$1,799	\$2,399
YM2531RPSMD3K77	Slim Frame, 3000K, Polished Nickel, Title 24	\$1,799	\$2,399
YM2531RPSMD3K82	Slim Frame, 3000K, Matte Gold, Title 24	\$1,999	\$2,649
YM2531RPSMD3K83	Slim Frame, 3000K, Matte Black, Title 24	\$1,999	\$2,649
	25"W × 41"H × 2-1⁄4" D (25-1⁄4" W × 41-1⁄4" H)		
YM2541RPSMD376	Slim Frame, 3000K, Chrome	\$1,999	\$2,649
YM2541RPSMD377	Slim Frame, 3000K, Polished Nickel	\$1,999	\$2,649
YM2541RPSMD382	Slim Frame, 3000K, Matte Gold	\$2,449	\$3,249
YM2541RPSMD383	Slim Frame, 3000K, Matte Black	\$2,449	\$3,249
YM2541RPSMD3K76	Slim Frame, 3000K, Chrome, Title 24	\$2,449	\$3,249
YM2541RPSMD3K77	Slim Frame, 3000K, Polished Nickel, Title 24	\$2,449	\$3,249
YM2541RPSMD3K82	Slim Frame, 3000K, Matte Gold, Title 24	\$2,579	\$3,429
YM2541RPSMD3K83	Slim Frame, 3000K, Matte Black, Title 24	\$2,579	\$3,429
	31"W × 41"H × 2-1⁄4" D (31-1⁄4"W × 41-1⁄4"H)		
YM3141RPSMD376	Slim Frame, 3000K, Chrome	\$2,249	\$2,999
YM3141RPSMD377	Slim Frame, 3000K, Polished Nickel	\$2,249	\$2,999
YM3141RPSMD382	Slim Frame, 3000K, Matte Gold	\$2,629	\$3,499
YM3141RPSMD383	Slim Frame, 3000K, Matte Black	\$2,629	\$3,499
YM3141RPSMD3K76	Slim Frame, 3000K, Chrome, Title 24	\$2,349	\$3,129
YM3141RPSMD3K77	Slim Frame, 3000K, Polished Nickel, Title 24	\$2,349	\$3,129
YM3141RPSMD3K82	Slim Frame, 3000K, Matte Gold, Title 24	\$2,699	\$3,599
YM3141RPSMD3K83	Slim Frame, 3000K, Matte Black, Title 24	\$2,699	\$3,599



FRAME OPTIONS

Slim Frame 5%" frame width

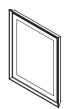
UPGRADE OPTIONS

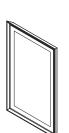
3000K: Warm White

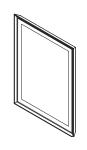
Title 24: Certified for high efficacy in California with up to 60% more lumen output

continued on next page »

SCULPT® LIGHTED MIRRORS







	27"W × 33"H × 2-15/ ₁₆ " D		
YM2733RPCMD376	Chamfer Frame, 3000K, Chrome	\$2,249	\$2,999
YM2733RPCMD377	Chamfer Frame, 3000K, Polished Nickel	\$2,249	\$2,999
YM2733RPCMD382	Chamfer Frame, 3000K, Matte Gold	\$2,629	\$3,499
YM2733RPCMD383	Chamfer Frame, 3000K, Matte Black	\$2,629	\$3,499
YM2733RPCMD3K76	Chamfer Frame, 3000K, Chrome, Title 24	\$2,449	\$3,249
YM2733RPCMD3K77	Chamfer Frame, 3000K, Polished Nickel, Title 24	\$2,449	\$3,249
YM2733RPCMD3K82	Chamfer Frame, 3000K, Matte Gold, Title 24	\$2,749	\$3,649
YM2733RPCMD3K83	Chamfer Frame, 3000K, Matte Black, Title 24	\$2,749	\$3,649
	27" W × 43" H × 2-15/ ₁₆ " D		
YM2743RPCMD376	Chamfer Frame, 3000K, Chrome	\$2,579	\$3,429
YM2743RPCMD377	Chamfer Frame, 3000K, Polished Nickel	\$2,579	\$3,429
YM2743RPCMD382	Chamfer Frame, 3000K, Matte Gold	\$2,879	\$3,829
YM2743RPCMD383	Chamfer Frame, 3000K, Matte Black	\$2,879	\$3,829
YM2743RPCMD3K76	Chamfer Frame, 3000K, Chrome, Title 24	\$2,699	\$3,599
YM2743RPCMD3K77	Chamfer Frame, 3000K, Polished Nickel, Title 24	\$2,699	\$3,599
YM2743RPCMD3K82	Chamfer Frame, 3000K, Matte Gold, Title 24	\$3,079	\$4,099
YM2743RPCMD3K83	Chamfer Frame, 3000K, Matte Black, Title 24	\$3,079	\$4,099
	33" W × 43" H × 2-15/ ₁₆ " D		
YM3343RPCMD376	Chamfer Frame, 3000K, Chrome	\$2,249	\$2,999
YM3343RPCMD377	Chamfer Frame, 3000K, Polished Nickel	\$2,249	\$2,999
YM3343RPCMD382	Chamfer Frame, 3000K, Matte Gold	\$2,629	\$3,499
YM3343RPCMD383	Chamfer Frame, 3000K, Matte Black	\$2,629	\$3,499
YM3343RPCMD3K76	Chamfer Frame, 3000K, Chrome, Title 24	\$2,349	\$3,129
YM3343RPCMD3K77	Chamfer Frame, 3000K, Polished Nickel, Title 24	\$2,349	\$3,129
YM3343RPCMD3K82	Chamfer Frame, 3000K, Matte Gold, Title 24	\$2,699	\$3,599



FRAME OPTIONS

Chamfer Frame 1-1/2" frame width

UPGRADE OPTIONS

3000K: Warm White

Title 24: Certified for high efficacy in California with up to 60% more lumen output

continued on next page »



AiO_® LIGHTED MIRRORS





FOR A MIRROR WITH A MINIMALIST AESTHETIC THAT PROVIDES THE PERFECT TASK LIGHTING AND IS EASY TO USE, OUR AIO LIGHTED MIRROR COMBINES A MIRROR, WARM OR COOL TASK LIGHTING, INTEGRATED USB PORTS AND FINE-TUNED AUDIO CAPABILITY FOR A CONNECTED EXPERIENCE IN YOUR STYLING SPACE.



Scan here to see the full AiO collection

DIMENSIONS AND WEIGHT

Dimensions (W x H):

- 23-1/8" x 29-7/8" (587 mm x 759 mm)
- 23-1/8" x 39-1/4" (587 mm x 997 mm)
- 23-1/8" x 69-7/8" (587 mm x 1775 mm)
- 29-1/8" x 29-7/8" (740 mm x 759 mm)
- 29-1/8" x 39-1/4" (740 mm x 997 mm)
- 29-1/8" x 69-7/8" (740 mm x 1775 mm)
- 35-1/8" x 29-7/8" (892 mm x 759 mm)
- 35-1/8" x 39-1/4" (892 mm x 997 mm)
- 35-1/8" x 69-7/8" (892 mm x 1775 mm)

Depth: 1-1/2" (38 mm)

Net Weight: 45 - 75 lbs.

CONFIGURABLE OPTIONS

- Audio Upgrade: OM audio or non-audio version
- Lighting Options: Warm White (3000K) or Cool White (4000K)

FEATURES & BENEFITS

 OM_® Audio: built-in speakers with a range up to 30 feet with

- a 2-channel stereo at 20 watts/channel. Bluetooth connectivity supports most Android and iOS devices. Volume controlled by device
- LUM. Lighting: integrated dimmable LED lights and one-touch lighting control with capacitive-touch switch built into the mirror
- Choose between warm, relaxing tones (3000K) that replicate indoor lighting or cool, invigorating tones (4000K), which simulate bright daylight
- Light direction and output eliminate dark shadows, provides bright, even task lighting and rich, saturated tone in your reflection
- Remarkably accurate color rendering with a CRI value of 90+ and R9 of 50+, so you can see your truest reflection
- Dimmable LED task lighting lets you select the ideal brightness for any task, using a standard dimmer that works with existing wiring
- Includes two USB charging ports
- Constructed to operate in high humidity or damp spaces. ETL Certified for damp locations to UL 962, CSA Standard C22.2, No. 12-82

CONSTRUCTION

- Durable rust-free anodized aluminum and glass construction resists intense moisture, ensuring long-lasting beauty
- Powder coated steel back frame
- Quality polished edge mirror
- Constructed for surface mounting

- This installation may require more than one person
- · Hang in portrait orientation only
- Single field wire installation; hardwire to a wall or a switch (120 VAC 60 Hz 1.2A)
- 1/2" conduit (7/8" actual) electrical knockout
- Includes installation hardware with easy installation via Pinch Cleat Mounting System and back pan design for easy wiring



AIO® LIGHTED MIRROR WORKSHEET

Example Model: A M 2430 R FP A W

	A M L J L J	コヒ	R F	P		•
Product Line	A = AiO					
Category	M = Mirror					
Dimensions	2430 = 24" W × 30" H 2440 = 24" W × 40" H 2470 = 24" W × 70" H*					
	3030 = 30" W × 30" H 3040 = 30" W × 40" H					
	3070 = 30" W × 70" H* 3630 = 36" W × 30" H 3640 = 36" W × 40" H 3670 = 36" W × 70" H*					
Capacitive-Touch	R = Right					
Mirror Style	FP = Polished Edge					
Audio Options	_ = None — leave blank with no space A = OM _® Audio					
Lighting Options	W = Warm White (2700K) _ = Cool White (4000K) — leave blank wi	ith no s	space		1	

^{* 70&}quot; H not available with OM Audio



MAGNIFICATION MIRRORS



AiO_® LIGHTED MIRRORS

robern.com/aio

24"W x 30"H x 1-½"D (23-½"W x 29-½"H) AM2430RFPW LUM Lighting, 2700K (shown) \$2,249 \$2,999 AM2430RFPAW LUM Lighting, 4000K \$2,779 \$3,699 AM2430RFPA LUM Lighting, 4000K, OM Audio \$2,779 \$3,699 24"W x 40"H x 1-½"D (23-½"W x 39-½"H) AM2440RFPW LUM Lighting, 2700K (shown) \$2,599 \$3,449 AM2440RFPW LUM Lighting, 2700K (shown) \$2,599 \$3,449 AM2440RFPAW LUM Lighting, 2700K, OM Audio \$2,599 \$3,449 AM2440RFPAW LUM Lighting, 2700K, OM Audio \$3,299 \$4,379 AM2440RFPA LUM Lighting, 2700K, OM Audio \$3,299 \$4,379 AM2440RFPA LUM Lighting, 4000K, OM Audio \$3,299 \$4,379 24"W x 70"H x 1-½"D (29-½"W x 69-½"H) AM3030RFPW LUM Lighting, 2700K (shown) \$2,449 \$3,249 AM3030RFP LUM Lighting, 4000K \$2,449 \$3,249 AM3030RFPAW LUM Lighting, 4000K, OM Audio \$3,099 \$4,129 AM3030RFPA LUM Lighting, 2700K, OM Audio \$3,099 \$4,129 AM3040RFPW LUM Lighting, 2700K (shown) \$2,779 \$3,699 AM3040RFPW LUM Lighting, 2700K (shown) \$2,779 \$3,699 AM3040RFPW LUM Lighting, 2700K, OM Audio \$3,499 \$4,649 AM3040RFPAW LUM Lighting, 4000K, OM Audio \$3,499 \$4,649		MODEL	DESCRIPTION / UPGRADE OPTIONS	PRICE USD	PRICE CAD
AM2430RFP LUM Lighting, 4000K \$2,249 \$2,999 AM2430RFPAW LUM Lighting, 2700K, OM® Audio \$2,779 \$3,699 AM2430RFPA LUM Lighting, 4000K, OM Audio \$2,779 \$3,699 24"W × 40"H × 1-½"D (23-½"W × 39-½"H) AM2440RFPW LUM Lighting, 2700K (shown) \$2,599 \$3,449 AM2440RFP LUM Lighting, 4000K \$2,599 \$3,449 AM2440RFPAW LUM Lighting, 2700K, OM Audio \$3,299 \$4,379 AM2440RFPA LUM Lighting, 4000K, OM Audio \$3,299 \$4,379 24"W × 70"H × 1-½"D (23-½"W × 69-½"H) AM2470RFP LUM Lighting, 4000K \$4,779 \$6,349 AM3030RFPW LUM Lighting, 4000K \$2,449 \$3,249 AM3030RFP LUM Lighting, 2700K (shown) \$2,449 \$3,249 AM3030RFPAW LUM Lighting, 2700K, OM Audio \$3,099 \$4,129 AM3030RFPA LUM Lighting, 2700K, OM Audio \$3,099 \$4,129 AM3040RFPAW LUM Lighting, 2700K (shown) \$2,779 \$3,699 AM3040RFPW LUM Lighting, 2700K (shown) \$2,779 \$3,699 AM3040RFPAW LUM Lighting, 2700K, OM Audio \$3,499 \$4,649			24"W × 30"H × 1-½"D (23-½"W × 29-¾"H)		
AM2430RFPAW AM2430RFPAW AM2430RFPA LUM Lighting, 2700K, OM & Audio \$2,779 \$3,699 24"W × 40"H × 1-½"D (23-½"W × 39-½"H) AM2440RFPW AM2440RFPW AM2440RFPAW AM2440RFPAW LUM Lighting, 2700K (shown) AM2440RFPAW AM2470RFP LUM Lighting, 4000K AM2470RFP AM3030RFPAW AM3030RFPAW AM3030RFPAW AM3030RFPAW AM3030RFPAW AM3030RFPAW AM3030RFPAW AM3030RFPAW AM3040RFPAW AM3040RFPW AM3040RFPW AM3040RFPW AM3040RFPAW A		AM2430RFPW	LUM _® Lighting, 2700K (shown)	\$2,249	\$2,999
AM2430RFPA LUM Lighting, 4000K, OM Audio \$2,779 \$3,699 24"W × 40"H × 1-½"D (23-½"W × 39-½"H) AM2440RFPW LUM Lighting, 2700K (shown) \$2,599 \$3,449 AM2440RFPAW LUM Lighting, 2700K, OM Audio \$3,299 \$4,379 AM2440RFPA LUM Lighting, 4000K, OM Audio \$3,299 \$4,379 24"W × 70"H × 1-½"D (23-½"W × 69-½"H) AM2470RFP LUM Lighting, 4000K \$4,779 \$6,349 AM3030RFPW LUM Lighting, 2700K (shown) AM3030RFPA LUM Lighting, 2700K (shown) AM3030RFPA LUM Lighting, 2700K, OM Audio \$3,099 \$4,129 AM3030RFPA LUM Lighting, 4000K, OM Audio \$3,099 \$4,129 AM3030RFPA LUM Lighting, 2700K (shown) AM3040RFPW LUM Lighting, 2700K (shown) AM3040RFPW LUM Lighting, 2700K (shown) AM3040RFPW LUM Lighting, 2700K (shown) AM3040RFPA LUM Lighting, 2700K (shown) AM3040RFPA LUM Lighting, 4000K AM3040RFPA LUM Lighting, 2700K, OM Audio AM3040RFPA LUM Lighting, 2700K, OM Audio \$3,499 \$4,649 AM3040RFPA LUM Lighting, 4000K, OM Audio \$3,499 \$4,649 AM3040RFPA LUM Lighting, 4000K, OM Audio \$3,499 \$4,649		AM2430RFP	LUM Lighting, 4000K	\$2,249	\$2,999
24"W × 40"H × 1-½"D (23-¾"W × 39-¾"H) AM2440RFPW LUM Lighting, 2700K (shown) \$2,599 \$3,449 AM2440RFPAW LUM Lighting, 4000K \$3,299 \$4,379 AM2440RFPA LUM Lighting, 4000K, OM Audio \$3,299 \$4,379 AM2440RFPA LUM Lighting, 4000K, OM Audio \$3,299 \$4,379 24"W × 70"H × 1-½"D (23-¾"W × 69-¾"H) AM2470RFP LUM Lighting, 4000K \$4,779 \$6,349 AM3030RFPW LUM Lighting, 2700K (shown) AM3030RFP LUM Lighting, 4000K \$2,449 \$3,249 AM3030RFPA LUM Lighting, 4000K AM3030RFPA LUM Lighting, 4000K, OM Audio AM3030RFPA LUM Lighting, 4000K, OM Audio AM3030RFPA LUM Lighting, 4000K, OM Audio AM3040RFPW LUM Lighting, 4000K, OM Audio AM3040RFPW LUM Lighting, 2700K (shown) AM3040RFPW LUM Lighting, 2700K (shown) AM3040RFPA LUM Lighting, 2700K (shown) AM3040RFPA LUM Lighting, 2700K, OM Audio AM3040RFPA LUM Lighting, 4000K AM3040RFPA LUM Lighting, 4000K AM3040RFPA LUM Lighting, 4000K AM3040RFPA LUM Lighting, 4000K AM3040RFPA LUM Lighting, 4000K, OM Audio A		AM2430RFPAW	LUM Lighting, 2700K, OM _® Audio	\$2,779	\$3,699
AM2440RFPW LUM Lighting, 2700K (shown) \$2,599 \$3,449 AM2440RFP LUM Lighting, 4000K \$2,599 \$3,449 AM2440RFPAW LUM Lighting, 2700K, OM Audio \$3,299 \$4,379 AM2440RFPA LUM Lighting, 4000K, OM Audio \$3,299 \$4,379 24"W × 70"H × 1-½"D (23-½"W × 69-½"H) AM2470RFP LUM Lighting, 4000K \$4,779 \$6,349 LUM Lighting, 4000K \$4,779 \$6,349 AM3030RFPW LUM Lighting, 2700K (shown) \$2,449 \$3,249 AM3030RFPA LUM Lighting, 2700K, OM Audio \$3,099 \$4,129 AM3030RFPA LUM Lighting, 4000K, OM Audio \$3,099 \$4,129 AM3040RFPA LUM Lighting, 4000K (shown) \$2,779 \$3,699 AM3040RFPW LUM Lighting, 2700K (shown) \$2,779 \$3,699 AM3040RFPW LUM Lighting, 4000K \$2,779 \$3,699 AM3040RFPA LUM Lighting, 2700K, OM Audio \$3,499 \$4,649 AM3040RFPA LUM Lighting, 2700K, OM Audio \$3,499 \$4,649 AM3040RFPA LUM Lighting, 4000K, OM Audio \$3,499 \$4,649	·	AM2430RFPA	LUM Lighting, 4000K, OM Audio	\$2,779	\$3,699
AM2440RFP LUM Lighting, 4000K \$2,599 \$3,449 AM2440RFPAW LUM Lighting, 2700K, OM Audio \$3,299 \$4,379 AM2440RFPA LUM Lighting, 4000K, OM Audio \$3,299 \$4,379 24"W × 70"H × 1-½"D (23-½"W × 69-½"H) AM2470RFP LUM Lighting, 4000K \$4,779 \$6,349 LUM Lighting, 4000K \$4,779 \$6,349 AM3030RFPW LUM Lighting, 2700K (shown) \$2,449 \$3,249 AM3030RFPA LUM Lighting, 2700K, OM Audio \$3,099 \$4,129 AM3030RFPA LUM Lighting, 4000K, OM Audio \$3,099 \$4,129 AM3040RFPA LUM Lighting, 2700K (shown) \$2,779 \$3,699 AM3040RFPW LUM Lighting, 4000K \$2,779 \$3,699 AM3040RFPA LUM Lighting, 4000K \$2,779 \$3,699 AM3040RFPA LUM Lighting, 2700K (shown) \$2,779 \$3,699 AM3040RFPA LUM Lighting, 2700K, OM Audio \$3,499 \$4,649 AM3040RFPA LUM Lighting, 2700K, OM Audio \$3,499 \$4,649 AM3040RFPA LUM Lighting, 4000K, OM Audio \$3,499 \$4,649 30"W × 70"H × 1-½"D (29-½"W × 69-½"H)	_		24"W × 40"H × 1-½"D (23-½"W × 39-¼"H)		
AM2440RFPAW LUM Lighting, 2700K, OM Audio \$3,299 \$4,379 AM2440RFPA LUM Lighting, 4000K, OM Audio \$3,299 \$4,379 24"W × 70"H × 1-½"D (23-¾"W × 69-¾"H) AM2470RFP LUM Lighting, 4000K \$4,779 \$6,349 30"W × 30"H × 1-½"D (29-½"W × 29-¾"H) AM3030RFPW LUM Lighting, 2700K (shown) \$2,449 \$3,249 AM3030RFP LUM Lighting, 4000K \$2,449 \$3,249 AM3030RFPAW LUM Lighting, 2700K, OM Audio \$3,099 \$4,129 AM3030RFPA LUM Lighting, 4000K, OM Audio \$3,099 \$4,129 AM3040RFPA LUM Lighting, 4000K, OM Audio \$2,779 \$3,699 AM3040RFPW LUM Lighting, 2700K (shown) \$2,779 \$3,699 AM3040RFPAW LUM Lighting, 4000K AM3040RFPAW LUM Lighting, 4000K AM3040RFPAW LUM Lighting, 2700K, OM Audio \$3,499 \$4,649 AM3040RFPAW LUM Lighting, 2700K, OM Audio \$3,499 \$4,649 AM3040RFPAW LUM Lighting, 4000K, OM Audio \$3,499 \$4,649 30"W × 70"H × 1-½"D (29-½"W × 69-½"H)		AM2440RFPW	LUM Lighting, 2700K (shown)	\$2,599	\$3,449
AM2440RFPA LUM Lighting, 4000K, OM Audio \$3,299 \$4,379 24"W × 70"H × 1-½"D (23-½"W × 69-½"H) AM2470RFP LUM Lighting, 4000K \$4,779 \$6,349 30"W × 30"H × 1-½"D (29-½"W × 29-½"H) AM3030RFPW LUM Lighting, 2700K (shown) \$2,449 \$3,249 AM3030RFPA LUM Lighting, 4000K, OM Audio \$3,099 \$4,129 AM3030RFPA LUM Lighting, 4000K, OM Audio \$3,099 \$4,129 AM3040RFPW LUM Lighting, 2700K (shown) \$2,779 \$3,699 AM3040RFPW LUM Lighting, 2700K (shown) \$2,779 \$3,699 AM3040RFPW LUM Lighting, 4000K \$2,779 \$3,699 AM3040RFPAW LUM Lighting, 2700K, OM Audio \$3,499 \$4,649 AM3040RFPA LUM Lighting, 4000K, OM Audio \$3,499 \$4,649 AM3040RFPA LUM Lighting, 4000K, OM Audio \$3,499 \$4,649 30"W × 70"H × 1-½"D (29-½"W × 69-½"H)		AM2440RFP	LUM Lighting, 4000K	\$2,599	\$3,449
24"W × 70"H × 1-½"D (23-½"W × 69-7½"H) 30"W × 30"H × 1-½"D (29-½"W × 29-7½"H) AM3030RFPW LUM Lighting, 2700K (shown) \$2,449 \$3,249 AM3030RFPAW LUM Lighting, 4000K \$2,449 \$3,249 AM3030RFPAW LUM Lighting, 2700K, OM Audio \$3,099 \$4,129 AM3030RFPA LUM Lighting, 4000K, OM Audio \$3,099 \$4,129 30"W × 40"H × 1-½"D (29-½"W × 39-½"H) AM3040RFPW LUM Lighting, 2700K (shown) \$2,779 \$3,699 AM3040RFPW LUM Lighting, 4000K \$2,779 \$3,699 AM3040RFPAW LUM Lighting, 2700K, OM Audio \$3,499 \$4,649 AM3040RFPAW LUM Lighting, 4000K, OM Audio \$3,499 \$4,649 30"W × 70"H × 1-½"D (29-½"W × 69-½"H)		AM2440RFPAW	LUM Lighting, 2700K, OM Audio	\$3,299	\$4,379
AM2470RFP LUM Lighting, 4000K \$4,779 \$6,349 30"W × 30"H × 1-½"D (29-½"W × 29-½"H) AM3030RFPW LUM Lighting, 2700K (shown) \$2,449 \$3,249 AM3030RFPA LUM Lighting, 4000K \$2,449 \$3,249 AM3030RFPA LUM Lighting, 2700K, OM Audio \$3,099 \$4,129 AM3030RFPA LUM Lighting, 4000K, OM Audio \$3,099 \$4,129 30"W × 40"H × 1-½"D (29-½"W × 39-½"H) AM3040RFPW LUM Lighting, 2700K (shown) \$2,779 \$3,699 AM3040RFPA LUM Lighting, 4000K \$2,779 \$3,699 AM3040RFPAW LUM Lighting, 2700K, OM Audio \$3,499 \$4,649 AM3040RFPA LUM Lighting, 4000K, OM Audio \$3,499 \$4,649 30"W × 70"H × 1-½"D (29-½"W × 69-½"H)	•	AM2440RFPA	LUM Lighting, 4000K, OM Audio	\$3,299	\$4,379
30"W × 30"H × 1-½"D (29-1/6"W × 29-7/6"H) AM3030RFPW AM3030RFP LUM Lighting, 2700K (shown) AM3030RFPAW AM3030RFPAW LUM Lighting, 2700K, OM Audio AM3030RFPA LUM Lighting, 4000K, OM Audio 30"W × 40"H × 1-½"D (29-1/6"W × 39-1/4"H) AM3040RFPW AM3040RFPAW LUM Lighting, 2700K (shown) AM3040RFPAW AM3040RFPAW LUM Lighting, 2700K, OM Audio 33,499 \$4,649 AM3040RFPA LUM Lighting, 4000K, OM Audio \$3,499 \$4,649 30"W × 70"H × 1-½"D (29-1/6"W × 69-7/6"H)			24"W × 70"H × 1-½"D (23-½"W × 69-½"H)		
AM3030RFPW AM3030RFP LUM Lighting, 2700K (shown) AM3030RFP LUM Lighting, 4000K AM3030RFPAW LUM Lighting, 2700K, OM Audio AM3030RFPAW LUM Lighting, 4000K, OM Audio 33,099 \$4,129 30"W × 40"H × 1-½"D (29-½"W × 39-½"H) AM3040RFPW LUM Lighting, 2700K (shown) AM3040RFPAW LUM Lighting, 4000K AM3040RFPAW LUM Lighting, 2700K, OM Audio AM3040RFPAW LUM Lighting, 2700K, OM Audio 33,499 \$4,649 30"W × 70"H × 1-½"D (29-½"W × 69-½"H)		AM2470RFP	LUM Lighting, 4000K	\$4,779	\$6,349
AM3030RFP LUM Lighting, 4000K \$2,449 \$3,249 AM3030RFPAW LUM Lighting, 2700K, OM Audio \$3,099 \$4,129 AM3030RFPA LUM Lighting, 4000K, OM Audio \$3,099 \$4,129 30"W × 40"H × 1-½"D (29-1/6" W × 39-1/4" H) AM3040RFPW LUM Lighting, 2700K (shown) \$2,779 \$3,699 AM3040RFPA LUM Lighting, 4000K \$2,779 \$3,699 AM3040RFPAW LUM Lighting, 2700K, OM Audio \$3,499 \$4,649 AM3040RFPA LUM Lighting, 4000K, OM Audio \$3,499 \$4,649 30"W × 70"H × 1-1/2"D (29-1/6" W × 69-1/6" H)	,		30″W × 30″H × 1-½″D (29-⅓″W × 29-⅙″H)		
AM3030RFPAW LUM Lighting, 2700K, OM Audio \$3,099 \$4,129 30"W × 40"H × 1-½"D (29-½"W × 39-½"H) AM3040RFPW LUM Lighting, 2700K (shown) \$2,779 \$3,699 AM3040RFP LUM Lighting, 4000K \$2,779 \$3,699 AM3040RFPAW LUM Lighting, 2700K, OM Audio \$3,499 \$4,649 AM3040RFPA LUM Lighting, 4000K, OM Audio \$3,499 \$4,649 AM3040RFPA LUM Lighting, 4000K, OM Audio \$3,499 \$4,649		AM3030RFPW	LUM Lighting, 2700K (shown)	\$2,449	\$3,249
AM3030RFPA LUM Lighting, 4000K, OM Audio \$3,099 \$4,129 30"W × 40"H × 1-½"D (29-½"W × 39-½"H) AM3040RFPW LUM Lighting, 2700K (shown) \$2,779 \$3,699 AM3040RFP LUM Lighting, 4000K \$2,779 \$3,699 AM3040RFPAW LUM Lighting, 2700K, OM Audio \$3,499 \$4,649 AM3040RFPA LUM Lighting, 4000K, OM Audio \$3,499 \$4,649 30"W × 70"H × 1-½"D (29-½"W × 69-½"H)		AM3030RFP	LUM Lighting, 4000K	\$2,449	\$3,249
30"W × 40"H × 1-½"D (29-½"W × 39-¼"H) AM3040RFPW LUM Lighting, 2700K (shown) \$2,779 \$3,699 AM3040RFP LUM Lighting, 4000K \$2,779 \$3,699 AM3040RFPAW LUM Lighting, 2700K, OM Audio \$3,499 \$4,649 AM3040RFPA LUM Lighting, 4000K, OM Audio \$3,499 \$4,649 30"W × 70"H × 1-½"D (29-½"W × 69-½"H)		AM3030RFPAW	LUM Lighting, 2700K, OM Audio	\$3,099	\$4,129
AM3040RFPW LUM Lighting, 2700K (shown) \$2,779 \$3,699 AM3040RFP LUM Lighting, 4000K \$2,779 \$3,699 AM3040RFPAW LUM Lighting, 2700K, OM Audio \$3,499 \$4,649 AM3040RFPA LUM Lighting, 4000K, OM Audio \$3,499 \$4,649 30"W × 70"H × 1-½"D (29-½"W × 69-½"H)	4	AM3030RFPA	LUM Lighting, 4000K, OM Audio	\$3,099	\$4,129
AM3040RFP LUM Lighting, 4000K \$2,779 \$3,699 AM3040RFPAW LUM Lighting, 2700K, OM Audio \$3,499 \$4,649 AM3040RFPA LUM Lighting, 4000K, OM Audio \$3,499 \$4,649 30"W × 70"H × 1-½"D (29-½"W × 69-½"H)	\sim		30″W × 40″H × 1-½″D (29-⅓″W × 39-¼″H)		
AM3040RFPAW LUM Lighting, 2700K, OM Audio \$3,499 \$4,649 LUM Lighting, 4000K, OM Audio \$3,499 \$4,649 30"W × 70"H × 1-½"D (29-½"W × 69-½"H)		AM3040RFPW	LUM Lighting, 2700K (shown)	\$2,779	\$3,699
AM3040RFPA LUM Lighting, 4000K, OM Audio \$3,499 \$4,649 30"W × 70"H × 1-½"D (29-½"W × 69-½"H)		AM3040RFP	LUM Lighting, 4000K	\$2,779	\$3,699
30"W × 70"H × 1-½"D (29-1/8"W × 69-7/8"H)		AM3040RFPAW	LUM Lighting, 2700K, OM Audio	\$3,499	\$4,649
	\sim 1	AM3040RFPA	LUM Lighting, 4000K, OM Audio	\$3,499	\$4,649
		AM3070RFP		\$5,129	\$6,829

UPGRADE OPTIONS

2700K: Warm White 4000K: Cool White

OM Audio: Embedded in the cabinet are invisible speakers, a sound source with high-quality resonance

you can feel but can't see.





robern.com/aio

\$5,399

\$7,179

AiO_® LIGHTED MIRRORS

DDEL	DESCRIPTION / UPGRADE OPTIONS	PRICE USD	PRICE CAD
	36"W×30"H×1-½"D (35-½"W×29-½"H)		
M3630RFPW	LUM Lighting, 2700K (shown)	\$2,699	\$3,599
M3630RFP	LUM Lighting, 4000K	\$2,699	\$3,599
M3630RFPAW	LUM Lighting, 2700K, OM Audio	\$3,399	\$4,529
M3630RFPA	LUM Lighting, 4000K, OM Audio	\$3,399	\$4,529
	36″W × 40″H × 1-½″D (35-½″W × 39-¼″H)		
M3640RFPW	LUM Lighting, 2700K (shown)	\$3,099	\$4,129
M3640RFP	LUM Lighting, 4000K	\$3,099	\$4,129
M3640RFPAW	LUM Lighting, 2700K, OM Audio	\$3,499	\$5,129
M3640RFPA	LUM Lighting, 4000K, OM Audio	\$3,849	\$5,129
	36"W × 70"H × 1-½"D (35-1/8"W × 69-7/8"H)		

LUM Lighting, 4000K

UPGRADE OPTIONS

2700K: Warm White 4000K: Cool White

OM Audio: Embedded in the cabinet are invisible speakers, a sound source with high-quality resonance you can feel but can't see.

AM3670RFP



VITALITY® LIGHTED MIRRORS



PERFECT LIGHT IS NOW WITHIN REACH.
THE VITALITY LIGHTED MIRROR COLLECTION ENHANCES
YOUR EVERYDAY ROUTINE WITH THE HIGHEST QUALITY
OF LIGHTING IN ITS CLASS.



Scan here to see the full Vitality collection

Inset

DIMENSIONS AND WEIGHT

Dimensions (W x H):

- 30" (762 mm) Diameter
- 40" (1016 mm) Diameter
- 24" x 30" (610 mm x 762 mm)
- 24" x 30" (610 mm x 762 mm)
- 30" x 30" (762 mm x 762 mm)
- 30" x 40" (762 mm x 1016 mm)
- 36" x 30" (914 mm x 762 mm)
- 36" x 40" (914 mm x 1016 mm)
- 48" x 36" (1219 mm x 914 mm)

Title 24 Dimensions (W X H):

- 24" x 30" (610 mm x 762 mm)
- 24" x 40" (610 mm x 1016 mm)
- 30" x 40" (762 mm x 1016 mm)
- 36" x 40" (914 mm x 1016 mm)

Depth: 1-3/4" (45 mm) Net Weight: 23-45 lbs

CONFIGURABLE OPTIONS

- Light Patterns: Perimeter Round, Perimeter Rectangle, Edge Lit Rectangle, Column Rectangle, Inset Round, Glow Rectangle
- Lighting Options: Warm White (3000K) for Perimeter, Glow, Edge Lit, Inset, Column or Cool White (4000K) for Inset, Column

FEATURES & BENEFITS

- Choose between warm, relaxing tones (3000K) that replicate indoor lighting or cool, invigorating tones (4000K), which simulate bright daylight
- Light direction and output eliminate dark shadows, provides bright, even task lighting and rich, saturated tone in your reflection
- Remarkably accurate color rendering with a CRI value of 90+ and R9 of 50+, so you can see your truest reflection
- Dimmable LED task lighting when paired with a third party dimmer allows user to smoothly adjust light output down to 1%.
- Defogging technology ensures a clear reflection using a standard wall switch
- Flip Installation: the 48" x 36" mirror can be flipped to 36" x 48" to give
 two size options for a home. By purchasing this mirror option, you not
 only get the choice to pick the size that meets your needs, it gives you
 the freedom to change orientation later.
- Compatible with most Triac/Phase-cut dimmers; 0-10V for custom projects
- Select models tested and certified to California Title 24 standards and meets JA8 2016 requirements
- Constructed to operate in high humidity or damp spaces. ETL/UL
 Certified for damp locations to UL 962, CSA Standard C22.2, No. 250.4



robern.com/vitality

VITALITY® LIGHTED MIRRORS

TITLE 24 COMPLIANT MODELS (Models that support Title 24 Compliance)

- LED mirror models (K) tested and certified to California Title 24 standards and meets JA8 2016 requirements
- The Title 24 certified LED mirror has up to 60% more lumen output than the standard model. This increases the overall brightness of warm white light that illuminates your space and reflection
- The mirror's LED task lighting exceeds Title 24 requirements (< 10% minimum dimming level) with continuously dimmable brightness to 1%
- · Vacancy and dimmer recommendation: Maestro C.L Dimmer and Motion Sensor

CONSTRUCTION

- Durable rust-free anodized aluminum and glass construction resists intense moisture, ensuring long-lasting beauty
- Anodized aluminum back frame
- · Quality polished edge mirror
- · Diffuser built into the product eliminating the need for plastic diffusers to be purchased separately
- Fully encased lighting construction eliminating exposed LEDs and electrical components
- Constructed for surface mounting
- Salt Spray Testing ASTM Standard for 300 hours performed to test mirror quality against desilvering and degradation resulting from environmental exposure
- Secure placement: Independent lab testing of mirror and frame mounting to ensure that it meets the standard for safety.

- This installation may require more than one person
- Hang in portrait orientation
- Includes installation hardware with easy installation via Plug and Hang System.
 - Install mirror by plugging into an outlet behind the mirror, eliminating the need to bring back an electrician to install or remove making it a cinch for both new construction and renovations. Works in all North American outlets
 - Hang the mirror using a pinch cleat mounting system, which provides strength and simplicity to the installation process
- Requires 120 VAC 20 amp GFCI circuit protected wall outlet (configured as detailed in installation instructions)
- Mirror functions (lighting, defogger) operated using standard residential dimmers and switches, available separately through electrical supply and home improvements centers
- Dimmer recommendation: C.L Dimmers or Caseta Wireless from Lutron
- For on/off (no dimmer) operation a standard wall switch may be substituted in place of the dimmer



•

VITALITY® LIGHTED MIRROR WORKSHEET

robern.com/vitality

Example Model:	Y	М	0030		С	P	FP	D	3	Р	K
	Y	M		¬	¬	¬ -	FP	D			
Product Line	Y = Vitality										
Category	M = Mirror										
Dimensions (Round)	0030 = 30" Diamet 0040 = 40" Diamet										
Dimensions	2430 = 24" W × 30 2440 = 24" W × 40 3030 = 30" W × 30 3040 = 30" W × 40 3630 = 36" W × 30 3640 = 36" W × 40 4836 = 48" W × 36)" H)" H**)" H " H)" H									
Shape	C = Round R = Rectangle/Squa	are									
Light Pattern	P = Perimeter S = Edge Lit* C = Column* I = Inset G = Glow*				_						
Mirror Style	FP = Polished Edge)									
Defogger	D = Defogger										
Lighting Options	3 = Warm White (30 4 = Cool White (40										
Flippable (48" × 36" only)	Blank = Not Flippak P = Flippable	ble									
Title 24 Compliant	_ = Not Title 24 Cor K = Title 24 Complia		· leave b	lank v	vith no	space					

^{*} Only available on rectangle models

^{**} Column and Inset only

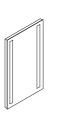
VITALITY® LIGHTED MIRRORS

robern.com/vitality












_				
	MODEL	DESCRIPTION / UPGRADE OPTIONS	PRICE USD	PRICE CAD
		30" Diameter × 1-3/4" D		
	YM0030CPFPD3	Perimeter, 3000K	\$1,279	\$1,699
	YM0030CIFPD3	Inset, 3000K (shown)	\$1,329	\$1,779
	YM0030CIFPD4	Inset, 4000K	\$1,329	\$1,779
		40" Diameter × 1-3/4" D		
	YM0040CPFPD3	Perimeter, 3000K (shown)	\$1,529	\$2,029
	YM0040CIFPD3	Inset, 3000K	\$1,649	\$2,199
	YM0040CIFPD4	Inset, 4000K	\$1,649	\$2,199
		24" W × 30" H × 1-3/4" D		
	YM2430RCFPD3	Column, 3000K	\$899	\$1,199
	YM2430RCFPD4	Column, 4000K	\$899	\$1,199
	YM2430RGFPD3	Glow, 3000K	\$1,049	\$1,399
	YM2430RSFPD3	Edge Lit, 3000K	\$1,049	\$1,399
	YM2430RPFPD3	2430RPFPD3 Perimeter, 3000K (shown)		\$1,499
	YM2430RIFPD3	Inset, 3000K	\$1,199	\$1,599
	YM2430RIFPD4	Inset, 4000K	\$1,199	\$1,599
	YM2430RPFPD3K	Perimeter, 3000K, Title 24	\$1,399	\$1,849
		24" W × 40" H × 1-3/4" D		
	YM2440RCFPD3	Column, 3000K (shown)	\$949	\$1,249
	YM2440RCFPD4	Column, 4000K	\$949	\$1,249
	YM2440RGFPD3	Glow, 3000K	\$1,099	\$1,449
	YM2440RSFPD3	Edge Lit, 3000K	\$1,099	\$1,449
	YM2440RPFPD3	Perimeter, 3000K	\$1,199	\$1,599
	YM2440RIFPD3	Inset, 3000K	\$1,279	\$1,699
	YM2440RIFPD4	Inset, 4000K	\$1,279	\$1,699
	YM2440RPFPD3K	Perimeter, 3000K, Title 24	\$1,449	\$1,929
		30"W × 30"H × 1- ³ / ₄ "D		
	YM3030RCFPD4	Column, 4000K	\$1,079	\$1,429







UPGRADE OPTIONS

3000K: Warm White 4000K: Cool White

Title 24: Certified for high efficacy in California

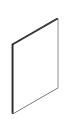
with up to 60% more lumen output

continued on next page »



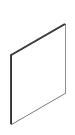
VITALITY® LIGHTED MIRRORS

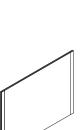
robern.com/vitality





MODEL	DESCRIPTION / UPGRADE OPTIONS	PRICE USD	PRICE CAD
	30"W × 40"H × 1-¾"D		
YM3040RCFPD3	Column, 3000K	\$1,129	\$1,499
YM3040RCFPD4	Column, 4000K	\$1,129	\$1,499
YM3040RGFPD3	Glow, 3000K	\$1,279	\$1,699
YM3040RSFPD3	Edge Lit, 3000K (shown)	\$1,279	\$1,699
YM3040RIFPD3	Inset, 3000K	\$1,449	\$1,929
YM3040RIFPD4	Inset, 4000K	\$1,449	\$1,929
YM3040RPFPD3K	Perimeter, 3000K, Title 24	\$1,649	\$2,199
	36"W × 30"H × 1-¾"D		
YM3630RCFPD3	Column, 3000K (shown)	\$1,199	\$1,599
YM3630RIFPD3	Inset, 3000K	\$1,529	\$2,029





	36"W × 40"H × 1-¾"D		
YM3640RCFPD3	Column, 3000K	\$1,279	\$1,699
YM3640RCFPD4	Column, 4000K	\$1,279	\$1,699
YM3640RGFPD3	Glow, 3000K (shown)	\$1,449	\$1,929
YM3640RSFPD3	Edge Lit, 3000K	\$1,449	\$1,929
YM3640RPFPD3	Perimeter, 3000K	\$1,529	\$2,029
YM3640RIFPD3	Inset, 3000K	\$1,649	\$2,199
YM3640RIFPD4	Inset, 4000K	\$1,649	\$2,199
YM3640RPFPD3K	Perimeter, 3000K, Title 24	\$1,799	\$2,399
	48" W × 36" H × 1-34" D (Flippable)		
YM4836RCFPD3P	Column, 3000K	\$1,699	\$2,249
YM4836RCFPD4P	Column, 4000K	\$1,699	\$2,249
YM4836RGFPD3P	Glow, 3000K	\$1,899	\$2,529
YM4836RSFPD3P	Edge Lit, 3000K (shown)	\$1,899	\$2,529
YM4836RPFPD3P	Perimeter, 3000K	\$2,079	\$2,779
YM4836RIFPD3P	Inset, 3000K	\$2,149	\$2,849
YM4836RIFPD4P	Inset, 4000K	\$2,149	\$2,849







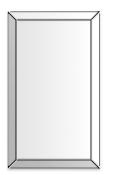
UPGRADE OPTIONS

3000K: Warm White **4000K:** Cool White

Title 24: Certified for high efficacy in California

with up to 60% more lumen output

MURRAY HILL™ MIRRORS



AVAILABLE IN TWO FINISHES, THE HAND-CONSTRUCTED FACETED FRAME REFLECTS LIGHT IN MULTIPLE DIRECTIONS, ECHOING THE EYE-CATCHING CUT OF A GEMSTONE.



Scan here to see the full Murray Hill collection

DIMENSIONS AND WEIGHT

Dimensions (W x H):

• 24" x 40-3/4" (610 mm x 1036 mm)

Depth: 1-11/16" (43 mm) Net Weight: 62.25 lbs.

CONFIGURABLE OPTIONS

 Colors & Finishes: Chrome or Matte Black

FEATURES & BENEFITS

- The hand-constructed faceted frame reflects light in multiple directions, echoing the eye-catching cut of a gemstone
- Hand welded, solid stainless steel decorative frame

CONSTRUCTION

- Durable rust-free anodized aluminum and glass construction resists intense moisture, ensuring long-lasting beauty
- Stainless steel and mirror panel frame
- · Salt Spray Testing (ASTM Standard) for 300 hours to ensure durability
- Cass Testing copper test (simulate whole life of product) accelerated age testing

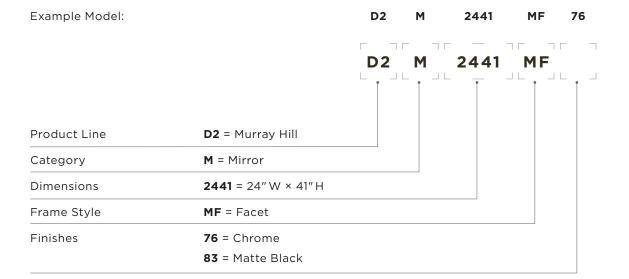
- This installation may require more than one person
- Includes all required mounting hardware

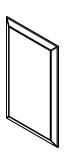


CRAFT SERIES

MURRAY HILL™ MIRRORS WORKSHEET

robern.com/murray-hill





MODEL	DESCRIPTION / UPGRADE OPTIONS	PRICE USD	PRICE CAD
Facet	24" W x 41" H x 1- 11 /16" D (24" W \times 40- 3 /4" H)		
D2M2441MF76	Chrome	\$1,729	\$2,379
D2M2441MF83	Matte Black	\$1,729	\$2,379

PROFILES® MIRRORS



PUT THE FINISHING TOUCHES ON YOUR ENSEMBLE WITH A PROFILES MIRROR IN A COORDINATING METAL FINISH AND ADD PROFILES LIGHTING TO CREATE A STYLISH AND FUNCTIONAL GETTING-READY SPACE.



Scan here to see the full Profiles collection

DIMENSIONS AND WEIGHT

Dimensions (W x H):

- 23-1/8" x 29-7/8"
 (587 mm x 759 mm)
- 23-1/8" x 39-7/8" (587 mm x 997 mm)
- 29-7/8" x 29-7/8" (759 mm x 759 mm)
- 29-7/8" x 39-7/8" (759 mm x 997 mm)
- 35-7/8" x 29-7/8" (911 mm x 759 mm)
- 35-7/8" x 39-7/8" (911 mm x 997 mm)

Depth: 3/4" (19 mm); 15/16" (24 mm) when ganged with vertical lighting or medicine cabinets

Net Weight: 12 - 21 lbs.

CONFIGURABLE OPTIONS

Metal Frame Finishes: Chrome,
 Polished Nickel, Matte Black

FEATURES & BENEFITS

- Create a coordinated ensemble by pairing with Profiles Medicine Cabinets, Profiles Lighting and Profiles Vanities
- Match all fixtures in your styling space with Profiles metal frame finishes for a coordinated look: Chrome, Polished Nickel, Matte Black
- Modular mirrors can be ganged with Profiles Lighting and Profiles
 Medicine Cabinets with optional ganging kit
- Pair with Profiles Medicine Cabinets when storage is needed and Profiles Lighting to create a task lighting in your styling space

CONSTRUCTION

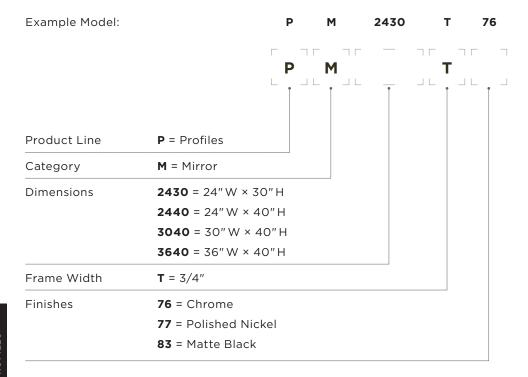
- Durable rust-free anodized aluminum and glass construction resists intense moisture, ensuring long-lasting beauty
- Constructed for surface mounting

- · This installation may require more than one person
- · Hang in portrait orientation only
- Includes installation hardware with easy installation via Pinch Cleat Mounting System
- For ganging with Profiles Medicine Cabinets or Profiles Lighting, a mirror ganging kit is needed to ensure flush alignment
- If ganging with Profiles Lighting, the existing ganging feature found on one side will need to be removed and the mirror ganging kit (PMGKIT - sold separately) will need to be installed



PROFILES® MIRROR WORKSHEET

robern.com/profiles





PROFILES® MIRRORS

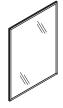
robern.com/profiles

ſ	

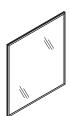
MODEL	DESCRIPTION / UPGRADE OPTIONS	PRICE USD	PRICE CAD
	24"W × 30"H × 3/4" D (23-1/8" W × 29-7/8" H)		
PM2430T76	Chrome	\$1,499	\$1,999
PM2430T77	Polished Nickel	\$1,499	\$1,999
PM2430T83	Matte Black	\$1,629	\$2,179



	24"W × 40"H × ¾" D (23-1/8"W × 39-1/4"H)		
PM2440T76	Chrome	\$1,629	\$2,179
PM2440T77	Polished Nickel	\$1,629	\$2,179
PM2440T83	Matte Black	\$1,879	\$2,499



	30"W × 40"H × ¾" D (29-½"W × 39-¼"H)		
PM3040T76	Chrome	\$1,749	\$2,329
PM3040T77	Polished Nickel	\$1,749	\$2,329
PM3040T83	Matte Black	\$1,979	\$2,629



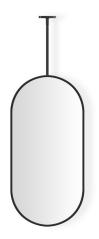
	$36"W \times 40"H \times \frac{3}{4}"D$ (35-\%"W × 39-\\4"H)		
PM3640T76	Chrome	\$1,979	\$2,629
PM3640T77	Polished Nickel	\$1,979	\$2,629
PM3640T83	Matte Black	\$2,149	\$2,849



	Installation Kits		
	Ganging Kits		
PMGKIT2430	For 24" W × 30" H Mirrors	\$549	\$729
PMGKIT2440	For 24" W × 40" H Mirrors	\$549	\$729
PMGKIT3030	For 30" W × 30" H Mirrors	\$599	\$799
PMGKIT3040	For 30" W × 40" H Mirrors	\$599	\$799
PMGKIT3630	For 36" W × 30" H Mirrors	\$649	\$849
PMGKIT3640	For 36" W × 40" H Mirrors	\$649	\$849



SCULPT® HANGING MIRRORS



"SCULPT HANGING MIRRORS REDEFINE ELEGANCE,
BLENDING ARCHITECTURAL ARTISTRY WITH TIMELESS
STYLE. THESE CEILING-HUNG DESIGNS INSPIRE
CREATIVITY, TRANSFORMING INTERIORS INTO STRIKING
SHOWCASES OF DIMENSIONAL BEAUTY. AVAILABLE
IN THREE REFINED FINISHES—POLISHED STAINLESS
STEEL, BRASS, AND MATTE BLACK—SCULPT MIRRORS
SEAMLESSLY ELEVATE ANY SPACE WITH THEIR
SOPHISTICATED PRESENCE."

DIMENSIONS AND WEIGHT

Dimensions (W x H):

- Arch Hanging
 19-1/4" x 33"
 (489mm x 838mm)
- Pill Hanging Mirror 19-1/4" x 39-3/8" (489mm x 1000mm)

Frame Depth:

Arch and Pill: 1-1/8" (47mm) Net Weight: 31 - 33 lbs.

CONFIGURABLE OPTIONS

- Metal Frame Finishes:
 Polished Stainless Steel, Brass,
 Matte Black
- Shapes:
 Pill, Arch

FEATURES & BENEFITS

- Ceiling-hung mirrors designed for uniquely creative installation possibilities
- Includes extension rods to accommodate up to 11-foot ceilings

- Lofted ceiling adapter included for ceiling surfaces ranging from 45 to 90 degrees.
- Match or coordinate fixtures in your styling space with three popular metal frame finishes: Polished Stainless Steel, Brass, Matte Black

CONSTRUCTION

- Frame Construction
 - Hand polished stainless steel provides easy upkeep, exceptional durability, and a timeless look that complements any design
 - Anodized brass and powder doated matte black finish options are easy to maintain and won't chip, peel, or fade - so you can enjoy their beauty for years to come
 - Durable rust-free stainless steel and glass construction resists intense moisture, ensuring long-lasting beauty
 - Constructed for ceiling mounting
 - Salt Spray Testing ASTM Standard for 300 hours performed to test mirror quality against desilvering and degradation resulting from environmental exposure
 - Secure placement: Independent lab testing of mirror and frame mounting to ensure that it meets the standard for safety.

- This installation may require more than one person
- It is recommended that this product be installed using a 4" round ceiling box rated for a minimum of 50 lbs (23 kg)
- For standard 8' ceiling installations, the adjustable down rod can adjust the height of the mirror a total of 11" (279mm), with each adjustment in 1" (25mm) increments.
- For installations higher than an 8' ceiling, extension rods have been supplied.
- Whether the ceiling is lofted or flat, the Ceiling Adapter will need to be set to match the ceiling pitch.



SCULPT® HANGING MIRRORS WORKSHEET

Example Model:	,	Y	М	2033	AN	PF	N	Z	Н	86	5
	_ _	7 7 F	M	_		PF	N	Z	□ H		
Product Line	Y = Sculpt Series					Ĭ				İ	
Category	M = Mirror										
Dimensions	2033 = 20" W x 33" H*		_								
	2040 = 20" W x 40" H*	*									
Shape	AN = Arch										
	SN = Pill										
Frame	PF = 1/2" Frame										
Defogger	N = No Defogger										
Color Temperature	Z = No color temperatu	re									
Options	H = Ceiling Mounted										
Finishes	83 = Matte Black										
	84 = Polished Stainless	Steel									
	86 = Brass										

^{*} only available as arch



^{**} only available as pill

robern.com/sculpt

SCULPT® HANGING MIRRORS




MODEL	DESCRIPTION / UPGRADE OPTIONS	PRICE USD	PRICE CAD
	20"W × 33"H × 1-1/8" D (19-1/4"W × 33"H)		
YM2033ANPFNZH83	Slim Frame, Hanging Arch, Matte Black	\$1,639	\$2,179
YM2033ANPFNZH84	Slim Frame, Hanging Arch, Polished Stainless Steel	\$1,639	\$2,179
YM2033ANPFNZH86	Slim Frame, Hanging Arch, Brass	\$1,639	\$2,179



	$20"\text{W} \times 40"\text{H} \times 1-\frac{7}{8}"\text{D} (19-\frac{1}{4}"\text{W} \times 39-\frac{3}{8}"\text{H})$		
YM2040SNPFNZH83	Slim Frame, Hanging Pill, Matte Black	\$1,679	\$2,229
YM2040SNPFNZH84	Slim Frame, Hanging Pill, Polished Stainless Steel	\$1,679	\$2,229
YM2040SNPFNZH86	Slim Frame, Hanging Pill, Brass	\$1,679	\$2,229

MAIN LINE MIRRORS



AVAILABLE IN THREE DISTINCT FRAME STYLES AND SIX METAL FINISHES, MAIN LINE FRAMED MIRRORS ENSURE THAT YOU'RE LOOKING YOUR BEST FROM ALL ANGLES.



Scan here to see the full Main Line collection

Bryn Mawr®

DIMENSIONS AND WEIGHT

Dimensions (W x H):

- 15-3/8" x 30-1/16" (391 mm x 764 mm)
- 15-3/8" x 39-1/2" (391 mm x 1003 mm)
- 19-3/8" x 30-1/16" (492 mm x 764 mm)
- 19-3/8" x 39-1/2" (492 mm x 1003 mm)
- 23-3/8 x 30-1/16" (594 mm x 764 mm)
- 23-3/8 x 39-1/2" (594 mm x 1003 mm)

Depth: 1-5/8" (44 mm)

Net Weight: 19 - 37 lbs.

CONFIGURABLE OPTIONS

- Frame Styles: Bryn Mawr, Merion, Rosemont
- Metal Finishes: Chrome, Polished Nickel, Nickel, Vintage Brass, Brushed Bronze, Brushed Black

FEATURES & BENEFITS

- Available in three uniquely designed frame options: Bryn Mawr, Merion, Rosemont
- Match fixtures in your styling space with six metal frame finishes for a coordinated look

CONSTRUCTION

- Durable rust-free anodized aluminum and glass construction resists intense moisture, ensuring long-lasting beauty
- Satin anodized aluminum back frame
- Frame width: 1-3/4" for Bryn Mawr, 2-9/16" for Merion and 13/16" for Rosemont
- · Constructed for surface mounting
- Salt Spray Testing ASTM Standard for 300 hours performed to test mirror quality against desilvering and degradation resulting from environmental exposure
- Secure placement: Independent lab testing of mirror and frame mounting to ensure that it meets the standard for safety.

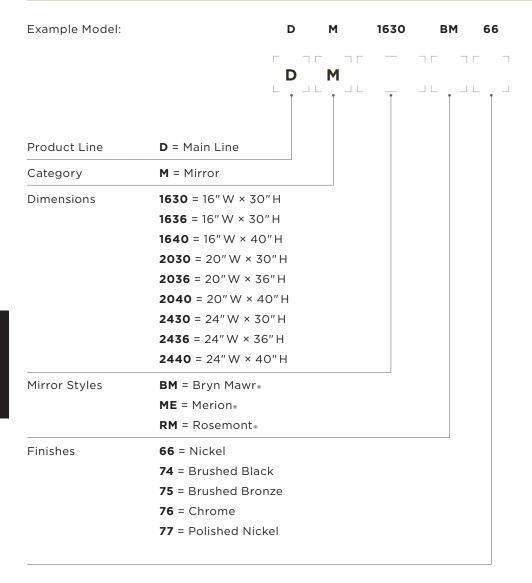
- This installation may require more than one person
- Hang in portrait orientation
- Supplied with concealed mounting hardware



CRAFT SERIES

MAIN LINE MIRROR WORKSHEET

robern.com/main-line





Bryn Mawr_® BM 1-³⁄₄" frame width



Merion_® ME 2-%16" frame width



Rosemont® RM

FRAME OPTIONS

Select style by inserting the frame code into the model number (__):

MAIN LINE MIRRORS

robern.com/main-line



MODEL	DESCRIPTION / UPGRADE OPTIONS	PRICE USD	PRICE CAD
Bryn Mawr (BM) shown	16"W × 30"H (15-1/8" W × 29-7/8" H)		
DM163066	Nickel	\$949	\$1,249
DM163074	Brushed Black	\$1,029	\$1,379
DM163075	Brushed Bronze	\$1,029	\$1,379
DM163076	Chrome	\$1,279	\$1,699
DM163077	Polished Nickel	\$1,279	\$1,699
Bryn Mawr (BM) shown	16"W × 40"H (15-1/8" W × 39-1/2" H)		
DM164066	Nickel	\$1,179	\$1,579
DM164074	Brushed Black	\$1,279	\$1,699
DM164075	Brushed Bronze	\$1,279	\$1,699
DM164076	Chrome	\$1,599	\$2,129
DM164077	Polished Nickel	\$1,599	\$2,129
Merion (ME) shown	20"W × 30"H (19-1/8"W × 29-7/8"H)		
DM203066	Nickel	\$1,049	\$1,399
DM203074	Brushed Black	\$1,149	\$1,529
DM203075	Brushed Bronze	\$1,149	\$1,529
DM203076	Chrome	\$1,479	\$1,979
DM203077	Polished Nickel	\$1,479	\$1,979
Merion (ME) shown	20"W × 40"H (19-1/8"W × 39-1/2"H)		
DM204066	20"W × 40"H (19-1/8"W × 39-1/2"H) Nickel	\$1,379	\$1,829
• •		\$1,379 \$1,479	\$1,829 \$1,979
DM204066	Nickel		
DM204066 DM204074	Nickel Brushed Black	\$1,479	\$1,979
DM204066 DM204074 DM204075	Nickel Brushed Black Brushed Bronze	\$1,479 \$1,479	\$1,979 \$1,979
DM204066 DM204074 DM204075 DM204076 DM204077	Nickel Brushed Black Brushed Bronze Chrome	\$1,479 \$1,479 \$1,829	\$1,979 \$1,979 \$2,429
DM204066 DM204074 DM204075 DM204076 DM204077	Nickel Brushed Black Brushed Bronze Chrome Polished Nickel	\$1,479 \$1,479 \$1,829	\$1,979 \$1,979 \$2,429
DM204066 DM204074 DM204075 DM204076 DM204077 Rosemont (RM) shown	Nickel Brushed Black Brushed Bronze Chrome Polished Nickel 24"W × 30"H (23-1/8" W × 29-7/8" H)	\$1,479 \$1,479 \$1,829 \$1,829	\$1,979 \$1,979 \$2,429 \$2,429
DM204066 DM204074 DM204075 DM204076 DM204077 Rosemont (RM) shown DM243066	Nickel Brushed Black Brushed Bronze Chrome Polished Nickel 24"W × 30"H (23-1/8" W × 29-7/8" H) Nickel	\$1,479 \$1,479 \$1,829 \$1,829 \$1,179	\$1,979 \$1,979 \$2,429 \$2,429 \$1,579
DM204066 DM204074 DM204075 DM204076 DM204077 Rosemont (RM) shown DM243066 DM243074	Nickel Brushed Black Brushed Bronze Chrome Polished Nickel 24"W × 30"H (23-1/8"W × 29-7/8"H) Nickel Brushed Black	\$1,479 \$1,479 \$1,829 \$1,829 \$1,179 \$1,279	\$1,979 \$1,979 \$2,429 \$2,429 \$1,579 \$1,699
DM204066 DM204074 DM204075 DM204076 DM204077 Rosemont (RM) shown DM243066 DM243074 DM243075	Nickel Brushed Black Brushed Bronze Chrome Polished Nickel 24"W × 30"H (23-1%"W × 29-7%"H) Nickel Brushed Black Brushed Bronze	\$1,479 \$1,479 \$1,829 \$1,829 \$1,179 \$1,279 \$1,279	\$1,979 \$1,979 \$2,429 \$2,429 \$1,579 \$1,699
DM204066 DM204074 DM204075 DM204076 DM204077 Rosemont (RM) shown DM243066 DM243074 DM243075 DM243076 DM243076 DM243077	Nickel Brushed Black Brushed Bronze Chrome Polished Nickel 24"W × 30"H (23-%"W × 29-%"H) Nickel Brushed Black Brushed Bronze Chrome	\$1,479 \$1,479 \$1,829 \$1,829 \$1,179 \$1,279 \$1,279 \$1,599	\$1,979 \$1,979 \$2,429 \$2,429 \$1,579 \$1,699 \$1,699 \$2,129
DM204066 DM204074 DM204075 DM204076 DM204077 Rosemont (RM) shown DM243066 DM243074 DM243075 DM243076 DM243076 DM243077	Nickel Brushed Black Brushed Bronze Chrome Polished Nickel 24" W × 30" H (23-1/8" W × 29-1/8" H) Nickel Brushed Black Brushed Bronze Chrome Polished Nickel	\$1,479 \$1,479 \$1,829 \$1,829 \$1,179 \$1,279 \$1,279 \$1,599	\$1,979 \$1,979 \$2,429 \$2,429 \$1,579 \$1,699 \$1,699 \$2,129
DM204066 DM204074 DM204075 DM204076 DM204077 Rosemont (RM) shown DM243066 DM243074 DM243075 DM243076 DM243077 Rosemont (RM) shown	Nickel Brushed Black Brushed Bronze Chrome Polished Nickel 24"W × 30"H (23-1%"W × 29-7%"H) Nickel Brushed Black Brushed Bronze Chrome Polished Nickel 24"W × 40"H (23-1%"W × 39-1/2"H)	\$1,479 \$1,479 \$1,829 \$1,829 \$1,179 \$1,279 \$1,279 \$1,599 \$1,599	\$1,979 \$1,979 \$2,429 \$2,429 \$1,579 \$1,699 \$1,699 \$2,129 \$2,129
DM204066 DM204074 DM204075 DM204076 DM204077 Rosemont (RM) shown DM243066 DM243074 DM243075 DM243076 DM243077 Rosemont (RM) shown DM243077 Rosemont (RM) shown DM244066	Nickel Brushed Black Brushed Bronze Chrome Polished Nickel 24"W × 30"H (23-1/8"W × 29-1/8"H) Nickel Brushed Black Brushed Bronze Chrome Polished Nickel 24"W × 40"H (23-1/8"W × 39-1/2"H) Nickel	\$1,479 \$1,479 \$1,829 \$1,829 \$1,179 \$1,279 \$1,279 \$1,599 \$1,599	\$1,979 \$1,979 \$2,429 \$2,429 \$1,579 \$1,699 \$1,699 \$2,129 \$2,129
DM204066 DM204074 DM204075 DM204076 DM204077 Rosemont (RM) shown DM243066 DM243075 DM243076 DM243076 DM243077 Rosemont (RM) shown DM244066 DM244066 DM244074	Nickel Brushed Black Brushed Bronze Chrome Polished Nickel 24" W × 30" H (23-1%" W × 29-7%" H) Nickel Brushed Black Brushed Bronze Chrome Polished Nickel 24" W × 40" H (23-1%" W × 39-1/2" H) Nickel Brushed Black	\$1,479 \$1,479 \$1,829 \$1,829 \$1,179 \$1,279 \$1,279 \$1,599 \$1,599	\$1,979 \$1,979 \$2,429 \$2,429 \$1,579 \$1,699 \$1,699 \$2,129 \$2,129 \$1,979 \$2,129
DM204066 DM204074 DM204075 DM204075 DM204077 Rosemont (RM) shown DM243066 DM243075 DM243075 DM243077 Rosemont (RM) shown DM244076 DM244076	Nickel Brushed Black Brushed Bronze Chrome Polished Nickel 24"W × 30"H (23-1/8"W × 29-1/8"H) Nickel Brushed Black Brushed Bronze Chrome Polished Nickel 24"W × 40"H (23-1/8"W × 39-1/2"H) Nickel Brushed Black Brushed Black	\$1,479 \$1,479 \$1,829 \$1,829 \$1,179 \$1,279 \$1,279 \$1,599 \$1,599 \$1,599 \$1,599	\$1,979 \$1,979 \$2,429 \$2,429 \$1,579 \$1,699 \$1,699 \$2,129 \$2,129 \$2,129



MODULAR MIRRORS

WIDEN YOUR HORIZONS WITH MORE DESIGN FLEXIBILITY THAN EVER BEFORE. MODULAR MIRRORS ARE DESIGNED TO FIT PRECISELY WITH THE SIZING AND THE AESTHETIC STYLE OF YOUR ROBERN MEDICINE CABINET AND LIGHTING, SO YOU CAN MIX AND MATCH TO CREATE A STUNNING ARRAY THAT ADAPTS TO YOUR CONSTRUCTION NEEDS.



Scan here to see the full Modular collection

DIMENSIONS AND WEIGHT

Dimensions (W x H):

- 11-1/4" x 30" (286 mm x 762 mm)
- 11-1/4" x 36" (286 mm x 915 mm)
- 11-1/4" x 39-3/8" (286 mm x 1000 mm)
- 15-1/4" x 30" (387 mm x 762 mm)
- 15-1/4" x 36" (387 mm x 915 mm)
- 15-1/4" x 39-3/8" (387 mm x 1000 mm)
- 19-1/4" x 30" (489 mm x 762 mm)
- 19-1/4" x 36" (489 mm x 915 mm)
- 19-1/4" x 39-3/8" (489 mm x 1000 mm)
- 23-1/4" x 30" (591 mm x 762 mm)
- 23-1/4" x 36" (591 mm x 915 mm)
- 23-1/4" x 39-3/8"
 (591 mm x 1000 mm)

Depth: 7/8" (22 mm)

Net Weight: 12 - 21 lbs.

CONFIGURABLE OPTIONS

• Edge Type: Polished Edge, Bevel Edge

FEATURES & BENEFITS

- Widen your horizons with more design flexibility by pairing mirrors with cabinets and lighting to ensure flush alignment
- Use a mirror to seamlessly transition across areas where behind-to wall obstructions exist
- Available in 3/4" bevel or polished edge mirror
- Modular mirrors can be ganged with M Series Reserve, M Series, PL PORTRAY, PL Series, AiO, and Vitality, Cabinets
- Pair with InLine lighting to create task lighting in your styling space

CONSTRUCTION

 Durable rust-free anodized aluminum and glass construction – resists intense moisture, ensuring long-lasting beauty

- This installation may require more than one person
- Hang in portrait orientation only
- Includes installation hardware
 - When ganging mirror with InLine Lighting only, no ganging kit is needed - simply align the mirror next to the light for a seamless look
 - When ganging mirror with Tenor or Vesper Lighting, the lighting must be attached to a cabinet



MODULAR MIRRORS WORKSHEET

Product Line MOD = Modular

Category M = Mirror

Dimensions 1230 = 12" W × 30" H

1236 = 12" W × 36" H

2030	= 20" W × 30" H
2036	= 20" W × 36" H
2040	= 20" W × 40" H
2430	= 24" W × 30" H
2436	= 24" W × 36" H
2440	= 24" W × 40" H

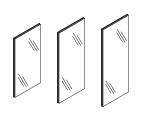
1240 = 12" W × 40" H 1630 = 16" W × 30" H 1636 = 16" W × 36" H 1640 = 16" W × 40" H

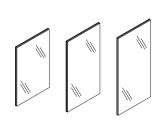
robern

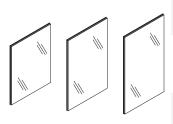
MODULAR MIRRORS

robern.com/modular-mirrors









MODEL	DESCRIPTION / UPGRADE OPTIONS	PRICE USD	PRICE CAD
	12"W × 30"H × 1/8"D (11-1/4"W × 30"H)		
MODM1230FP	Polished Edge	\$499	\$649
MODM1230FB	Bevel Edge	\$499	\$649
	12"W × 36"H × 1/8" D (11-1/4" W × 36" H)		
MODM1236FP	Polished Edge	\$579	\$779
MODM1236FB	Bevel Edge	\$579	\$779
	12"W × 40"H × %" D (11-1/4" W × 39-3/8" H)		
MODM1240FP	Polished Edge	\$599	\$799
MODM1240FB	Bevel Edge	\$599	\$799
	16"W × 30"H × %" D (15-1/4"W × 30"H)		
MODM1630FP	Polished Edge	\$579	\$779
MODM1630FB	Bevel Edge	\$579	\$779
	16"W × 36"H × 1/8" D (15-1/4" W × 36"H)		
MODM1636FP	Polished Edge	\$599	\$799
MODM1636FB	Bevel Edge	\$599	\$799
	16"W × 40"H × %" D (15-1/4" W × 39-3/8" H)		
MODM1640FP	Polished Edge	\$649	\$849
MODM1640FB	Bevel Edge	\$649	\$849
	20"W × 30"H × 1/8" D (19-1/4"W × 30"H)		
MODM2030FP	Polished Edge	\$599	\$799
MODM2030FB	Bevel Edge	\$599	\$799
	20"W×36"H× %" D (19-1/4"W×36"H)		
MODM2036FP	Polished Edge	\$649	\$849
MODM2036FB	Bevel Edge	\$649	\$849
	20"W × 40"H × 1/8" D (19-1/4" W × 39-3/8" H)		
MODM2040FP	Polished Edge	\$649	\$849
MODM2040FB	Bevel Edge	\$649	\$849
	24"W × 30"H × 1/8" D (23-1/4" W × 30"H)		
MODM2430FP	Polished Edge	\$649	\$849
MODM2430FB	Bevel Edge	\$649	\$849
	24"W × 36"H × %" D (23-1/4" W × 36" H)		
MODM2436FP	Polished Edge	\$649	\$849
MODM2436FB	Bevel Edge	\$649	\$849
	24"W × 40"H × 7/8" D (23-1/4"W × 39-3/8"H)		
MODM2440FP	Polished Edge	\$699	\$929
MODM2440FB	Bevel Edge	\$699	\$929

continued on next page »

VANITIES

NOTES			



CRAFT SERIES

VANITIES





VANITIES



CRAFT SERIES see pgs. 311-336 starting at \$2,879



PROFILES see pgs. 223-268 starting at \$929



CARTESIAN see pgs. 269-285 starting at \$599



VANITY TOPS see pgs. 286-295 starting at \$1,079



VANITIES PRODUCT COMPARISON GUIDE

Matte Sand Matte Slate Satin Bronze

Matte Gray Tinted Gray Mirror Matte Black

VANITY TOPS CARTESIAN PROFILES. COLLECTIONS WIDTH 24" • 30" 36" 48" 54" 60" 72" Modular (Build Your Own) **INSTALLATION TYPE** Floating SINK TYPE Center Left Offset Right Offset Double MATERIAL Glass **COLORS & FINISHES** Matte White White GLASS COLORS Satin White •



•

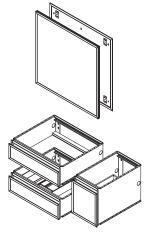
VANITIES PRODUCT COMPARISON GUIDE

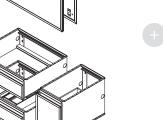
COLLEC	TIONS	CARTESIAN _®	PROFILES,	VANITY TOPS
ν Chrome			•	
ral HES	Polished Nickel		•	
METAL	Matte Gold		•	
_ =	Matte Black		•	
	White Zeus Extreme	•	•	•
S	Quartz White	•	•	•
VANITY TOP COLORS	White Glass	•	•	•
N N N	Lyra	•	•	•
> A	Stone Gray	•	•	•
	Lava Black	•	•	•
DRAWER	TYPE			
False Fro	ont	•	•	
Tip Out [Drawer	•	•	
Plumbing	g Drawer	•	•	
Full Drav	ver	•	•	
Night Lig	ght	•	•	
CERTIFIC	CATIONS & CODE COMPLIANCE			
UL/ETL -	- Night Light	•	•	N/A
ADD-ON	ACCESSORIES			
Electric	Accessory	•	•	
Night Lig	ght	•	•	
Glass Bir	ns	•	•	
Drawer I	nserts	•	•	
Ganging	Kit	•	•	
Side Kits		•	•	
Alcove Kits		•	•	
Vanity To	op with Sink	•	•	
Under-co Sink for	ounter Custom Tops	•	•	•
LEAD TIN	1E			
2 Weeks		•		•
4 Weeks		•	•	•



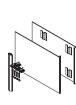
PROFILES® VANITIES GANGING REFERENCE

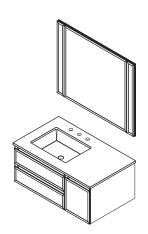
CONFIGURATION 1









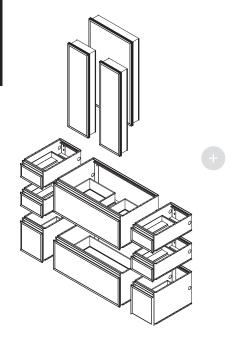


- (1) PM3030T_
- (1) PMGKIT3030
- (1) VP24H1D21T__S__
- (1) VP24H1D21P__S__
- (1) VP12H2D21F__S__

- (2) PL3.530TLSC__DV
- (1) VM2SKH2D21-__
- (1) VMGKITH2

(1) TF37ULO__-8

CONFIGURATION 2



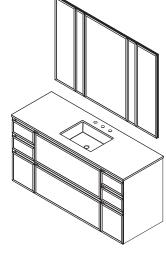
- (1) PC2440D4TLE__
- (2) PC1240D4TNN__
- (1) VP36H2D21P__S__

- (1) VP36H2D21F_S_ (4) VP12H1D21F_S_ (2) VP12H2D21F_S_









- (2) PL5.040TLSC__DV
- (1) VM2SKH4D21-__
- (2) VMGKITH4
- (1) MGKIT

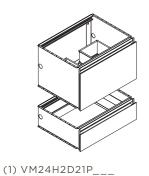
(1) TF61UCO__-8



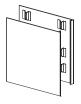


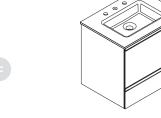
CARTESIAN® VANITIES GANGING REFERENCE

CONFIGURATION 1







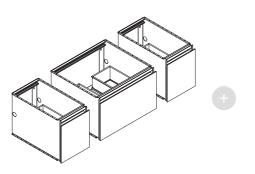




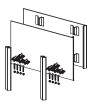
(1) TS25UCN21-8

CONFIGURATION 2

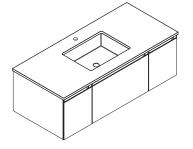
(1) VM24H1D21F___





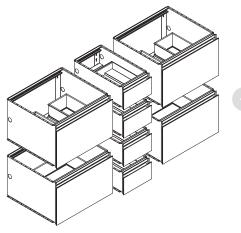




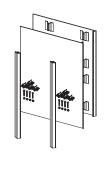


(1) TF49UCO__-1

CONFIGURATION 3

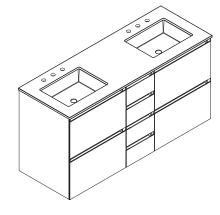


- (1) VM24H2D21P___ (2) VM12H2D21F___
- (4) VM12H1D21F___









(1) TF61UDO__-8D4





FROM THE EYE-CATCHING ACCENTS TO THE ERGONOMIC DRAWERS, THE PROFILES VANITY COLLECTION IS MORE THAN JUST A CUSTOMIZABLE STORAGE SOLUTION - IT'S AN IDEAL CENTERPIECE FOR YOUR DESIGN. CHOOSE STORAGE OPTIONS TO MAXIMIZE EFFICIENCY IN YOUR SPACE, THEN SELECT THE COLOR PALETTE AND FINISHING TOUCHES TO CUSTOMIZE YOUR DESIGN.



Scan here to see the full Profiles® collection

DIMENSIONS & WEIGHT

Dimensions (W X H):

Width:

12-1/8" (308 mm), 24-1/4" (613 mm), 30-1/8" (765 mm), 36-1/8"
 (918 mm) - with side kits installed

Height:

• 7-1/2" (191 mm), 15" (381 mm)

Depth: 18-3/4" (476 mm), 21-3/4"
(552 mm)

Net Weight: 17 - 55 lbs

CONFIGURABLE OPTIONS

Metal Frame Finishes: Polished Nickel, Chrome, Matte Black, Matte Gold

Color Options: 8 Decorative Gloss and Matte Colors

Night Light: No Night Light or Integrated LED Night Light in selectable 2700 Kelvin/4000 Kelvin

Drawer Application: Choice of split plumbing (not available for 12" W drawer), full drawer or tip out drawer (7-1/2" H only, not available for 12" W drawer)

FEATURES & BENEFITS

Match or coordinate fixtures in your styling space with four popular metal frame finishes: Chrome, Polished Nickel, Matte Gold, and Matte Black

Modular vanities can be ganged or stacked to fit a variety of desired heights and widths (ganging kit required)

Create a coordinated ensemble by pairing with Profiles Medicine Cabinets, Profiles Lighting and Profiles Mirrors

Plumbing drawer to allow clearance for drain (not available for 12" W drawer); false fronts (7-1/2" height - H1 only, not available for 12" W drawer) maintain the vanity's design when a sink does not allow room for a drawer; tip out drawer (7-1/2" height - H1 only, not available for 12" W drawer) gives storage back by providing a drawer for smaller items and full drawer allows optimal storage solutions; full drawers are not designed to accept a sink or plumbing. Drawers are intended for ganging and stacking

Uniquely designed handleless ergonomic drawer, allows for a comfortable feel and effortless operation

H1 (7-1/2" H) vanities include five glass bins for plumbing drawers and four glass bins for full drawers; H2 (15" H) vanities include one glass bin with plumbing drawers; Not available for 12" W vanities

Organization kit for H2 (15" H): two fully adjustable glass drawer dividers provide storage right where you need it and prevent items from moving and sliding in the drawer

Night Light Option – integrated LED night light with light bar built into top frame of each drawer, provides soft light to illuminate drawer interior and for wayfinding light in selectable 2700 Kelvin/4000 Kelvin. Night light is ETL certified to UL 2108, CSA Standard C22.2 No. 12



robern.com/profiles

CONSTRUCTION

Durable rust-free anodized aluminum and glass construction resists intense moisture, ensuring long-lasting beauty

Slow-close full-extension slides combined with the durability of aluminum construction ensure smooth operation of the vanity drawers that will last a lifetime

Constructed for wall hanging loads with stone tops

Glass fronts and side kits are replaceable

Industrial grade installation hardware

White shatter-protected glass drawer bottoms will not degrade or show wear. Glass dissipates heat to ensure confidence that hot items will not leave heat marks on the bottom of the drawers

INSTALLATION

This installation may require more than one person Includes installation hardware and structural bolts

Special site preparation is required. Wall bracing and Robern supplied hardware are recommended.

The plumbing must be roughed into the plumbing cutout area of the vanity. Refer to the sink rough-in and the vanity rough-in for proper placement. The water supply and drain lines must be installed before installing the vanity.

Components needed for stacking are included with each vanity

Within a column, all vanities must stay the same width. Ganging kit required for each column connection point and is selected based on the connection height of the cabinets. Each ganging kit is by 7-1/2" H increments (H1 = 7-1/2", H2 = 15", H3 = 22-1/2", H4 = 30").

Side kits are sold separately to allow for customization and are available individually or as pairs. You must choose one side kit or alcove kit for every exposed side

With a 7-1/2" H vanity, a tip out drawer must be used with an undercounter sink

If stacking with a 7-1/2" H tip out drawer, the second vanity must be a 7-1/2" plumbing drawer, a 15" plumbing drawer or a 15" H full drawer as the first 15" H needs plumbing clearance. If using 7-1/2" H tip out for undercounter sink installation, slim plumbing drawer insert can be used with a 15" H plumbing drawer and still clear

Night light option (S) - 12VDC plug-in transformer. Option of two color temperatures for one night light: 2700 or 4000 Kelvin. The vanity is preconfigured at 2700K. Night light can be reconfigured to 4000K at time of installation, See installation instructions for more information.

Electric Accessory option: three plugs and a switch that turns

off power to the unit to keep appliances safely plugged in - 120VAC 20A outlet - GFCI protected. Installed within 15" H (H2) vanity drawer; not recommended to be used in combination with Drawer Insert

Plumbing drawer insert must be used with an abovecounter sink installation; full drawer version can be used in a full drawer - includes four glass bins and only available for 15" H (H2) vanities (not available for 12" W vanities)



PROFILES® MODULAR VANITY WORKSHEET

robern.com/profiles

Example Model:		٧	Р	12	2H1	D18	P	11	N	7	6
		V	P			_	¬ _	¬			
Product Line	V = Vanity										
Category	P = Profiles										
Dimensions	12H1 = 12" × 7-1/2" 12H2 = 12" × 15" 24H1 = 24" × 7-1/2" 24H2 = 24" × 15" 30H1 = 30" × 7-1/2" 30H2 = 30" × 15" 36H1 = 36" × 7-1/2" 36H2 = 36" × 15"										
Depth	D18 = 18" D21 = 21"										
Drawer Application	 P = Plumbing F = Full T = Tip Out* R = False Fronts* 										
Glass Color	Essentials Palette 11 = Tinted Gray Mirro 21 = White	or					_				
	Classic Palette 26 = Matte White 27 = Matte Gray 28 = Matte Black										
	Inspire Palette 12 = Satin Bronze 19 = Satin White										
Night Light Options N = No Night Light S = Selectable Night Light (2700K/4000K)					-						
Metal Finish Options	76 = Chrome77 = Polished Nickel82 = Matte Gold83 = Matte Black										

 $^{^{}st}$ Tip Out Drawer and False Fronts only available in 7-1/2" height; vanity top sold separately











	MODEL	DESCRIPTION / UPGRADE OPTIONS	PRICE USD	PRICE CAD
	Chrome Frame	12"W × 7-½"H × 18"D (12-1/8"W × 7-1/2"H × 18-3/4"D)		
	VP12H1D18FN76	Essentials Palette, Full Drawer (shown)	\$999	\$1,329
	VP12H1D18FS76	Essentials Palette, Full Drawer, Night Light	\$1,329	\$1,779
	VP12H1D18FN76	Classic Palette, Full Drawer	\$1,599	\$2,129
	VP12H1D18FS76	Classic Palette, Full Drawer, Night Light	\$2,029	\$2,699
	VP12H1D18FN76	Inspire Palette, Full Drawer	\$2,249	\$2,999
	VP12H1D18FS76	Inspire Palette, Full Drawer, Night Light	\$2,579	\$3,429
	Polished Nickel Frame	12"W×7-½"H×18"D (12-1/8"W×7-1/2"H×18-3/4"D)		
	VP12H1D18FN77	Essentials Palette, Full Drawer	\$999	\$1,329
	VP12H1D18FS77	Essentials Palette, Full Drawer, Night Light	\$1,329	\$1,779
	VP12H1D18FN77	Classic Palette, Full Drawer	\$1,599	\$2,129
	VP12H1D18FS77	Classic Palette, Full Drawer, Night Light	\$2,029	\$2,699
	VP12H1D18FN77	Inspire Palette, Full Drawer	\$2,249	\$2,999
	VP12H1D18FS77	Inspire Palette, Full Drawer, Night Light	\$2,579	\$3,429
	Matte Gold Frame	12"W × 7-½"H × 18"D (12-1/8"W × 7-1/2"H × 18-3/4"D)		
	VP12H1D18FN82	Essentials Palette, Full Drawer	\$1,179	\$1,579
	VP12H1D18FS82	Essentials Palette, Full Drawer, Night Light	\$1,549	\$2,049
	VP12H1D18FN82	Classic Palette, Full Drawer	\$1,729	\$2,199
	VP12H1D18FS82	Classic Palette, Full Drawer, Night Light	\$2,199	\$2,929
	VP12H1D18FN82	Inspire Palette, Full Drawer	\$2,379	\$3,149
	VP12H1D18FS82	Inspire Palette, Full Drawer, Night Light	\$2,679	\$3,549
	Matte Black Frame	12"W×7-½"H×18"D (12-1/8"W×7-1/2"H×18-3/4"D)		
	VP12H1D18FN83	Essentials Palette, Full Drawer	\$1,179	\$1,579
	VP12H1D18FS83	Essentials Palette, Full Drawer, Night Light	\$1,549	\$2,049
	VP12H1D18FN83	Classic Palette, Full Drawer	\$1,729	\$2,199
	VP12H1D18FS83	Classic Palette, Full Drawer, Night Light	\$2,199	\$2,929
	VP12H1D18FN83	Inspire Palette, Full Drawer	\$2,379	\$3,149
	VP12H1D18FS83	Inspire Palette, Full Drawer, Night Light	\$2,679	\$3,549

COLOR OPTIONS

Select a glass color by inserting the color code into the model number (__):

11

21

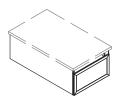
Essentials Palette: Tinted Gray Mirror White Classic Palette:
Matte White 26
Matte Gray 27
Matte Black 28
Inspire Palette:
Satin Bronze 12
Satin White 19

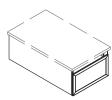
UPGRADE OPTIONS

Night Light: Selectable Night Light (2700K/4000K) is preconfigured at 2700K and can be changed to 4000K at time of installation.

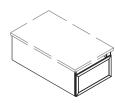


robern.com/profiles









MODEL	DESCRIPTION / UPGRADE OPTIONS	PRICE USD	PRICE CAD
Chrome Frame	12"W × 7-½"H × 21"D (12-½"W × 7-½"H × 21-¾"D)		
VP12H1D21FN76	Essentials Palette, Full Drawer (shown)	\$999	\$1,329
VP12H1D21F\$76	Essentials Palette, Full Drawer, Night Light	\$1,329	\$1,779
VP12H1D21FN76	Classic Palette, Full Drawer	\$1,599	\$2,129
VP12H1D21FS76	Classic Palette, Full Drawer, Night Light	\$2,029	\$2,699
VP12H1D21FN76	Inspire Palette, Full Drawer	\$2,249	\$2,999
VP12H1D21F\$76	Inspire Palette, Full Drawer, Night Light	\$2,579	\$3,429
Polished Nickel Frame	12"W × 7-1/2"H × 21"D (12-1/8"W × 7-1/2"H × 21- 3 /4"D)		
VP12H1D21FN77	Essentials Palette, Full Drawer	\$999	\$1,329
VP12H1D21FS77	Essentials Palette, Full Drawer, Night Light	\$1,329	\$1,779
VP12H1D21FN77	Classic Palette, Full Drawer	\$1,599	\$2,129
VP12H1D21FS77	Classic Palette, Full Drawer, Night Light	\$2,029	\$2,699
VP12H1D21FN77	Inspire Palette, Full Drawer	\$2,249	\$2,999
VP12H1D21FS77	Inspire Palette, Full Drawer, Night Light	\$2,579	\$3,429
Matte Gold Frame	12"W × 7-1/2"H × 21"D (12-1/8"W × 7-1/2"H × 21- 3 /4"D)		
VP12H1D21FN82	Essentials Palette, Full Drawer	\$1,179	\$1,579
VP12H1D21FS82	Essentials Palette, Full Drawer, Night Light	\$1,549	\$2,049
VP12H1D21FN82	Classic Palette, Full Drawer	\$1,729	\$2,199
VP12H1D21FS82	Classic Palette, Full Drawer, Night Light	\$2,199	\$2,929
VP12H1D21FN82	Inspire Palette, Full Drawer	\$2,379	\$3,149
VP12H1D21FS82	Inspire Palette, Full Drawer, Night Light	\$2,679	\$3,549
Matte Black Frame	12"W × 7-1/2"H × 21"D (12-1/8"W × 7-1/2"H × 21-3/4"D)		
VP12H1D21FN83	Essentials Palette, Full Drawer	\$1,179	\$1,579
VP12H1D21FS83	Essentials Palette, Full Drawer, Night Light	\$1,549	\$2,049
VP12H1D21FN83	Classic Palette, Full Drawer	\$1,729	\$2,199
VP12H1D21FS83	Classic Palette, Full Drawer, Night Light	\$2,199	\$2,929
VP12H1D21FN83	Inspire Palette, Full Drawer	\$2,379	\$3,149
VP12H1D21FS83	Inspire Palette, Full Drawer, Night Light	\$2,679	\$3,549

COLOR OPTIONS

Select a glass color by inserting the color code into the model number (__):

Essentials Palette: Tinted Gray Mirror

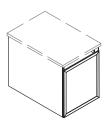
11 White 21 Classic Palette: Matte White 26 Matte Gray 27 Matte Black 28 Inspire Palette: Satin Bronze 12 Satin White 19

UPGRADE OPTIONS

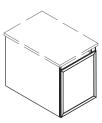
Night Light: Selectable Night Light (2700K/4000K) is preconfigured at 2700K and can be changed to 4000K at time of installation.

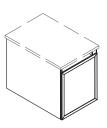












MODEL	DESCRIPTION / UPGRADE OPTIONS	PRICE USD	PRICE CAD
Chrome Frame	12"W × 15"H × 18"D (12-1/8"W × 15"H × 18-3/4"D)		
VP12H2D18FN76	Essentials Palette, Full Drawer	\$1,279	\$1,699
VP12H2D18FS76	Essentials Palette, Full Drawer, Night Light	\$1,649	\$2,199
VP12H2D18FN76	Classic Palette, Full Drawer	\$1,899	\$2,529
VP12H2D18FS76	Classic Palette, Full Drawer, Night Light	\$2,299	\$3,049
VP12H2D18FN76	Inspire Palette, Full Drawer	\$2,529	\$3,349
VP12H2D18FS76	Inspire Palette, Full Drawer, Night Light	\$2,929	\$3,899
Polished Nickel Frame	12"W × 15"H × 18"D (12-1/8"W × 15"H × 18-3/4"D)		
VP12H2D18FN77	Essentials Palette, Full Drawer	\$1,279	\$1,699
VP12H2D18FS77	Essentials Palette, Full Drawer, Night Light	\$1,649	\$2,199
VP12H2D18FN77	Classic Palette, Full Drawer	\$1,899	\$2,529
VP12H2D18FS77	Classic Palette, Full Drawer, Night Light	\$2,299	\$3,049
VP12H2D18FN77	Inspire Palette, Full Drawer	\$2,529	\$3,349
VP12H2D18FS77	Inspire Palette, Full Drawer, Night Light	\$2,929	\$3,899
Matte Gold Frame	12"W × 15"H × 18"D (12-1/8"W × 15"H × 18-3/4"D)		
VP12H2D18FN82	Essentials Palette, Full Drawer	\$1,399	\$1,849
VP12H2D18FS82	Essentials Palette, Full Drawer, Night Light	\$1,799	\$2,399
VP12H2D18FN82	Classic Palette, Full Drawer	\$2,099	\$2,799
VP12H2D18FS82	Classic Palette, Full Drawer, Night Light	\$2,449	\$3,249
VP12H2D18FN82	Inspire Palette, Full Drawer	\$2,629	\$3,499
VP12H2D18FS82	Inspire Palette, Full Drawer, Night Light	\$3,099	\$4,129
Matte Black Frame	12"W × 15"H × 18"D (12-1/8"W × 15"H × 18-3/4"D)		
VP12H2D18FN83	Essentials Palette, Full Drawer	\$1,399	\$1,849
VP12H2D18FS83	Essentials Palette, Full Drawer, Night Light	\$1,799	\$2,399
VP12H2D18FN83	Classic Palette, Full Drawer	\$2,099	\$2,799
VP12H2D18FS83	Classic Palette, Full Drawer, Night Light	\$2,449	\$3,249
VP12H2D18FN83	Inspire Palette, Full Drawer	\$2,629	\$3,499
VP12H2D18FS83	Inspire Palette, Full Drawer, Night Light	\$3,099	\$4,129

COLOR OPTIONS

Select a glass color by inserting the color code into the model number (__):

Essentials Palette:Tinted Gray Mirror 11
White 21

Classic Palette:
Matte White 26
Matte Gray 27
Matte Black 28
Inspire Palette:
Satin Bronze 12
Satin White 19

UPGRADE OPTIONS

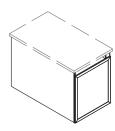
Night Light: Selectable Night Light (2700K/4000K) is preconfigured at 2700K and can be changed to 4000K at time of installation.

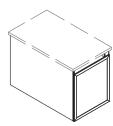


MIRRORS

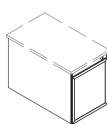
PROFILES® VANITIES

robern.com/profiles









MODEL	DESCRIPTION / UPGRADE OPTIONS	PRICE USD	PRICE CAD
Chrome Frame	12"W × 15"H × 21"D (12-1/8"W × 15"H × 21-3/4"D)		
VP12H2D21FN76	Essentials Palette, Full Drawer	\$1,279	\$1,699
VP12H2D21FS76	Essentials Palette, Full Drawer, Night Light	\$1,649	\$2,199
VP12H2D21FN76	Classic Palette, Full Drawer	\$1,899	\$2,529
VP12H2D21FS76	Classic Palette, Full Drawer, Night Light	\$2,299	\$3,049
VP12H2D21FN76	Inspire Palette, Full Drawer	\$2,529	\$3,349
VP12H2D21FS76	Inspire Palette, Full Drawer, Night Light	\$2,929	\$3,899
Polished Nickel Frame	12"W × 15"H × 21"D (12-1/8"W × 15"H × 21-3/4"D)		
VP12H2D21FN77	Essentials Palette, Full Drawer	\$1,279	\$1,699
VP12H2D21FS77	Essentials Palette, Full Drawer, Night Light	\$1,649	\$2,199
VP12H2D21FN77	Classic Palette, Full Drawer	\$1,899	\$2,529
VP12H2D21FS77	Classic Palette, Full Drawer, Night Light	\$2,299	\$3,049
VP12H2D21FN77	Inspire Palette, Full Drawer	\$2,529	\$3,349
VP12H2D21FS77	Inspire Palette, Full Drawer, Night Light	\$2,929	\$3,899
Matte Gold Frame	12″W × 15″H × 21″D (12-1/8″W × 15″H × 21-3/4″D)		
VP12H2D21FN82	Essentials Palette, Full Drawer	\$1,399	\$1,849
VP12H2D21FS82	Essentials Palette, Full Drawer, Night Light	\$1,799	\$2,399
VP12H2D21FN82	Classic Palette, Full Drawer	\$2,099	\$2,799
VP12H2D21FS82	Classic Palette, Full Drawer, Night Light	\$2,449	\$3,249
VP12H2D21FN82	Inspire Palette, Full Drawer	\$2,629	\$3,499
VP12H2D21FS82	Inspire Palette, Full Drawer, Night Light	\$3,099	\$4,129
Matte Black Frame	12"W × 15"H × 21"D (12-1/8"W × 15"H × 21-3/4"D)		
VP12H2D21FN83	Essentials Palette, Full Drawer	\$1,399	\$1,849
VP12H2D21FS83	Essentials Palette, Full Drawer, Night Light	\$1,799	\$2,399
VP12H2D21FN83	Classic Palette, Full Drawer	\$2,099	\$2,799
VP12H2D21FS83	Classic Palette, Full Drawer, Night Light	\$2,449	\$3,249
VP12H2D21FN83	Inspire Palette, Full Drawer	\$2,629	\$3,499
VP12H2D21FS83	Inspire Palette, Full Drawer, Night Light	\$3,099	\$4,129

COLOR OPTIONS

Select a glass color by inserting the color code into the model number (__):

Essentials Palette: Tinted Gray Mirror

11 White 21

Classic Palette:					
Matte White	26				
Matte Gray	27				
Matte Black	28				
Inspire Palette:					
Satin Bronze	12				
Satin White	19				

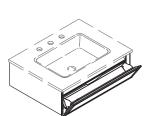
UPGRADE OPTIONS

Night Light: Selectable Night Light (2700K/4000K) is preconfigured at 2700K and can be changed to 4000K at time of installation.



robern.com/profiles







MODEL	DESCRIPTION / UPGRADE OPTIONS	PRICE USD	PRICE CAD
Chrome Frame	24"W×7-½"H×18"D (24-½"W×7-½"H×18-¾"D)		
VP24H1D18RN76	Essentials Palette, False Front	\$1,279	\$1,699
VP24H1D18TN76	Essentials Palette, Tip Out Drawer	\$1,729	\$2,199
VP24H1D18FN76	Essentials Palette, Full Drawer (shown)	\$1,729	\$2,199
VP24H1D18PN76	Essentials Palette, Plumbing Drawer	\$1,729	\$2,199
VP24H1D18RS76	Essentials Palette, False Front, Night Light	\$1,729	\$2,199
VP24H1D18TS76	Essentials Palette, Tip Out Drawer, Night Light	\$2,249	\$2,999
VP24H1D18FS76	Essentials Palette, Full Drawer, Night Light	\$2,249	\$2,999
VP24H1D18PS76	Essentials Palette, Plumbing Drawer, Night Light	\$2,249	\$2,999
VP24H1D18RN76	Classic Palette, False Front	\$1,729	\$2,199
VP24H1D18TN76	Classic Palette, Tip Out Drawer (shown)	\$2,379	\$3,149
VP24H1D18FN76	Classic Palette, Full Drawer	\$2,379	\$3,149
VP24H1D18PN76	Classic Palette, Plumbing Drawer	\$2,379	\$3,149
VP24H1D18R\$76	Classic Palette, False Front, Night Light	\$2,099	\$2,799
VP24H1D18TS76	Classic Palette, Tip Out Drawer, Night Light	\$2,849	\$3,799
VP24H1D18FS76	Classic Palette, Full Drawer, Night Light	\$2,849	\$3,799
VP24H1D18PS76	Classic Palette, Plumbing Drawer, Night Light	\$2,849	\$3,799
VP24H1D18RN76	Inspire Palette, False Front	\$2,099	\$2,799
VP24H1D18TN76	Inspire Palette, Tip Out Drawer	\$3,029	\$4,029
VP24H1D18FN76	Inspire Palette, Full Drawer	\$3,029	\$4,029
VP24H1D18PN76	Inspire Palette, Plumbing Drawer (shown)	\$3,029	\$4,029
VP24H1D18RS76	Inspire Palette, False Front, Night Light	\$2,529	\$3,349
VP24H1D18TS76	Inspire Palette, Tip Out Drawer, Night Light	\$3,449	\$4,579
VP24H1D18FS76	Inspire Palette, Full Drawer, Night Light	\$3,449	\$4,579
VP24H1D18PS76	Inspire Palette, Plumbing Drawer, Night Light	\$3,449	\$4,579

COLOR OPTIONS

Select a glass color by inserting the color code into the model number (__):

11

21

Essentials Palette: Tinted Gray Mirror White Classic Palette:
Matte White 26
Matte Gray 27
Matte Black 28
Inspire Palette:
Satin Bronze 12
Satin White 19

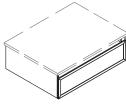
UPGRADE OPTIONS

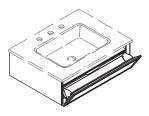
Night Light: Selectable Night Light (2700K/4000K) is preconfigured at 2700K and can be changed to 4000K at time of installation.

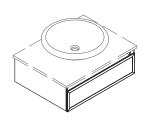


robern.com/profiles









MODEL	DESCRIPTION / UPGRADE OPTIONS	PRICE USD	PRICE CAD
Polished Nickel Frame	24"W×7-1⁄2"H×18"D (24-1⁄8"W×7-1⁄2"H×18-3⁄4"D)		
VP24H1D18RN77	Essentials Palette, False Front	\$1,279	\$1,699
VP24H1D18TN77	Essentials Palette, Tip Out Drawer	\$1,729	\$2,199
VP24H1D18FN77	Essentials Palette, Full Drawer (shown)	\$1,729	\$2,199
VP24H1D18PN77	Essentials Palette, Plumbing Drawer	\$1,729	\$2,199
VP24H1D18RS77	Essentials Palette, False Front, Night Light	\$1,729	\$2,199
VP24H1D18TS77	Essentials Palette, Tip Out Drawer, Night Light	\$2,249	\$2,999
VP24H1D18FS77	Essentials Palette, Full Drawer, Night Light	\$2,249	\$2,999
VP24H1D18PS77	Essentials Palette, Plumbing Drawer, Night Light	\$2,249	\$2,999
VP24H1D18RN77	Classic Palette, False Front	\$1,729	\$2,199
VP24H1D18TN77	Classic Palette, Tip Out Drawer (shown)	\$2,379	\$3,149
VP24H1D18FN77	Classic Palette, Full Drawer	\$2,379	\$3,149
VP24H1D18PN77	Classic Palette, Plumbing Drawer	\$2,379	\$3,149
VP24H1D18RS77	Classic Palette, False Front, Night Light	\$2,099	\$2,799
VP24H1D18TS77	Classic Palette, Tip Out Drawer, Night Light	\$2,849	\$3,799
VP24H1D18FS77	Classic Palette, Full Drawer, Night Light	\$2,849	\$3,799
VP24H1D18PS77	Classic Palette, Plumbing Drawer, Night Light	\$2,849	\$3,799
VP24H1D18RN77	Inspire Palette, False Front	\$2,099	\$2,799
VP24H1D18TN77	Inspire Palette, Tip Out Drawer	\$3,029	\$4,029
VP24H1D18FN77	Inspire Palette, Full Drawer	\$3,029	\$4,029
VP24H1D18PN77	Inspire Palette, Plumbing Drawer (shown)	\$3,029	\$4,029
VP24H1D18RS77	Inspire Palette, False Front, Night Light	\$2,529	\$3,349
VP24H1D18TS77	Inspire Palette, Tip Out Drawer, Night Light	\$3,449	\$4,579
VP24H1D18FS77	Inspire Palette, Full Drawer, Night Light	\$3,449	\$4,579
VP24H1D18PS77	Inspire Palette, Plumbing Drawer, Night Light	\$3,449	\$4,579

COLOR OPTIONS

Select a glass color by inserting the color code into the model number (__):

11

21

Essentials Palette: Tinted Gray Mirror White

Classic Palette: Matte White 26 Matte Gray 27 Matte Black 28 Inspire Palette: Satin Bronze 12 Satin White 19

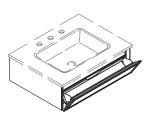
UPGRADE OPTIONS

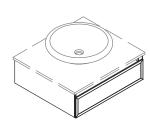
Night Light: Selectable Night Light (2700K/4000K) is preconfigured at 2700K and can be changed to 4000K at time of installation.



robern.com/profiles







MODEL	DESCRIPTION / UPGRADE OPTIONS	PRICE USD	PRICE CAD
Matte Gold Frame	24"W×7-½"H×18"D (24-1/8"W×7-1/2"H×18-3/4"D)		
VP24H1D18RN82	Essentials Palette, False Front	\$1,399	\$1,849
VP24H1D18TN82	Essentials Palette, Tip Out Drawer	\$1,899	\$2,529
VP24H1D18FN82	Essentials Palette, Full Drawer	\$1,899	\$2,529
VP24H1D18PN82	Essentials Palette, Plumbing Drawer	\$1,899	\$2,529
VP24H1D18RS82	Essentials Palette, False Front, Night Light	\$1,849	\$2,449
VP24H1D18TS82	Essentials Palette, Tip Out Drawer, Night Light	\$2,379	\$3,149
VP24H1D18FS82	Essentials Palette, Full Drawer, Night Light	\$2,379	\$3,149
VP24H1D18PS82	Essentials Palette, Plumbing Drawer, Night Light	\$2,379	\$3,149
VP24H1D18RN82	Classic Palette, False Front	\$1,849	\$2,449
VP24H1D18TN82	Classic Palette, Tip Out Drawer	\$2,529	\$3,349
VP24H1D18FN82	Classic Palette, Full Drawer	\$2,529	\$3,349
VP24H1D18PN82	Classic Palette, Plumbing Drawer	\$2,529	\$3,349
VP24H1D18RS82	Classic Palette, False Front, Night Light	\$2,279	\$3,029
VP24H1D18T\$82	Classic Palette, Tip Out Drawer, Night Light	\$3,029	\$4,029
VP24H1D18FS82	Classic Palette, Full Drawer, Night Light	\$3,029	\$4,029
VP24H1D18P\$82	Classic Palette, Plumbing Drawer, Night Light	\$3,029	\$4,029
VP24H1D18RN82	Inspire Palette, False Front	\$2,279	\$3,029
VP24H1D18TN82	Inspire Palette, Tip Out Drawer	\$3,149	\$4,179
VP24H1D18FN82	Inspire Palette, Full Drawer	\$3,149	\$4,179
VP24H1D18PN82	Inspire Palette, Plumbing Drawer	\$3,149	\$4,179
VP24H1D18RS82	Inspire Palette, False Front, Night Light	\$2,629	\$3,499
VP24H1D18TS82	Inspire Palette, Tip Out Drawer, Night Light	\$3,579	\$4,749
VP24H1D18FS82	Inspire Palette, Full Drawer, Night Light	\$3,579	\$4,749
VP24H1D18PS82	Inspire Palette, Plumbing Drawer, Night Light	\$3,579	\$4,749

COLOR OPTIONS

Select a glass color by inserting the color code into the model number (__):

Essentials Palette: Tinted Gray Mirror

11 White 21

Classic Palette: Matte White 26 Matte Gray 27 Matte Black 28 Inspire Palette: Satin Bronze 12 Satin White 19

UPGRADE OPTIONS

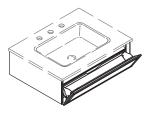
Night Light: Selectable Night Light (2700K/4000K) is preconfigured at 2700K and can be changed to 4000K at time of installation.

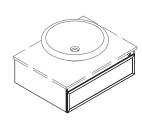


robern.com/profiles









MODEL	DESCRIPTION / UPGRADE OPTIONS	PRICE USD	PRICE CAD
Matte Black Frame	24"W×7-½"H×18"D (24-1/8"W×7-1/2"H×18-3/4"D)		
VP24H1D18RN83	Essentials Palette, False Front	\$1,399	\$1,849
VP24H1D18TN83	Essentials Palette, Tip Out Drawer	\$1,899	\$2,529
VP24H1D18FN83	Essentials Palette, Full Drawer	\$1,899	\$2,529
VP24H1D18PN83	Essentials Palette, Plumbing Drawer	\$1,899	\$2,529
VP24H1D18R\$83	Essentials Palette, False Front, Night Light	\$1,849	\$2,449
VP24H1D18TS83	Essentials Palette, Tip Out Drawer, Night Light	\$2,379	\$3,149
VP24H1D18FS83	Essentials Palette, Full Drawer, Night Light	\$2,379	\$3,149
VP24H1D18PS83	Essentials Palette, Plumbing Drawer, Night Light	\$2,379	\$3,149
VP24H1D18RN83	Classic Palette, False Front	\$1,849	\$2,449
VP24H1D18TN83	Classic Palette, Tip Out Drawer	\$2,529	\$3,349
VP24H1D18FN83	Classic Palette, Full Drawer	\$2,529	\$3,349
VP24H1D18PN83	Classic Palette, Plumbing Drawer	\$2,529	\$3,349
VP24H1D18RS83	Classic Palette, False Front, Night Light	\$2,279	\$3,029
VP24H1D18TS83	Classic Palette, Tip Out Drawer, Night Light	\$3,029	\$4,029
VP24H1D18FS83	Classic Palette, Full Drawer, Night Light	\$3,029	\$4,029
VP24H1D18PS83	Classic Palette, Plumbing Drawer, Night Light	\$3,029	\$4,029
VP24H1D18RN83	Inspire Palette, False Front	\$2,279	\$3,029
VP24H1D18TN83	Inspire Palette, Tip Out Drawer	\$3,149	\$4,179
VP24H1D18FN83	Inspire Palette, Full Drawer	\$3,149	\$4,179
VP24H1D18PN83	Inspire Palette, Plumbing Drawer	\$3,149	\$4,179
VP24H1D18RS83	Inspire Palette, False Front, Night Light	\$2,629	\$3,499
VP24H1D18TS83	Inspire Palette, Tip Out Drawer, Night Light	\$3,579	\$4,749
VP24H1D18F\$83	Inspire Palette, Full Drawer, Night Light	\$3,579	\$4,749
VP24H1D18PS83	Inspire Palette, Plumbing Drawer, Night Light	\$3,579	\$4,749

COLOR OPTIONS

Select a glass color by inserting the color code into the model number (__):

11

21

Essentials Palette: Tinted Gray Mirror White

Classic Palette: Matte White 26 Matte Gray 27 Matte Black 28 Inspire Palette: Satin Bronze 12 Satin White 19

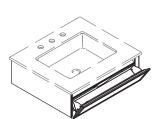
UPGRADE OPTIONS

Night Light: Selectable Night Light (2700K/4000K) is preconfigured at 2700K and can be changed to 4000K at time of installation.



robern.com/profiles







MODEL	DESCRIPTION / UPGRADE OPTIONS	PRICE USD	PRICE CAD
Chrome Frame	24"W×7-½"H×21"D (24-1%"W×7-1½"H×21-3½"D)		
VP24H1D21RN76	Essentials Palette, False Front	\$1,279	\$1,699
VP24H1D21TN76	Essentials Palette, Tip Out Drawer	\$1,729	\$2,199
VP24H1D21FN76	Essentials Palette, Full Drawer	\$1,729	\$2,199
VP24H1D21PN76	Essentials Palette, Plumbing Drawer	\$1,729	\$2,199
VP24H1D21RS76	Essentials Palette, False Front, Night Light	\$1,729	\$2,199
VP24H1D21TS76	Essentials Palette, Tip Out Drawer, Night Light	\$2,249	\$2,999
VP24H1D21FS76	Essentials Palette, Full Drawer, Night Light	\$2,249	\$2,999
VP24H1D21PS76	Essentials Palette, Plumbing Drawer, Night Light	\$2,249	\$2,999
VP24H1D21RN76	Classic Palette, False Front	\$1,729	\$2,199
VP24H1D21TN76	Classic Palette, Tip Out Drawer	\$2,379	\$3,149
VP24H1D21FN76	Classic Palette, Full Drawer	\$2,379	\$3,149
VP24H1D21PN76	Classic Palette, Plumbing Drawer	\$2,379	\$3,149
VP24H1D21RS76	Classic Palette, False Front, Night Light	\$2,099	\$2,799
VP24H1D21TS76	Classic Palette, Tip Out Drawer, Night Light	\$2,849	\$3,799
VP24H1D21FS76	Classic Palette, Full Drawer, Night Light	\$2,849	\$3,799
VP24H1D21PS76	Classic Palette, Plumbing Drawer, Night Light	\$2,849	\$3,799
VP24H1D21RN76	Inspire Palette, False Front	\$2,099	\$2,799
VP24H1D21TN76	Inspire Palette, Tip Out Drawer	\$3,029	\$4,029
VP24H1D21FN76	Inspire Palette, Full Drawer	\$3,029	\$4,029
VP24H1D21PN76	Inspire Palette, Plumbing Drawer	\$3,029	\$4,029
VP24H1D21RS76	Inspire Palette, False Front, Night Light	\$2,529	\$3,349
VP24H1D21TS76	Inspire Palette, Tip Out Drawer, Night Light	\$3,449	\$4,579
VP24H1D21FS76	Inspire Palette, Full Drawer, Night Light	\$3,449	\$4,579
VP24H1D21PS76	Inspire Palette, Plumbing Drawer, Night Light	\$3,449	\$4,579

COLOR OPTIONS

Select a glass color by inserting the color code into the model number (__):

11

21

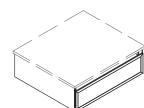
Essentials Palette: Tinted Gray Mirror White Classic Palette:
Matte White 26
Matte Gray 27
Matte Black 28
Inspire Palette:
Satin Bronze 12
Satin White 19

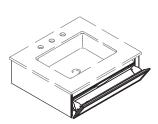
UPGRADE OPTIONS

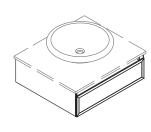
Night Light: Selectable Night Light (2700K/4000K) is preconfigured at 2700K and can be changed to 4000K at time of installation.



robern.com/profiles







MODEL	DESCRIPTION / UPGRADE OPTIONS	PRICE USD	PRICE CAD
Polished Nickel Frame	24"W × 7-1/2"H × 21"D (24-1/8"W × 7-1/2"H × 21-3/4"D)		
VP24H1D21RN77	Essentials Palette, False Front	\$1,279	\$1,699
VP24H1D21TN77	Essentials Palette, Tip Out Drawer	\$1,729	\$2,199
VP24H1D21FN77	Essentials Palette, Full Drawer	\$1,729	\$2,199
VP24H1D21PN77	Essentials Palette, Plumbing Drawer	\$1,729	\$2,199
VP24H1D21RS77	Essentials Palette, False Front, Night Light	\$1,729	\$2,199
VP24H1D21TS77	Essentials Palette, Tip Out Drawer, Night Light	\$2,249	\$2,999
VP24H1D21FS77	Essentials Palette, Full Drawer, Night Light	\$2,249	\$2,999
VP24H1D21PS77	Essentials Palette, Plumbing Drawer, Night Light	\$2,249	\$2,999
VP24H1D21RN77	Classic Palette, False Front	\$1,729	\$2,199
VP24H1D21TN77	Classic Palette, Tip Out Drawer	\$2,379	\$3,149
VP24H1D21FN77	Classic Palette, Full Drawer	\$2,379	\$3,149
VP24H1D21PN77	Classic Palette, Plumbing Drawer	\$2,379	\$3,149
VP24H1D21RS77	Classic Palette, False Front, Night Light	\$2,099	\$2,799
VP24H1D21TS77	Classic Palette, Tip Out Drawer, Night Light	\$2,849	\$3,799
VP24H1D21FS77	Classic Palette, Full Drawer, Night Light	\$2,849	\$3,799
VP24H1D21PS77	Classic Palette, Plumbing Drawer, Night Light	\$2,849	\$3,799
VP24H1D21RN77	Inspire Palette, False Front	\$2,099	\$2,799
VP24H1D21TN77	Inspire Palette, Tip Out Drawer	\$3,029	\$4,029
VP24H1D21FN77	Inspire Palette, Full Drawer	\$3,029	\$4,029
VP24H1D21PN77	Inspire Palette, Plumbing Drawer	\$3,029	\$4,029
VP24H1D21RS77	Inspire Palette, False Front, Night Light	\$2,529	\$3,349
VP24H1D21TS77	Inspire Palette, Tip Out Drawer, Night Light	\$3,449	\$4,579
VP24H1D21FS77	Inspire Palette, Full Drawer, Night Light	\$3,449	\$4,579
VP24H1D21PS77	Inspire Palette, Plumbing Drawer, Night Light	\$3,449	\$4,579

COLOR OPTIONS

Select a glass color by inserting the color code into the model number (__):

11

21

Essentials Palette: Tinted Gray Mirror White

Matte White Matte Gray Matte Black Inspire Palette: Satin Bronze Satin White

Classic Palette:

UPGRADE OPTIONS

Night Light: Selectable Night Light (2700K/4000K) is preconfigured at 2700K and can be changed to 4000K at time of installation.

continued on next page »



26

27

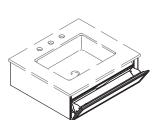
28

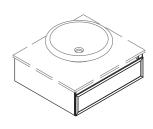
12

19

robern.com/profiles







MODEL	DESCRIPTION / UPGRADE OPTIONS	PRICE USD	PRICE CAD
Matte Gold Frame	24"W×7-½"H×21"D (24-1/8"W×7-1/2"H×21-3/4"D)		
VP24H1D21RN82	Essentials Palette, False Front	\$1,399	\$1,849
VP24H1D21TN82	Essentials Palette, Tip Out Drawer	\$1,899	\$2,529
VP24H1D21FN82	Essentials Palette, Full Drawer	\$1,899	\$2,529
VP24H1D21PN82	Essentials Palette, Plumbing Drawer	\$1,899	\$2,529
VP24H1D21RS82	Essentials Palette, False Front, Night Light	\$1,849	\$2,449
VP24H1D21TS82	Essentials Palette, Tip Out Drawer, Night Light	\$2,379	\$3,149
VP24H1D21FS82	Essentials Palette, Full Drawer, Night Light	\$2,379	\$3,149
VP24H1D21PS82	Essentials Palette, Plumbing Drawer, Night Light	\$2,379	\$3,149
VP24H1D21RN82	Classic Palette, False Front	\$1,849	\$2,449
VP24H1D21TN82	Classic Palette, Tip Out Drawer	\$2,529	\$3,349
VP24H1D21FN82	Classic Palette, Full Drawer	\$2,529	\$3,349
VP24H1D21PN82	Classic Palette, Plumbing Drawer	\$2,529	\$3,349
VP24H1D21RS82	Classic Palette, False Front, Night Light	\$2,279	\$3,029
VP24H1D21TS82	Classic Palette, Tip Out Drawer, Night Light	\$3,029	\$4,029
VP24H1D21FS82	Classic Palette, Full Drawer, Night Light	\$3,029	\$4,029
VP24H1D21P\$82	Classic Palette, Plumbing Drawer, Night Light	\$3,029	\$4,029
VP24H1D21RN82	Inspire Palette, False Front	\$2,279	\$3,029
VP24H1D21TN82	Inspire Palette, Tip Out Drawer	\$3,149	\$4,179
VP24H1D21FN82	Inspire Palette, Full Drawer	\$3,149	\$4,179
VP24H1D21PN82	Inspire Palette, Plumbing Drawer	\$3,149	\$4,179
VP24H1D21RS82	Inspire Palette, False Front, Night Light	\$2,629	\$3,499
VP24H1D21TS82	Inspire Palette, Tip Out Drawer, Night Light	\$3,579	\$4,749
VP24H1D21FS82	Inspire Palette, Full Drawer, Night Light	\$3,579	\$4,749
VP24H1D21PS82	Inspire Palette, Plumbing Drawer, Night Light	\$3,579	\$4,749

COLOR OPTIONS

Select a glass color by inserting the color code into the model number (__):

11

21

Essentials Palette: Tinted Gray Mirror White Classic Palette:
Matte White 26
Matte Gray 27
Matte Black 28
Inspire Palette:
Satin Bronze 12
Satin White 19

UPGRADE OPTIONS

Night Light: Selectable Night Light (2700K/4000K) is preconfigured at 2700K and can be changed to 4000K at time of installation.



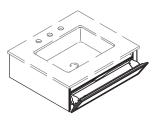
CRAFT SERIES

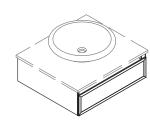
PROFILES® VANITIES

robern.com/profiles









MODEL	DESCRIPTION / UPGRADE OPTIONS	PRICE USD	PRICE CAD
Matte Black Frame	24"W × 7-½"H × 21"D (24-1/8"W × 7-1/2"H × 21-3/4"D)		
VP24H1D21RN83	Essentials Palette, False Front	\$1,399	\$1,849
VP24H1D21TN83	Essentials Palette, Tip Out Drawer	\$1,899	\$2,529
VP24H1D21FN83	Essentials Palette, Full Drawer	\$1,899	\$2,529
VP24H1D21PN83	Essentials Palette, Plumbing Drawer	\$1,899	\$2,529
VP24H1D21RS83	Essentials Palette, False Front, Night Light	\$1,849	\$2,449
VP24H1D21TS83	Essentials Palette, Tip Out Drawer, Night Light	\$2,379	\$3,149
VP24H1D21FS83	Essentials Palette, Full Drawer, Night Light	\$2,379	\$3,149
VP24H1D21PS83	Essentials Palette, Plumbing Drawer, Night Light	\$2,379	\$3,149
VP24H1D21RN83	Classic Palette, False Front	\$1,849	\$2,449
VP24H1D21TN83	Classic Palette, Tip Out Drawer	\$2,529	\$3,349
VP24H1D21FN83	Classic Palette, Full Drawer	\$2,529	\$3,349
VP24H1D21PN83	Classic Palette, Plumbing Drawer	\$2,529	\$3,349
VP24H1D21RS83	Classic Palette, False Front, Night Light	\$2,279	\$3,029
VP24H1D21TS83	Classic Palette, Tip Out Drawer, Night Light	\$3,029	\$4,029
VP24H1D21FS83	Classic Palette, Full Drawer, Night Light	\$3,029	\$4,029
VP24H1D21PS83	Classic Palette, Plumbing Drawer, Night Light	\$3,029	\$4,029
VP24H1D21RN83	Inspire Palette, False Front	\$2,279	\$3,029
VP24H1D21TN83	Inspire Palette, Tip Out Drawer	\$3,149	\$4,179
VP24H1D21FN83	Inspire Palette, Full Drawer	\$3,149	\$4,179
VP24H1D21PN83	Inspire Palette, Plumbing Drawer	\$3,149	\$4,179
VP24H1D21RS83	Inspire Palette, False Front, Night Light	\$2,629	\$3,499
VP24H1D21TS83	Inspire Palette, Tip Out Drawer, Night Light	\$3,579	\$4,749
VP24H1D21FS83	Inspire Palette, Full Drawer, Night Light	\$3,579	\$4,749
VP24H1D21PS83	Inspire Palette, Plumbing Drawer, Night Light	\$3,579	\$4,749

COLOR OPTIONS

Select a glass color by inserting the color code into the model number (__):

11

21

Essentials Palette: Tinted Gray Mirror White

Classic Palette: Matte White 26 Matte Gray 27 Matte Black 28 Inspire Palette: Satin Bronze 12 Satin White 19

UPGRADE OPTIONS

Night Light: Selectable Night Light (2700K/4000K) is preconfigured at 2700K and can be changed to 4000K at time of installation.



\$4,429

\$4,949

\$4,949

\$3,329

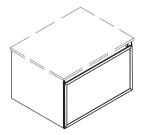
\$3,729

\$3,729

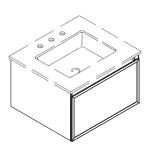
MIRRORS

PROFILES® VANITIES

robern.com/profiles



MODEL	DESCRIPTION / UPGRADE OPTIONS	PRICE USD	PRICE CAD
Chrome Frame	24"W × 15"H × 18"D (24-1/8"W × 15"H × 18-3/4"D)		
VP24H2D18FN76	Essentials Palette, Full Drawer (shown)	\$2,099	\$2,799
VP24H2D18PN76	Essentials Palette, Plumbing Drawer	\$2,099	\$2,799
VP24H2D18FS76	Essentials Palette, Full Drawer, Night Light	\$2,529	\$3,349
VP24H2D18PS76	Essentials Palette, Plumbing Drawer, Night Light	\$2,529	\$3,349
VP24H2D18FN76	Classic Palette, Full Drawer	\$2,629	\$3,499
VP24H2D18PN76	Classic Palette, Plumbing Drawer	\$2,629	\$3,499
VP24H2D18FS76	Classic Palette, Full Drawer, Night Light	\$3,149	\$4,179
VP24H2D18PS76	Classic Palette, Plumbing Drawer, Night Light	\$3,149	\$4,179
VP24H2D18FN76	Inspire Palette, Full Drawer	\$3,329	\$4,429
VP24H2D18PN76	Inspire Palette, Plumbing Drawer	\$3,329	\$4,429
VP24H2D18FS76	Inspire Palette, Full Drawer, Night Light	\$3,729	\$4,949
VP24H2D18PS76	Inspire Palette, Plumbing Drawer, Night Light	\$3,729	\$4,949
Polished Nickel Frame	24"W × 15"H × 18"D (24-1/8"W × 15"H × 18-3/4"D)		
VP24H2D18FN77	Essentials Palette, Full Drawer	\$2,099	\$2,799
VP24H2D18PN77	Essentials Palette, Plumbing Drawer (shown)	\$2,099	\$2,799
VP24H2D18FS77	Essentials Palette, Full Drawer, Night Light	\$2,529	\$3,349
VP24H2D18PS77	Essentials Palette, Plumbing Drawer, Night Light	\$2,529	\$3,349
VP24H2D18FN77	Classic Palette, Full Drawer	\$2,629	\$3,499
VP24H2D18PN77	Classic Palette, Plumbing Drawer	\$2,629	\$3,499
VP24H2D18FS77	Classic Palette, Full Drawer, Night Light	\$3,149	\$4,179
VP24H2D18PS77	Classic Palette, Plumbing Drawer, Night Light	\$3,149	\$4,179
VP24H2D18FN77	Inspire Palette, Full Drawer	\$3,329	\$4,429



CO	LOR	OPT	ION:

Select a glass color by inserting the color code into the model number (__):

11

21

Essentials Palette: Tinted Gray Mirror White

VP24H2D18P__N77

VP24H2D18F__S77

VP24H2D18P__S77

Classic Palette: Matte White 26 Matte Gray 27 Matte Black 28 Inspire Palette: Satin Bronze 12 Satin White 19

Inspire Palette, Plumbing Drawer

Inspire Palette, Full Drawer, Night Light

Inspire Palette, Plumbing Drawer, Night Light

UPGRADE OPTIONS

Night Light: Selectable Night Light (2700K/4000K) is preconfigured at 2700K and can be changed to 4000K at time of installation.



CRAFT SERIES

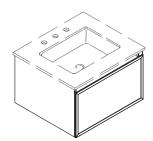
PROFILES® VANITIES

robern.com/profiles



MODEL	DESCRIPTION / UPGRADE OPTIONS	PRICE USD	PRICE CAD
Matte Gold Frame	24"W × 15"H × 18"D (24-1/8"W × 15"H × 18-3/4"D)		
VP24H2D18FN82	Essentials Palette, Full Drawer (shown)	\$2,249	\$2,999
VP24H2D18PN82	Essentials Palette, Plumbing Drawer	\$2,249	\$2,999
VP24H2D18FS82	Essentials Palette, Full Drawer, Night Light	\$2,629	\$3,499
VP24H2D18PS82	Essentials Palette, Plumbing Drawer, Night Light	\$2,629	\$3,499
VP24H2D18FN82	Classic Palette, Full Drawer	\$2,849	\$3,799
VP24H2D18PN82	Classic Palette, Plumbing Drawer	\$2,849	\$3,799
VP24H2D18FS82	Classic Palette, Full Drawer, Night Light	\$3,329	\$4,429
VP24H2D18PS82	Classic Palette, Plumbing Drawer, Night Light	\$3,329	\$4,429
VP24H2D18FN82	Inspire Palette, Full Drawer	\$3,449	\$4,579
VP24H2D18PN82	Inspire Palette, Plumbing Drawer	\$3,449	\$4,579
VP24H2D18FS82	Inspire Palette, Full Drawer, Night Light	\$3,899	\$5,179
VP24H2D18PS82	Inspire Palette, Plumbing Drawer, Night Light	\$3,899	\$5,179
Matte Black Frame	24"W × 15"H × 18"D (24-1/8" W × 15" H × 18-3/4" D)		
VP24H2D18FN83	Essentials Palette, Full Drawer	\$2,249	\$2,999
VP24H2D18PN83	Essentials Palette, Plumbing Drawer (shown)	\$2,249	\$2,999
VP24H2D18FS83	Essentials Palette, Full Drawer, Night Light	\$2,629	\$3,499
VP24H2D18PS83	Essentials Palette, Plumbing Drawer, Night Light	\$2,629	\$3,499
VP24H2D18FN83	Classic Palette, Full Drawer	\$2,849	\$3,799
VP24H2D18PN83	Classic Palette, Plumbing Drawer	\$2,849	\$3,799
VP24H2D18FS83	Classic Palette, Full Drawer, Night Light	\$3,329	\$4,429
VP24H2D18PS83	Classic Palette, Plumbing Drawer, Night Light	\$3,329	\$4,429
VP24H2D18FN83	Inspire Palette, Full Drawer	\$3,449	\$4,579
VP24H2D18PN83	Inspire Palette, Plumbing Drawer	\$3,449	\$4,579
VP24H2D18FS83	Inspire Palette, Full Drawer, Night Light	\$3,899	\$5,179

Inspire Palette, Plumbing Drawer, Night Light



COLOR OPTIONS	Classic Palette:		UPGRADE OPTIONS
Select a glass color by	Matte White	26	Night Light: Selectable Night
inserting the color code into	Matte Gray	27	Light (2700K/4000K) is
the model number ():	Matte Black	28	preconfigured at 2700K and

the model number (__):

Essentials Palette:

Tinted Gray Mirror 11 Satin Bronze
White 21 Satin White

VP24H2D18P__S83

can be changed to 4000K at time of installation.

\$3,899

\$5,179

continued on next page »



12

19

\$4,429

\$4,949

\$4,949

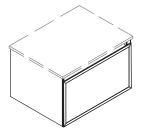
\$3,329

\$3,729

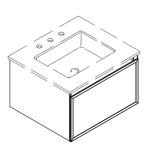
\$3,729

PROFILES® VANITIES





MODEL	DESCRIPTION / UPGRADE OPTIONS		PRICE CAD
Chrome Frame	24″W × 15″H × 21″D (24-1/8″W × 15″H × 21-3/4″D)		
VP24H2D21FN76	Essentials Palette, Full Drawer (shown)	\$2,099	\$2,799
VP24H2D21PN76	Essentials Palette, Plumbing Drawer	\$2,099	\$2,799
VP24H2D21FS76	Essentials Palette, Full Drawer, Night Light	\$2,529	\$3,349
VP24H2D21PS76	Essentials Palette, Plumbing Drawer, Night Light	\$2,529	\$3,349
VP24H2D21FN76	Classic Palette, Full Drawer	\$2,629	\$3,499
VP24H2D21PN76	Classic Palette, Plumbing Drawer	\$2,629	\$3,499
VP24H2D21FS76	Classic Palette, Full Drawer, Night Light	\$3,149	\$4,179
VP24H2D21PS76	Classic Palette, Plumbing Drawer, Night Light	\$3,149	\$4,179
VP24H2D21FN76	Inspire Palette, Full Drawer	\$3,329	\$4,429
VP24H2D21PN76	Inspire Palette, Plumbing Drawer	\$3,329	\$4,429
VP24H2D21FS76	Inspire Palette, Full Drawer, Night Light	\$3,729	\$4,949
VP24H2D21P\$76	Inspire Palette, Plumbing Drawer, Night Light	\$3,729	\$4,949
Polished Nickel Frame	24"W × 15"H × 21"D (24-1/8"W × 15"H × 21-3/4"D)		
VP24H2D21FN77	Essentials Palette, Full Drawer	\$2,099	\$2,799
VP24H2D21PN77	Essentials Palette, Plumbing Drawer (shown)	\$2,099	\$2,799
VP24H2D21FS77	Essentials Palette, Full Drawer, Night Light	\$2,529	\$3,349
VP24H2D21PS77	Essentials Palette, Plumbing Drawer, Night Light	\$2,529	\$3,349
VP24H2D21FN77	Classic Palette, Full Drawer	\$2,629	\$3,499
VP24H2D21PN77	Classic Palette, Plumbing Drawer	\$2,629	\$3,499
VP24H2D21FS77	Classic Palette, Full Drawer, Night Light	\$3,149	\$4,179
VP24H2D21PS77	Classic Palette, Plumbing Drawer, Night Light	\$3,149	\$4,179
VP24H2D21FN77	Inspire Palette, Full Drawer	\$3,329	\$4,429



COLOR OPTIONS

Select a glass color by inserting the color code into the model number (__):

VP24H2D21P__N77

VP24H2D21F__S77

VP24H2D21P__S77

Essentials Palette: Tinted Gray Mirror

11 White 21 Classic Palette: Matte White 26 Matte Gray 27 Matte Black 28 Inspire Palette: Satin Bronze 12 Satin White 19

Inspire Palette, Plumbing Drawer

Inspire Palette, Full Drawer, Night Light

Inspire Palette, Plumbing Drawer, Night Light

UPGRADE OPTIONS

Night Light: Selectable Night Light (2700K/4000K) is preconfigured at 2700K and can be changed to 4000K at time of installation.



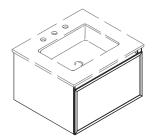
MIRRORS

PROFILES® VANITIES

robern.com/profiles



MODEL	DESCRIPTION / UPGRADE OPTIONS	PRICE USD	PRICE CAD
Matte Gold Frame	24"W × 15"H × 21"D (24-1/8"W × 15"H × 21-3/4"D)		
VP24H2D21FN82	Essentials Palette, Full Drawer (shown)	\$2,249	\$2,999
VP24H2D21PN82	Essentials Palette, Plumbing Drawer	\$2,249	\$2,999
VP24H2D21FS82	Essentials Palette, Full Drawer, Night Light	\$2,629	\$3,499
VP24H2D21PS82	Essentials Palette, Plumbing Drawer, Night Light	\$2,629	\$3,499
VP24H2D21FN82	Classic Palette, Full Drawer	\$2,849	\$3,799
VP24H2D21PN82	Classic Palette, Plumbing Drawer	\$2,849	\$3,799
VP24H2D21FS82	Classic Palette, Full Drawer, Night Light	\$3,329	\$4,429
VP24H2D21PS82	Classic Palette, Plumbing Drawer, Night Light	\$3,329	\$4,429
VP24H2D21FN82	Inspire Palette, Full Drawer	\$3,449	\$4,579
VP24H2D21PN82	Inspire Palette, Plumbing Drawer	\$3,449	\$4,579
VP24H2D21FS82	Inspire Palette, Full Drawer, Night Light	\$3,899	\$5,179
VP24H2D21PS82	Inspire Palette, Plumbing Drawer, Night Light	\$3,899	\$5,179
Matte Black Frame	24"W × 15"H × 21"D (24-1/8"W × 15"H × 21-3/4"D)		
VP24H2D21FN83	Essentials Palette, Full Drawer	\$2,249	\$2,999
VP24H2D21PN83	Essentials Palette, Plumbing Drawer (shown)	\$2,249	\$2,999
VP24H2D21FS83	Essentials Palette, Full Drawer, Night Light	\$2,629	\$3,499
VP24H2D21PS83	Essentials Palette, Plumbing Drawer, Night Light	\$2,629	\$3,499
VP24H2D21FN83	Classic Palette, Full Drawer	\$2,849	\$3,799
VP24H2D21PN83	Classic Palette, Plumbing Drawer	\$2,849	\$3,799
VP24H2D21FS83	Classic Palette, Full Drawer, Night Light	\$3,329	\$4,429
VP24H2D21PS83	Classic Palette, Plumbing Drawer, Night Light	\$3,329	\$4,429
VP24H2D21FN83	Inspire Palette, Full Drawer	\$3,449	\$4,579



VP24H2D21P__N83

VP24H2D21F__S83

VP24H2D21P__S83

Tinted Gray Mirror

White

11

21

COLOR OPTIONS	Classic Palette:		UPGRADE OPTIONS
Select a glass color by	Matte White	26	Night Light: Selectable Night
inserting the color code into	Matte Gray	27	Light (2700K/4000K) is
the model number ():	Matte Black	28	preconfigured at 2700K and
Essentials Palette:	Inspire Palette:		can be changed to 4000K at
Tintod Gray Mirror 11	Satin Bronze	12	time of installation.

Satin Bronze

Satin White

Inspire Palette, Plumbing Drawer

Inspire Palette, Full Drawer, Night Light

Inspire Palette, Plumbing Drawer, Night Light

continued on next page »

\$4,579

\$5,179

\$5,179

\$3,449

\$3,899

\$3,899

12

19

MIRRORS

PROFILES® VANITIES

robern.com/profiles





MODEL

Chrome Frame



VP30H1D18P__S76

DESCRIPTION / UPGRADE OPTIONS	PRICE USD	PRICE CAD
30"W×7-½"H×18"D (30-1/8"W×7-1/2"H×18-3/4"D)		
Essentials Palette, False Front (shown)	\$1,949	\$2,599
Essentials Palette, Tip Out Drawer	\$2,529	\$3,349
Essentials Palette, Full Drawer	\$2,529	\$3,349
Essentials Palette, Plumbing Drawer	\$2,529	\$3,349
Essentials Palette, False Front, Night Light	\$2,449	\$3,249
Essentials Palette, Tip Out Drawer, Night Light	\$3,099	\$4,129
Essentials Palette, Full Drawer, Night Light	\$3,099	\$4,129
Essentials Palette, Plumbing Drawer, Night Light	\$3,099	\$4,129
Classic Palette, False Front	\$2,379	\$3,149
Classic Palette, Tip Out Drawer (shown)	\$3,149	\$4,179
Classic Palette, Full Drawer	\$3,149	\$4,179
Classic Palette, Plumbing Drawer	\$3,149	\$4,179
Classic Palette, False Front, Night Light	\$2,849	\$3,799
Classic Palette, Tip Out Drawer, Night Light	\$3,679	\$4,899
Classic Palette, Full Drawer, Night Light	\$3,679	\$4,899
Classic Palette, Plumbing Drawer, Night Light	\$3,679	\$4,899
Inspire Palette, False Front	\$2,799	\$3,729
Inspire Palette, Tip Out Drawer	\$3,729	\$4,949
Inspire Palette, Full Drawer	\$3,729	\$4,949
Inspire Palette, Plumbing Drawer (shown)	\$3,729	\$4,949
Inspire Palette, False Front, Night Light	\$3,249	\$4,329
Inspire Palette, Tip Out Drawer, Night Light	\$4,299	\$5,729
Inspire Palette, Full Drawer, Night Light	\$4,299	\$5,729
Inspire Palette, Plumbing Drawer, Night Light	\$4,299	\$5,729

COLOR OPTIONS

Select a glass color by inserting the color code into the model number (__):

11

21

Essentials Palette: Tinted Gray Mirror White

Classic Palette: Matte White 26 Matte Gray 27 Matte Black 28 **Inspire Palette:** Satin Bronze 12 Satin White 19

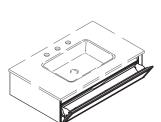
UPGRADE OPTIONS

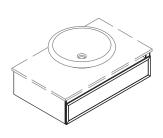
Night Light: Selectable Night Light (2700K/4000K) is preconfigured at 2700K and can be changed to 4000K at time of installation.



robern.com/profiles







MODEL	DEL DESCRIPTION / UPGRADE OPTIONS		PRICE CAD
Polished Nickel Frame	30"W × 7-½"H × 18"D (30-1/8"W × 7-1/2"H × 18- 3 /4"D)		
VP30H1D18RN77	Essentials Palette, False Front (shown)	\$1,949	\$2,599
VP30H1D18TN77	Essentials Palette, Tip Out Drawer	\$2,529	\$3,349
VP30H1D18FN77	Essentials Palette, Full Drawer	\$2,529	\$3,349
VP30H1D18PN77	Essentials Palette, Plumbing Drawer	\$2,529	\$3,349
VP30H1D18RS77	Essentials Palette, False Front, Night Light	\$2,449	\$3,249
VP30H1D18TS77	Essentials Palette, Tip Out Drawer, Night Light	\$3,099	\$4,129
VP30H1D18FS77	Essentials Palette, Full Drawer, Night Light	\$3,099	\$4,129
VP30H1D18PS77	Essentials Palette, Plumbing Drawer, Night Light	\$3,099	\$4,129
VP30H1D18RN77	Classic Palette, False Front	\$2,379	\$3,149
VP30H1D18TN77	Classic Palette, Tip Out Drawer (shown)	\$3,149	\$4,179
VP30H1D18FN77	Classic Palette, Full Drawer	\$3,149	\$4,179
VP30H1D18PN77	Classic Palette, Plumbing Drawer	\$3,149	\$4,179
VP30H1D18RS77	Classic Palette, False Front, Night Light	\$2,849	\$3,799
VP30H1D18TS77	Classic Palette, Tip Out Drawer, Night Light	\$3,679	\$4,899
VP30H1D18FS77	Classic Palette, Full Drawer, Night Light	\$3,679	\$4,899
VP30H1D18PS77	Classic Palette, Plumbing Drawer, Night Light	\$3,679	\$4,899
VP30H1D18RN77	Inspire Palette, False Front	\$2,799	\$3,729
VP30H1D18TN77	Inspire Palette, Tip Out Drawer	\$3,729	\$4,949
VP30H1D18FN77	Inspire Palette, Full Drawer	\$3,729	\$4,949
VP30H1D18PN77	Inspire Palette, Plumbing Drawer (shown)	\$3,729	\$4,949
VP30H1D18RS77	Inspire Palette, False Front, Night Light	\$3,249	\$4,329
VP30H1D18TS77	Inspire Palette, Tip Out Drawer, Night Light	\$4,299	\$5,729
VP30H1D18FS77	Inspire Palette, Full Drawer, Night Light	\$4,299	\$5,729
VP30H1D18PS77	Inspire Palette, Plumbing Drawer, Night Light	\$4,299	\$5,729

COLOR OPTIONS

Select a glass color by inserting the color code into the model number (__):

11

21

Essentials Palette: Tinted Gray Mirror White

Classic Palette: Matte White 26 Matte Gray 27 Matte Black 28 Inspire Palette: Satin Bronze 12 Satin White 19

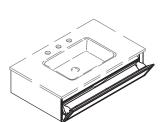
UPGRADE OPTIONS

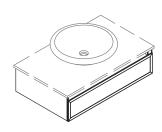
Night Light: Selectable Night Light (2700K/4000K) is preconfigured at 2700K and can be changed to 4000K at time of installation.



robern.com/profiles







MODEL	MODEL DESCRIPTION / UPGRADE OPTIONS		PRICE CAD
Matte Gold Frame	30"W×7-½"H×18"D (30-½"W×7-½"H×18-¾"D)		
VP30H1D18RN82	Essentials Palette, False Front	\$2,099	\$2,799
VP30H1D18TN82	Essentials Palette, Tip Out Drawer	\$2,629	\$3,499
VP30H1D18FN82	Essentials Palette, Full Drawer	\$2,629	\$3,499
VP30H1D18PN82	Essentials Palette, Plumbing Drawer	\$2,629	\$3,499
VP30H1D18RS82	Essentials Palette, False Front, Night Light	\$2,579	\$3,429
VP30H1D18TS82	Essentials Palette, Tip Out Drawer, Night Light	\$3,199	\$4,249
VP30H1D18FS82	Essentials Palette, Full Drawer, Night Light	\$3,199	\$4,249
VP30H1D18PS82	Essentials Palette, Plumbing Drawer, Night Light	\$3,199	\$4,249
VP30H1D18RN82	Classic Palette, False Front	\$2,529	\$3,349
VP30H1D18TN82	Classic Palette, Tip Out Drawer	\$3,329	\$4,429
VP30H1D18FN82	Classic Palette, Full Drawer	\$3,329	\$4,429
VP30H1D18PN82	Classic Palette, Plumbing Drawer	\$3,329	\$4,429
VP30H1D18RS82	Classic Palette, False Front, Night Light	\$3,029	\$4,029
VP30H1D18TS82	Classic Palette, Tip Out Drawer, Night Light	\$3,849	\$5,129
VP30H1D18FS82	Classic Palette, Full Drawer, Night Light	\$3,849	\$5,129
VP30H1D18PS82	Classic Palette, Plumbing Drawer, Night Light	\$3,849	\$5,129
VP30H1D18RN82	Inspire Palette, False Front	\$2,929	\$3,899
VP30H1D18TN82	Inspire Palette, Tip Out Drawer	\$3,899	\$5,179
VP30H1D18FN82	Inspire Palette, Full Drawer	\$3,899	\$5,179
VP30H1D18PN82	Inspire Palette, Plumbing Drawer	\$3,899	\$5,179
VP30H1D18RS82	Inspire Palette, False Front, Night Light	\$3,399	\$4,529
VP30H1D18TS82	Inspire Palette, Tip Out Drawer, Night Light	\$4,429	\$5,899
VP30H1D18FS82	Inspire Palette, Full Drawer, Night Light	\$4,429	\$5,899
VP30H1D18PS82	Inspire Palette, Plumbing Drawer, Night Light	\$4,429	\$5,899

COLOR OPTIONS

Select a glass color by inserting the color code into the model number (__):

Essentials Palette: Tinted Gray Mirror

11 White 21

Classic Palette: Matte White 26 Matte Gray 27 Matte Black 28 Inspire Palette: Satin Bronze 12 Satin White 19

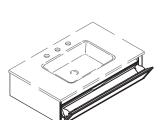
UPGRADE OPTIONS

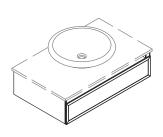
Night Light: Selectable Night Light (2700K/4000K) is preconfigured at 2700K and can be changed to 4000K at time of installation.



robern.com/profiles







MODEL	ODEL DESCRIPTION / UPGRADE OPTIONS		PRICE CAD
Matte Black Frame	30"W × 7-½"H × 18"D (30-½"W × 7-½"H × 18-¾"D)		
VP30H1D18RN83	Essentials Palette, False Front	\$2,099	\$2,799
VP30H1D18TN83	Essentials Palette, Tip Out Drawer	\$2,629	\$3,499
VP30H1D18FN83	Essentials Palette, Full Drawer	\$2,629	\$3,499
VP30H1D18PN83	Essentials Palette, Plumbing Drawer	\$2,629	\$3,499
VP30H1D18RS83	Essentials Palette, False Front, Night Light	\$2,579	\$3,429
VP30H1D18TS83	Essentials Palette, Tip Out Drawer, Night Light	\$3,199	\$4,249
VP30H1D18FS83	Essentials Palette, Full Drawer, Night Light	\$3,199	\$4,249
VP30H1D18PS83	Essentials Palette, Plumbing Drawer, Night Light	\$3,199	\$4,249
VP30H1D18RN83	Classic Palette, False Front	\$2,529	\$3,349
VP30H1D18TN83	Classic Palette, Tip Out Drawer	\$3,329	\$4,429
VP30H1D18FN83	Classic Palette, Full Drawer	\$3,329	\$4,429
VP30H1D18PN83	Classic Palette, Plumbing Drawer	\$3,329	\$4,429
VP30H1D18RS83	Classic Palette, False Front, Night Light	\$3,029	\$4,029
VP30H1D18TS83	Classic Palette, Tip Out Drawer, Night Light	\$3,849	\$5,129
VP30H1D18FS83	Classic Palette, Full Drawer, Night Light	\$3,849	\$5,129
VP30H1D18PS83	Classic Palette, Plumbing Drawer, Night Light	\$3,849	\$5,129
VP30H1D18RN83	Inspire Palette, False Front	\$2,929	\$3,899
VP30H1D18TN83	Inspire Palette, Tip Out Drawer	\$3,899	\$5,179
VP30H1D18FN83	Inspire Palette, Full Drawer	\$3,899	\$5,179
VP30H1D18PN83	Inspire Palette, Plumbing Drawer	\$3,899	\$5,179
VP30H1D18RS83	Inspire Palette, False Front, Night Light	\$3,399	\$4,529
VP30H1D18T\$83	Inspire Palette, Tip Out Drawer, Night Light	\$4,429	\$5,899
VP30H1D18FS83	Inspire Palette, Full Drawer, Night Light	\$4,429	\$5,899
VP30H1D18PS83	Inspire Palette, Plumbing Drawer, Night Light	\$4,429	\$5,899

COLOR OPTIONS

Select a glass color by inserting the color code into the model number (__):

11

21

Essentials Palette: Tinted Gray Mirror White

Classic Palette: Matte White 26 Matte Gray 27 Matte Black 28 Inspire Palette: Satin Bronze 12 Satin White 19

UPGRADE OPTIONS

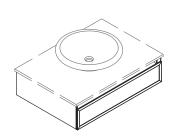
Night Light: Selectable Night Light (2700K/4000K) is preconfigured at 2700K and can be changed to 4000K at time of installation.



robern.com/profiles







ODEL DESCRIPTION / UPGRADE OPTIONS		PRICE USD	PRICE CAD
Chrome Frame	30"W × 7-½"H × 21"D (30-1/8"W × 7-1/2"H × 21-3/4"D)		
VP30H1D21RN76	Essentials Palette, False Front (shown)	\$1,949	\$2,599
VP30H1D21TN76	Essentials Palette, Tip Out Drawer	\$2,529	\$3,349
VP30H1D21FN76	Essentials Palette, Full Drawer	\$2,529	\$3,349
VP30H1D21PN76	Essentials Palette, Plumbing Drawer	\$2,529	\$3,349
VP30H1D21RS76	Essentials Palette, False Front, Night Light	\$2,449	\$3,249
VP30H1D21TS76	Essentials Palette, Tip Out Drawer, Night Light	\$3,099	\$4,129
VP30H1D21FS76	Essentials Palette, Full Drawer, Night Light	\$3,099	\$4,129
VP30H1D21PS76	Essentials Palette, Plumbing Drawer, Night Light	\$3,099	\$4,129
VP30H1D21RN76	Classic Palette, False Front	\$2,379	\$3,149
VP30H1D21TN76	Classic Palette, Tip Out Drawer (shown)	\$3,149	\$4,179
VP30H1D21FN76	Classic Palette, Full Drawer	\$3,149	\$4,179
VP30H1D21PN76	Classic Palette, Plumbing Drawer	\$3,149	\$4,179
VP30H1D21RS76	Classic Palette, False Front, Night Light	\$2,849	\$3,799
VP30H1D21TS76	Classic Palette, Tip Out Drawer, Night Light	\$3,679	\$4,899
VP30H1D21FS76	Classic Palette, Full Drawer, Night Light	\$3,679	\$4,899
VP30H1D21PS76	Classic Palette, Plumbing Drawer, Night Light	\$3,679	\$4,899
VP30H1D21RN76	Inspire Palette, False Front	\$2,799	\$3,729
VP30H1D21TN76	Inspire Palette, Tip Out Drawer	\$3,729	\$4,949
VP30H1D21FN76	Inspire Palette, Full Drawer	\$3,729	\$4,949
VP30H1D21PN76	Inspire Palette, Plumbing Drawer (shown)	\$3,729	\$4,949
VP30H1D21RS76	Inspire Palette, False Front, Night Light	\$3,249	\$4,329
VP30H1D21TS76	Inspire Palette, Tip Out Drawer, Night Light	\$4,299	\$5,729
VP30H1D21FS76	Inspire Palette, Full Drawer, Night Light	\$4,299	\$5,729
VP30H1D21PS76	Inspire Palette, Plumbing Drawer, Night Light	\$4,299	\$5,729

COLOR OPTIONS

Select a glass color by inserting the color code into the model number (__):

11

21

Essentials Palette: Tinted Gray Mirror White Classic Palette:
Matte White 26
Matte Gray 27
Matte Black 28
Inspire Palette:
Satin Bronze 12
Satin White 19

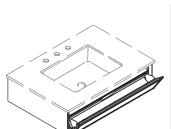
UPGRADE OPTIONS

Night Light: Selectable Night Light (2700K/4000K) is preconfigured at 2700K and can be changed to 4000K at time of installation.



robern.com/profiles







MODEL DESCRIPTION / UPGRADE OPTIONS		PRICE USD	PRICE CAD
Polished Nickel Frame	30″W × 7-½″H × 21″D (30-⅓″W × 7-½″H × 21-¾″D)		
VP30H1D21RN77	Essentials Palette, False Front (shown)	\$1,949	\$2,599
VP30H1D21TN77	Essentials Palette, Tip Out Drawer	\$2,529	\$3,349
VP30H1D21FN77	Essentials Palette, Full Drawer	\$2,529	\$3,349
VP30H1D21PN77	Essentials Palette, Plumbing Drawer	\$2,529	\$3,349
VP30H1D21RS77	Essentials Palette, False Front, Night Light	\$2,449	\$3,249
VP30H1D21TS77	Essentials Palette, Tip Out Drawer, Night Light	\$3,099	\$4,129
VP30H1D21FS77	Essentials Palette, Full Drawer, Night Light	\$3,099	\$4,129
VP30H1D21PS77	Essentials Palette, Plumbing Drawer, Night Light	\$3,099	\$4,129
VP30H1D21RN77	Classic Palette, False Front	\$2,379	\$3,149
VP30H1D21TN77	Classic Palette, Tip Out Drawer (shown)	\$3,149	\$4,179
VP30H1D21FN77	Classic Palette, Full Drawer	\$3,149	\$4,179
VP30H1D21PN77	Classic Palette, Plumbing Drawer	\$3,149	\$4,179
VP30H1D21RS77	Classic Palette, False Front, Night Light	\$2,849	\$3,799
VP30H1D21TS77	Classic Palette, Tip Out Drawer, Night Light	\$3,679	\$4,899
VP30H1D21FS77	Classic Palette, Full Drawer, Night Light	\$3,679	\$4,899
VP30H1D21PS77	Classic Palette, Plumbing Drawer, Night Light	\$3,679	\$4,899
VP30H1D21RN77	Inspire Palette, False Front	\$2,799	\$3,729
VP30H1D21TN77	Inspire Palette, Tip Out Drawer	\$3,729	\$4,949
VP30H1D21FN77	Inspire Palette, Full Drawer	\$3,729	\$4,949
VP30H1D21PN77	Inspire Palette, Plumbing Drawer (shown)	\$3,729	\$4,949
VP30H1D21RS77	Inspire Palette, False Front, Night Light	\$3,249	\$4,329
VP30H1D21TS77	Inspire Palette, Tip Out Drawer, Night Light	\$4,299	\$5,729
VP30H1D21FS77	Inspire Palette, Full Drawer, Night Light	\$4,299	\$5,729
VP30H1D21PS77	Inspire Palette, Plumbing Drawer, Night Light	\$4,299	\$5,729

COLOR OPTIONS

Select a glass color by inserting the color code into the model number (__):

11

21

Essentials Palette: Tinted Gray Mirror White

Classic Palette: Matte White 26 Matte Gray 27 Matte Black 28 Inspire Palette: Satin Bronze 12 Satin White 19

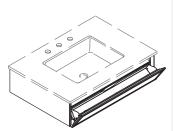
UPGRADE OPTIONS

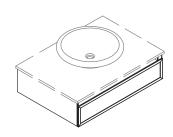
Night Light: Selectable Night Light (2700K/4000K) is preconfigured at 2700K and can be changed to 4000K at time of installation.



robern.com/profiles







MODEL DESCRIPTION / UPGRADE OPTIONS		PRICE USD	PRICE CAD
Matte Gold Frame	30″W×7-½″H×21″D (30-⅓″W×7-½″H×21-¾″D)		
VP30H1D21RN82	Essentials Palette, False Front (shown)	\$2,099	\$2,799
VP30H1D21TN82	Essentials Palette, Tip Out Drawer	\$2,629	\$3,499
VP30H1D21FN82	Essentials Palette, Full Drawer	\$2,629	\$3,499
VP30H1D21PN82	Essentials Palette, Plumbing Drawer	\$2,629	\$3,499
VP30H1D21RS82	Essentials Palette, False Front, Night Light	\$2,579	\$3,429
VP30H1D21TS82	Essentials Palette, Tip Out Drawer, Night Light	\$3,199	\$4,249
VP30H1D21FS82	Essentials Palette, Full Drawer, Night Light	\$3,199	\$4,249
VP30H1D21PS82	Essentials Palette, Plumbing Drawer, Night Light	\$3,199	\$4,249
VP30H1D21RN82	Classic Palette, False Front	\$2,529	\$3,349
VP30H1D21TN82	Classic Palette, Tip Out Drawer (shown)	\$3,329	\$4,429
VP30H1D21FN82	Classic Palette, Full Drawer	\$3,329	\$4,429
VP30H1D21PN82	Classic Palette, Plumbing Drawer	\$3,329	\$4,429
VP30H1D21RS82	Classic Palette, False Front, Night Light	\$3,029	\$4,029
VP30H1D21TS82	Classic Palette, Tip Out Drawer, Night Light	\$3,849	\$5,129
VP30H1D21FS82	Classic Palette, Full Drawer, Night Light	\$3,849	\$5,129
VP30H1D21PS82	Classic Palette, Plumbing Drawer, Night Light	\$3,849	\$5,129
VP30H1D21RN82	Inspire Palette, False Front	\$2,929	\$3,899
VP30H1D21TN82	Inspire Palette, Tip Out Drawer	\$3,899	\$5,179
VP30H1D21FN82	Inspire Palette, Full Drawer	\$3,899	\$5,179
VP30H1D21PN82	Inspire Palette, Plumbing Drawer (shown)	\$3,899	\$5,179
VP30H1D21RS82	Inspire Palette, False Front, Night Light	\$3,399	\$4,529
VP30H1D21TS82	Inspire Palette, Tip Out Drawer, Night Light	\$4,429	\$5,899
VP30H1D21FS82	Inspire Palette, Full Drawer, Night Light	\$4,429	\$5,899
VP30H1D21PS82	Inspire Palette, Plumbing Drawer, Night Light	\$4,429	\$5,899

COLOR OPTIONS

Select a glass color by inserting the color code into the model number (__):

11

21

Essentials Palette: Tinted Gray Mirror White Classic Palette:
Matte White 26
Matte Gray 27
Matte Black 28
Inspire Palette:
Satin Bronze 12
Satin White 19

UPGRADE OPTIONS

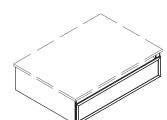
Night Light: Selectable Night Light (2700K/4000K) is preconfigured at 2700K and can be changed to 4000K at time of installation.

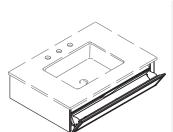


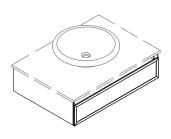
CRAFT SERIES

PROFILES® VANITIES

robern.com/profiles







MODEL DESCRIPTION / UPGRADE OPTIONS		PRICE USD	PRICE CAD
Matte Black Frame	30″W × 7-½″H × 21″D (30-½″W × 7-½″H × 21-¾″D)		
VP30H1D21RN83	Essentials Palette, False Front (shown)	\$2,099	\$2,799
VP30H1D21TN83	Essentials Palette, Tip Out Drawer	\$2,629	\$3,499
VP30H1D21FN83	Essentials Palette, Full Drawer	\$2,629	\$3,499
VP30H1D21PN83	Essentials Palette, Plumbing Drawer	\$2,629	\$3,499
VP30H1D21RS83	Essentials Palette, False Front, Night Light	\$2,579	\$3,429
VP30H1D21TS83	Essentials Palette, Tip Out Drawer, Night Light	\$3,199	\$4,249
VP30H1D21FS83	Essentials Palette, Full Drawer, Night Light	\$3,199	\$4,249
VP30H1D21PS83	Essentials Palette, Plumbing Drawer, Night Light	\$3,199	\$4,249
VP30H1D21RN83	Classic Palette, False Front	\$2,529	\$3,349
VP30H1D21TN83	Classic Palette, Tip Out Drawer (shown)	\$3,329	\$4,429
VP30H1D21FN83	Classic Palette, Full Drawer	\$3,329	\$4,429
VP30H1D21PN83	Classic Palette, Plumbing Drawer	\$3,329	\$4,429
VP30H1D21RS83	Classic Palette, False Front, Night Light	\$3,029	\$4,029
VP30H1D21TS83	Classic Palette, Tip Out Drawer, Night Light	\$3,849	\$5,129
VP30H1D21FS83	Classic Palette, Full Drawer, Night Light	\$3,849	\$5,129
VP30H1D21PS83	Classic Palette, Plumbing Drawer, Night Light	\$3,849	\$5,129
VP30H1D21RN83	Inspire Palette, False Front	\$2,929	\$3,899
VP30H1D21TN83	Inspire Palette, Tip Out Drawer	\$3,899	\$5,179
VP30H1D21FN83	Inspire Palette, Full Drawer	\$3,899	\$5,179
VP30H1D21PN83	Inspire Palette, Plumbing Drawer (shown)	\$3,899	\$5,179
VP30H1D21RS83	Inspire Palette, False Front, Night Light	\$3,399	\$4,529
VP30H1D21TS83	Inspire Palette, Tip Out Drawer, Night Light	\$4,429	\$5,899
VP30H1D21FS83	Inspire Palette, Full Drawer, Night Light	\$4,429	\$5,899
VP30H1D21PS83	Inspire Palette, Plumbing Drawer, Night Light	\$4,429	\$5,899

COLOR OPTIONS

Select a glass color by inserting the color code into the model number (__):

Essentials Palette: Tinted Gray Mirror

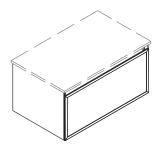
11 White 21 Classic Palette: Matte White 26 Matte Gray 27 Matte Black 28 Inspire Palette: Satin Bronze 12 Satin White 19

UPGRADE OPTIONS

Night Light: Selectable Night Light (2700K/4000K) is preconfigured at 2700K and can be changed to 4000K at time of installation.

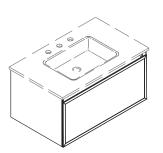


robern.com/profiles



MODEL DESCRIPTION / UPGRADE OPTIONS		PRICE USD	PRICE CAD
Chrome Frame	30"W × 15"H × 18"D (30-1/8"W × 15"H × 18-3/4"D)		
VP30H2D18FN76	Essentials Palette, Full Drawer (shown)	\$2,849	\$3,799
VP30H2D18PN76	Essentials Palette, Plumbing Drawer	\$2,849	\$3,799
VP30H2D18FS76	Essentials Palette, Full Drawer, Night Light	\$3,399	\$4,529
VP30H2D18PS76	Essentials Palette, Plumbing Drawer, Night Light	\$3,399	\$4,529
VP30H2D18FN76	Classic Palette, Full Drawer	\$3,449	\$4,579
VP30H2D18PN76	Classic Palette, Plumbing Drawer	\$3,449	\$4,579
VP30H2D18FS76	Classic Palette, Full Drawer, Night Light	\$3,949	\$5,249
VP30H2D18PS76	Classic Palette, Plumbing Drawer, Night Light	\$3,949	\$5,249
VP30H2D18FN76	Inspire Palette, Full Drawer	\$4,099	\$5,449
VP30H2D18PN76	Inspire Palette, Plumbing Drawer	\$4,099	\$5,449
VP30H2D18FS76	Inspire Palette, Full Drawer, Night Light	\$4,549	\$6,049
VP30H2D18PS76	Inspire Palette, Plumbing Drawer, Night Light	\$4,549	\$6,049
Polished Nickel Frame	30"W × 15"H × 18"D (30-1/8"W × 15"H × 18-3/4"D)		
VP30H2D18FN77	Essentials Palette, Full Drawer	\$2,849	\$3,799
VP30H2D18PN77	Essentials Palette, Plumbing Drawer (shown)	\$2,849	\$3,799
VP30H2D18FS77	Essentials Palette, Full Drawer, Night Light	\$3,399	\$4,529
VP30H2D18PS77	Essentials Palette, Plumbing Drawer, Night Light	\$3,399	\$4,529
VP30H2D18FN77	Classic Palette, Full Drawer	\$3,449	\$4,579
VP30H2D18PN77	Classic Palette, Plumbing Drawer	\$3,449	\$4,579
VP30H2D18FS77	Classic Palette, Full Drawer, Night Light	\$3,949	\$5,249
VP30H2D18PS77	Classic Palette, Plumbing Drawer, Night Light	\$3,949	\$5,249
VP30H2D18FN77	Inspire Palette, Full Drawer	\$4,099	\$5,449
VP30H2D18PN77	Inspire Palette, Plumbing Drawer	\$4,099	\$5,449
VP30H2D18FS77	Inspire Palette, Full Drawer, Night Light	\$4,549	\$6,049

Inspire Palette, Plumbing Drawer, Night Light



C	:0	LO	R	o	P	TI	О	N	l

Select a glass color by inserting the color code into the model number (__):

VP30H2D18P__S77

Essentials Palette: Tinted Gray Mirror

11 White 21 Classic Palette: Matte White 26 Matte Gray 27 Matte Black 28 Inspire Palette: Satin Bronze 12 Satin White 19

UPGRADE OPTIONS

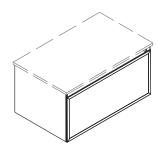
Night Light: Selectable Night Light (2700K/4000K) is preconfigured at 2700K and can be changed to 4000K at time of installation.

\$4,549

\$6,049

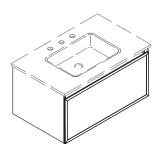


robern.com/profiles



MODEL	DESCRIPTION / UPGRADE OPTIONS	PRICE USD	PRICE CAD
Matte Gold Frame	30"W × 15"H × 18"D (30-1/8"W × 15"H × 18-3/4"D)		
VP30H2D18FN82	Essentials Palette, Full Drawer (shown)	\$3,029	\$4,029
VP30H2D18PN82	Essentials Palette, Plumbing Drawer	\$3,029	\$4,029
VP30H2D18FS82	Essentials Palette, Full Drawer, Night Light	\$3,529	\$4,699
VP30H2D18PS82	Essentials Palette, Plumbing Drawer, Night Light	\$3,529	\$4,699
VP30H2D18FN82	Classic Palette, Full Drawer	\$3,579	\$4,749
VP30H2D18PN82	Classic Palette, Plumbing Drawer	\$3,579	\$4,749
VP30H2D18FS82	Classic Palette, Full Drawer, Night Light	\$4,149	\$5,529
VP30H2D18PS82	Classic Palette, Plumbing Drawer, Night Light	\$4,149	\$5,529
VP30H2D18FN82	Inspire Palette, Full Drawer	\$4,229	\$5,629
VP30H2D18PN82	Inspire Palette, Plumbing Drawer	\$4,229	\$5,629
VP30H2D18FS82	Inspire Palette, Full Drawer, Night Light	\$4,729	\$6,299
VP30H2D18PS82	Inspire Palette, Plumbing Drawer, Night Light	\$4,729	\$6,299
Matte Black Frame	30"W × 15"H × 18"D (30-1/8"W × 15"H × 18-3/4"D)		
VP30H2D18FN83	Essentials Palette, Full Drawer	\$3,029	\$4,029
VP30H2D18PN83	Essentials Palette, Plumbing Drawer (shown)	\$3,029	\$4,029
VP30H2D18FS83	Essentials Palette, Full Drawer, Night Light	\$3,529	\$4,699
VP30H2D18PS83	Essentials Palette, Plumbing Drawer, Night Light	\$3,529	\$4,699
VP30H2D18FN83	Classic Palette, Full Drawer	\$3,579	\$4,749
VP30H2D18PN83	Classic Palette, Plumbing Drawer	\$3,579	\$4,749
VP30H2D18FS83	Classic Palette, Full Drawer, Night Light	\$4,149	\$5,529
VP30H2D18PS83	Classic Palette, Plumbing Drawer, Night Light	\$4,149	\$5,529
VP30H2D18FN83	Inspire Palette, Full Drawer	\$4,229	\$5,629
VP30H2D18PN83	Inspire Palette, Plumbing Drawer	\$4,229	\$5,629
VP30H2D18FS83	Inspire Palette, Full Drawer, Night Light	\$4,729	\$6,299

Inspire Palette, Plumbing Drawer, Night Light



COLOR OPTIONS

Select a glass color by inserting the color code into the model number (__):

11

21

Essentials Palette: Tinted Gray Mirror White

VP30H2D18P__S83

Classic Palette: Matte White 26 Matte Gray 27 Matte Black 28 Inspire Palette: Satin Bronze 12 Satin White 19

UPGRADE OPTIONS

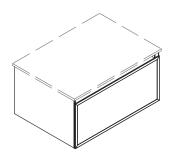
Night Light: Selectable Night Light (2700K/4000K) is preconfigured at 2700K and can be changed to 4000K at time of installation.

\$4,729

\$6,299

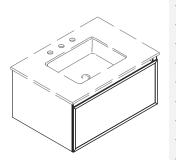


robern.com/profiles



MODEL	DESCRIPTION / UPGRADE OPTIONS	PRICE USD	PRICE CAD
Chrome Frame	30"W × 15"H × 21"D (30-1/8"W × 15"H × 21-3/4"D)		
VP30H2D21FN76	Essentials Palette, Full Drawer (shown)	\$2,849	\$3,799
VP30H2D21PN76	Essentials Palette, Plumbing Drawer	\$2,849	\$3,799
VP30H2D21FS76	Essentials Palette, Full Drawer, Night Light	\$3,399	\$4,529
VP30H2D21PS76	Essentials Palette, Plumbing Drawer, Night Light	\$3,399	\$4,529
VP30H2D21FN76	Classic Palette, Full Drawer	\$3,449	\$4,579
VP30H2D21PN76	Classic Palette, Plumbing Drawer	\$3,449	\$4,579
VP30H2D21FS76	Classic Palette, Full Drawer, Night Light	\$3,949	\$5,249
VP30H2D21PS76	Classic Palette, Plumbing Drawer, Night Light	\$3,949	\$5,249
VP30H2D21FN76	Inspire Palette, Full Drawer	\$4,099	\$5,449
VP30H2D21PN76	Inspire Palette, Plumbing Drawer	\$4,099	\$5,449
VP30H2D21FS76	Inspire Palette, Full Drawer, Night Light	\$4,549	\$6,049
VP30H2D21PS76	Inspire Palette, Plumbing Drawer, Night Light	\$4,549	\$6,049
Polished Nickel Frame	30"W × 15"H × 21"D (30-1/8"W × 15"H × 21-3/4"D)		
VP30H2D21FN77	Essentials Palette, Full Drawer	\$2,849	\$3,799
VP30H2D21PN77	Essentials Palette, Plumbing Drawer (shown)	\$2,849	\$3,799
VP30H2D21FS77	Essentials Palette, Full Drawer, Night Light	\$3,399	\$4,529
VP30H2D21PS77	Essentials Palette, Plumbing Drawer, Night Light	\$3,399	\$4,529
VP30H2D21FN77	Classic Palette, Full Drawer	\$3,449	\$4,579
VP30H2D21PN77	Classic Palette, Plumbing Drawer	\$3,449	\$4,579
VP30H2D21FS77	Classic Palette, Full Drawer, Night Light	\$3,949	\$5,249
VP30H2D21PS77	Classic Palette, Plumbing Drawer, Night Light	\$3,949	\$5,249
VP30H2D21FN77	Inspire Palette, Full Drawer	\$4,099	\$5,449
VP30H2D21PN77	Inspire Palette, Plumbing Drawer	\$4,099	\$5,449
VP30H2D21FS77	Inspire Palette, Full Drawer, Night Light	\$4,549	\$6,049

Inspire Palette, Plumbing Drawer, Night Light



COLOR OPTIONS

Select a glass color by inserting the color code into the model number (__):

VP30H2D21P__S77

Essentials Palette: Tinted Gray Mirror White

Matte Black Inspire Palette:

11

21

Classic Palette: Matte White 26 Matte Gray 27 28

12

19

Satin Bronze Satin White

UPGRADE OPTIONS

Night Light: Selectable Night Light (2700K/4000K) is preconfigured at 2700K and can be changed to 4000K at time of installation.

\$4,549

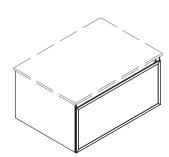
\$6,049



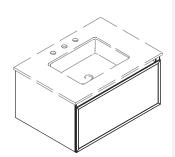
MIRRORS

PROFILES® VANITIES

robern.com/profiles



MODEL	DESCRIPTION / UPGRADE OPTIONS	PRICE USD	PRICE CAD
Matte Gold Frame	30"W × 15"H × 21"D (30-%"W × 15"H × 21-3/4"D)		
VP30H2D21FN82	Essentials Palette, Full Drawer (shown)	\$3,029	\$4,029
VP30H2D21PN82	Essentials Palette, Plumbing Drawer	\$3,029	\$4,029
VP30H2D21FS82	Essentials Palette, Full Drawer, Night Light	\$3,529	\$4,699
VP30H2D21PS82	Essentials Palette, Plumbing Drawer, Night Light	\$3,529	\$4,699
VP30H2D21FN82	Classic Palette, Full Drawer	\$3,579	\$4,749
VP30H2D21PN82	Classic Palette, Plumbing Drawer	\$3,579	\$4,749
VP30H2D21FS82	Classic Palette, Full Drawer, Night Light	\$4,149	\$5,529
VP30H2D21P\$82	Classic Palette, Plumbing Drawer, Night Light	\$4,149	\$5,529
VP30H2D21FN82	Inspire Palette, Full Drawer	\$4,229	\$5,629
VP30H2D21PN82	Inspire Palette, Plumbing Drawer	\$4,229	\$5,629
VP30H2D21FS82	Inspire Palette, Full Drawer, Night Light	\$4,729	\$6,299
VP30H2D21PS82	Inspire Palette, Plumbing Drawer, Night Light	\$4,729	\$6,299
Matte Black Frame	30"W × 15"H × 21"D (30-%"W × 15"H × 21-3/4"D)		
VP30H2D21FN83	Essentials Palette, Full Drawer	\$3,029	\$4,029
VP30H2D21PN83	Essentials Palette, Plumbing Drawer (shown)	\$3,029	\$4,029
VP30H2D21FS83	Essentials Palette, Full Drawer, Night Light	\$3,529	\$4,699
VP30H2D21PS83	Essentials Palette, Plumbing Drawer, Night Light	\$3,529	\$4,699
VP30H2D21FN83	Classic Palette, Full Drawer	\$3,579	\$4,749
VP30H2D21PN83	Classic Palette, Plumbing Drawer	\$3,579	\$4,749
VP30H2D21FS83	Classic Palette, Full Drawer, Night Light	\$4,149	\$5,529
VP30H2D21PS83	Classic Palette, Plumbing Drawer, Night Light	\$4,149	\$5,529
VP30H2D21FN83	Inspire Palette, Full Drawer	\$4,229	\$5,629
VP30H2D21PN83	Inspire Palette, Plumbing Drawer	\$4,229	\$5,629



CO	LOR	OPT	ONS
		• • • •	

Select a glass color by inserting the color code into the model number (__):

11

Essentials Palette: Tinted Gray Mirror White 21

VP30H2D21F__S83

VP30H2D21P__S83

Classic Palette:			
Matte White	26		
Matte Gray	27		
Matte Black	28		
Inspire Palette:			
Satin Bronze	12		
Satin White	19		

Inspire Palette, Full Drawer, Night Light

Inspire Palette, Plumbing Drawer, Night Light

UPGRADE OPTIONS

Night Light: Selectable Night Light (2700K/4000K) is preconfigured at 2700K and can be changed to 4000K at time of installation.

\$4,729

\$4,729

\$6,299


\$6,299



robern.com/profiles


PRICE USD PRICE CAD





MODEL

Chrome Frame





DESCRIPTION / UPGRADE OPTIONS

PRICE USD	PRICE CAD
\$2,629	\$3,499
\$3,329	\$4,429
\$3,329	\$4,429
\$3,329	\$4,429
\$3,199	\$4,249
\$3,899	\$5,179
\$3,899	\$5,179
\$3,899	\$5,179
\$3,099	\$4,129
\$3,899	\$5,179
\$3,899	\$5,179
\$3,899	\$5,179
\$3,599	\$4,779
\$4,499	\$5,979
\$4,499	\$5,979
\$4,499	\$5,979
\$3,449	\$4,579
\$4,499	\$5,979
\$4,499	\$5,979
\$4,499	\$5,979
\$4,049	\$5,379
\$5,099	\$6,779
	\$2,629 \$3,329 \$3,329 \$3,329 \$3,199 \$3,899 \$3,899 \$3,899 \$3,899 \$3,899 \$3,899 \$4,499 \$4,499 \$4,499 \$4,499 \$4,499 \$4,499 \$4,499 \$4,499 \$4,499 \$4,499 \$4,499 \$4,499 \$4,499 \$4,499 \$4,499



COLOR OPTIONS

Select a glass color by inserting the color code into the model number (__):

11

21

Essentials Palette: Tinted Gray Mirror White

Classic Palette: Matte White 26 Matte Gray 27 Matte Black 28 **Inspire Palette:** Satin Bronze 12 Satin White 19

Inspire Palette, Full Drawer, Night Light

Inspire Palette, Plumbing Drawer, Night Light

UPGRADE OPTIONS

Night Light: Selectable Night Light (2700K/4000K) is preconfigured at 2700K and can be changed to 4000K at time of installation.

\$5,099

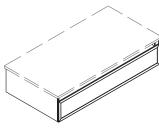
\$5,099

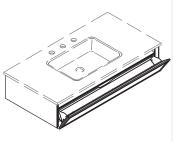
\$6,779 \$6,779

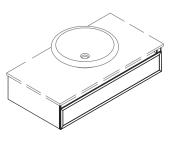


robern.com/profiles









MODEL	DESCRIPTION / UPGRADE OPTIONS	PRICE USD	PRICE CAD
Polished Nickel Frame	36"W × 7-½"H × 18"D (36-1/8"W × 7-1/2"H × 18-3/4"D)		
VP36H1D18RN77	Essentials Palette, False Front (shown)	\$2,629	\$3,499
VP36H1D18TN77	Essentials Palette, Tip Out Drawer	\$3,329	\$4,429
VP36H1D18FN77	Essentials Palette, Full Drawer	\$3,329	\$4,429
VP36H1D18PN77	Essentials Palette, Plumbing Drawer	\$3,329	\$4,429
VP36H1D18RS77	Essentials Palette, False Front, Night Light	\$3,199	\$4,249
VP36H1D18TS77	Essentials Palette, Tip Out Drawer, Night Light	\$3,899	\$5,179
VP36H1D18FS77	Essentials Palette, Full Drawer, Night Light	\$3,899	\$5,179
VP36H1D18PS77	Essentials Palette, Plumbing Drawer, Night Light	\$3,899	\$5,179
VP36H1D18RN77	Classic Palette, False Front	\$3,099	\$4,129
VP36H1D18TN77	Classic Palette, Tip Out Drawer (shown)	\$3,899	\$5,179
VP36H1D18FN77	Classic Palette, Full Drawer	\$3,899	\$5,179
VP36H1D18PN77	Classic Palette, Plumbing Drawer	\$3,899	\$5,179
VP36H1D18RS77	Classic Palette, False Front, Night Light	\$3,599	\$4,779
VP36H1D18TS77	Classic Palette, Tip Out Drawer, Night Light	\$4,499	\$5,979
VP36H1D18FS77	Classic Palette, Full Drawer, Night Light	\$4,499	\$5,979
VP36H1D18PS77	Classic Palette, Plumbing Drawer, Night Light	\$4,499	\$5,979
VP36H1D18RN77	Inspire Palette, False Front	\$3,449	\$4,579
VP36H1D18TN77	Inspire Palette, Tip Out Drawer	\$4,499	\$5,979
VP36H1D18FN77	Inspire Palette, Full Drawer	\$4,499	\$5,979
VP36H1D18PN77	Inspire Palette, Plumbing Drawer (shown)	\$4,499	\$5,979
VP36H1D18RS77	Inspire Palette, False Front, Night Light	\$4,049	\$5,379
VP36H1D18TS77	Inspire Palette, Tip Out Drawer, Night Light	\$5,099	\$6,779
VP36H1D18FS77	Inspire Palette, Full Drawer, Night Light	\$5,099	\$6,779
VP36H1D18PS77	Inspire Palette, Plumbing Drawer, Night Light	\$5,099	\$6,779

COLOR OPTIONS

Select a glass color by inserting the color code into the model number (__):

11

21

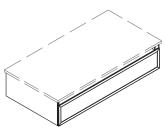
Essentials Palette: Tinted Gray Mirror White


Classic Palette:				
Matte White	26			
Matte Gray	27			
Matte Black	28			
Inspire Palette:				
Satin Bronze	12			
Satin White	19			

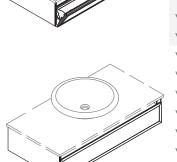
UPGRADE OPTIONS

Night Light: Selectable Night Light (2700K/4000K) is preconfigured at 2700K and can be changed to 4000K at time of installation.









MODEL	DESCRIPTION / UPGRADE OPTIONS	PRICE USD	PRICE CAD
Matte Gold Frame	36"W×7-½"H×18"D (36-½"W×7-½"H×18-¾"D)		
VP36H1D18RN82	Essentials Palette, False Front	\$2,799	\$3,729
VP36H1D18TN82	Essentials Palette, Tip Out Drawer	\$3,449	\$4,579
VP36H1D18FN82	Essentials Palette, Full Drawer (shown)	\$3,449	\$4,579
VP36H1D18PN82	Essentials Palette, Plumbing Drawer	\$3,449	\$4,579
VP36H1D18RS82	Essentials Palette, False Front, Night Light	\$3,329	\$4,429
VP36H1D18TS82	Essentials Palette, Tip Out Drawer, Night Light	\$4,099	\$5,449
VP36H1D18FS82	Essentials Palette, Full Drawer, Night Light	\$4,099	\$5,449
VP36H1D18PS82	Essentials Palette, Plumbing Drawer, Night Light	\$4,099	\$5,449
VP36H1D18RN82	Classic Palette, False Front	\$3,199	\$4,249
VP36H1D18TN82	Classic Palette, Tip Out Drawer (shown)	\$4,099	\$5,449
VP36H1D18FN82	Classic Palette, Full Drawer	\$4,099	\$5,449
VP36H1D18PN82	Classic Palette, Plumbing Drawer	\$4,099	\$5,449
VP36H1D18RS82	Classic Palette, False Front, Night Light	\$3,729	\$4,949
VP36H1D18TS82	Classic Palette, Tip Out Drawer, Night Light	\$4,679	\$6,229
VP36H1D18FS82	Classic Palette, Full Drawer, Night Light	\$4,679	\$6,229
VP36H1D18PS82	Classic Palette, Plumbing Drawer, Night Light	\$4,679	\$6,229
VP36H1D18RN82	Inspire Palette, False Front	\$3,599	\$4,779
VP36H1D18TN82	Inspire Palette, Tip Out Drawer	\$4,679	\$6,229
VP36H1D18FN82	Inspire Palette, Full Drawer	\$4,679	\$6,229
VP36H1D18PN82	Inspire Palette, Plumbing Drawer (shown)	\$4,679	\$6,229
VP36H1D18RS82	Inspire Palette, False Front, Night Light	\$4,179	\$5,549
VP36H1D18TS82	Inspire Palette, Tip Out Drawer, Night Light	\$5,279	\$7,029
VP36H1D18FS82	Inspire Palette, Full Drawer, Night Light	\$5,279	\$7,029
VP36H1D18PS82	Inspire Palette, Plumbing Drawer, Night Light	\$5,279	\$7,029

COLOR OPTIONS

Select a glass color by inserting the color code into the model number (__):

11

21

Essentials Palette: Tinted Gray Mirror White Classic Palette:
Matte White 26
Matte Gray 27
Matte Black 28
Inspire Palette:
Satin Bronze 12
Satin White 19

UPGRADE OPTIONS

Night Light: Selectable Night Light (2700K/4000K) is preconfigured at 2700K and can be changed to 4000K at time of installation.

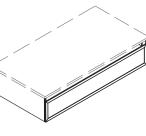


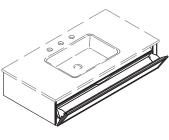
MIRRORS

PROFILES® VANITIES

robern.com/profiles









DESCRIPTION / UPGRADE OPTIONS	PRICE USD	PRICE CAD
36"W × 7-½"H × 18"D (36-1/8"W × 7-1/2"H × 18-3/4"D)		
Essentials Palette, False Front	\$2,799	\$3,729
Essentials Palette, Tip Out Drawer	\$3,449	\$4,579
Essentials Palette, Full Drawer (shown)	\$3,449	\$4,579
Essentials Palette, Plumbing Drawer	\$3,449	\$4,579
Essentials Palette, False Front, Night Light	\$3,329	\$4,429
Essentials Palette, Tip Out Drawer, Night Light	\$4,099	\$5,449
Essentials Palette, Full Drawer, Night Light	\$4,099	\$5,449
Essentials Palette, Plumbing Drawer, Night Light	\$4,099	\$5,449
Classic Palette, False Front	\$3,199	\$4,249
Classic Palette, Tip Out Drawer (shown)	\$4,099	\$5,449
Classic Palette, Full Drawer	\$4,099	\$5,449
Classic Palette, Plumbing Drawer	\$4,099	\$5,449
Classic Palette, False Front, Night Light	\$3,729	\$4,949
Classic Palette, Tip Out Drawer, Night Light	\$4,679	\$6,229
Classic Palette, Full Drawer, Night Light	\$4,679	\$6,229
Classic Palette, Plumbing Drawer, Night Light	\$4,679	\$6,229
Inspire Palette, False Front	\$3,599	\$4,779
Inspire Palette, Tip Out Drawer	\$4,679	\$6,229
Inspire Palette, Full Drawer	\$4,679	\$6,229
Inspire Palette, Plumbing Drawer (shown)	\$4,679	\$6,229
Inspire Palette, False Front, Night Light	\$4,179	\$5,549
Inspire Palette, Tip Out Drawer, Night Light	\$5,279	\$7,029
Inspire Palette, Full Drawer, Night Light	\$5,279	\$7,029
Inspire Palette, Plumbing Drawer, Night Light	\$5,279	\$7,029
	36"W × 7-½"H × 18"D (36-½"W × 7-½"H × 18-¾"D) Essentials Palette, False Front Essentials Palette, Tip Out Drawer Essentials Palette, Full Drawer (shown) Essentials Palette, Plumbing Drawer Essentials Palette, False Front, Night Light Essentials Palette, Tip Out Drawer, Night Light Essentials Palette, Full Drawer, Night Light Essentials Palette, Full Drawer, Night Light Classic Palette, False Front Classic Palette, Tip Out Drawer (shown) Classic Palette, Full Drawer Classic Palette, False Front, Night Light Classic Palette, Tip Out Drawer, Night Light Classic Palette, Tip Out Drawer, Night Light Classic Palette, Full Drawer, Night Light Classic Palette, False Front Inspire Palette, False Front Inspire Palette, Tip Out Drawer Inspire Palette, Full Drawer Inspire Palette, Full Drawer Inspire Palette, Full Drawer Inspire Palette, False Front, Night Light Inspire Palette, Tip Out Drawer, Night Light Inspire Palette, Tip Out Drawer, Night Light Inspire Palette, Tip Out Drawer, Night Light Inspire Palette, Full Drawer, Night Light Inspire Palette, Full Drawer, Night Light	36"W × 7-½"H × 18"D (36-½"W × 7-½"H × 18-¾"D) Essentials Palette, False Front \$2,799 Essentials Palette, Tip Out Drawer \$3,449 Essentials Palette, Full Drawer (shown) \$3,449 Essentials Palette, Full brawer (shown) \$3,449 Essentials Palette, False Front, Night Light \$3,329 Essentials Palette, Tip Out Drawer, Night Light \$4,099 Essentials Palette, Full Drawer, Night Light \$4,099 Essentials Palette, Full Drawer, Night Light \$4,099 Classic Palette, False Front \$3,199 Classic Palette, Tip Out Drawer (shown) \$4,099 Classic Palette, Full Drawer (shown) \$4,099 Classic Palette, Full Drawer \$4,099 Classic Palette, False Front, Night Light \$3,729 Classic Palette, False Front, Night Light \$4,679 Classic Palette, Full Drawer, Night Light \$4,679 Classic Palette, Full Drawer, Night Light \$4,679 Inspire Palette, False Front \$3,599 Inspire Palette, Full Drawer \$4,679 Inspire Palette, Full Drawer (shown) \$4,679 Inspire Palette, Full Drawer (shown) \$4,679 Inspire Palette, False Front, Night Light \$4,679 Inspire Palette, Full Drawer (shown) \$4,679 Inspire Palette, False Front, Night Light \$4,179 Inspire Palette, False Front, Night Light \$4,179 Inspire Palette, False Front, Night Light \$5,279 Inspire Palette, Full Drawer, Night Light \$5,279

COLC	DR O	DTI	ONS

Select a glass color by inserting the color code into the model number (__):

11

21

Essentials Palette: Tinted Gray Mirror White

Classic Palette: Matte White 26 Matte Gray 27 Matte Black 28 Inspire Palette: 12 Satin Bronze Satin White 19

UPGRADE OPTIONS


Night Light: Selectable Night Light (2700K/4000K) is preconfigured at 2700K and can be changed to 4000K at time of installation.



MAGNIFICATION MIRRORS

robern.com/profiles





VP36H1D21P__N76

VP36H1D21R__S76

VP36H1D21T__S76

VP36H1D21F__S76

VP36H1D21P__S76

MODEL

Chrome Frame

VP36H1D21R N76





COLOR OPTIONS

Select a glass color by inserting the color code into the model number (__):

11

21

Essentials Palette: Tinted Gray Mirror White Classic Palette:
Matte White 26
Matte Gray 27
Matte Black 28
Inspire Palette:
Satin Bronze 12
Satin White 19

UPGRADE OPTIONS

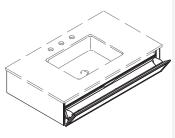
Night Light: Selectable Night Light (2700K/4000K) is preconfigured at 2700K and can be changed to 4000K at time of installation.



robern.com/profiles









MODEL	DESCRIPTION / UPGRADE OPTIONS	PRICE USD	PRICE CAD
Polished Nickel Frame	36"W×7-½"H×21"D (36-1/8"W×7-1/2"H×21-3/4"D)		
VP36H1D21RN77	Essentials Palette, False Front	\$2,629	\$3,499
VP36H1D21TN77	Essentials Palette, Tip Out Drawer	\$3,329	\$4,429
VP36H1D21FN77	Essentials Palette, Full Drawer (shown)	\$3,329	\$4,429
VP36H1D21PN77	Essentials Palette, Plumbing Drawer	\$3,329	\$4,429
VP36H1D21RS77	Essentials Palette, False Front, Night Light	\$3,199	\$4,249
VP36H1D21TS77	Essentials Palette, Tip Out Drawer, Night Light	\$3,899	\$5,179
VP36H1D21FS77	Essentials Palette, Full Drawer, Night Light	\$3,899	\$5,179
VP36H1D21PS77	Essentials Palette, Plumbing Drawer, Night Light	\$3,899	\$5,179
VP36H1D21RN77	Classic Palette, False Front	\$3,099	\$4,129
VP36H1D21TN77	Classic Palette, Tip Out Drawer (shown)	\$3,899	\$5,179
VP36H1D21FN77	Classic Palette, Full Drawer	\$3,899	\$5,179
VP36H1D21PN77	Classic Palette, Plumbing Drawer	\$3,899	\$5,179
VP36H1D21RS77	Classic Palette, False Front, Night Light	\$3,599	\$4,779
VP36H1D21TS77	Classic Palette, Tip Out Drawer, Night Light	\$4,499	\$5,979
VP36H1D21FS77	Classic Palette, Full Drawer, Night Light	\$4,499	\$5,979
VP36H1D21PS77	Classic Palette, Plumbing Drawer, Night Light	\$4,499	\$5,979
VP36H1D21RN77	Inspire Palette, False Front	\$3,449	\$4,579
VP36H1D21TN77	Inspire Palette, Tip Out Drawer	\$4,499	\$5,979
VP36H1D21FN77	Inspire Palette, Full Drawer	\$4,499	\$5,979
VP36H1D21PN77	Inspire Palette, Plumbing Drawer (shown)	\$4,499	\$5,979
VP36H1D21RS77	Inspire Palette, False Front, Night Light	\$4,049	\$5,379
VP36H1D21TS77	Inspire Palette, Tip Out Drawer, Night Light	\$5,099	\$6,779
VP36H1D21FS77	Inspire Palette, Full Drawer, Night Light	\$5,099	\$6,779
VP36H1D21PS77	Inspire Palette, Plumbing Drawer, Night Light	\$5,099	\$6,779

COLOR OPTIONS

Select a glass color by inserting the color code into the model number $(__)$:

11

21

Essentials Palette: Tinted Gray Mirror White

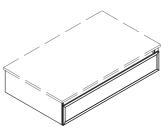
Classic Palette:	
Matte White	26
Matte Gray	27
Matte Black	
Inspire Palette:	
Satin Bronze	12
Satin White	19

UPGRADE OPTIONS

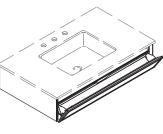
Night Light: Selectable Night Light (2700K/4000K) is preconfigured at 2700K and can be changed to 4000K at time of installation.



robern.com/profiles









MODEL	DESCRIPTION / UPGRADE OPTIONS	PRICE USD	PRICE CAD
Matte Gold Frame	36"W×7-½"H×21"D (36-1/8"W×7-1/2"H×21-3/4"D)		
VP36H1D21RN82	Essentials Palette, False Front	\$2,799	\$3,729
VP36H1D21TN82	Essentials Palette, Tip Out Drawer	\$3,449	\$4,579
VP36H1D21FN82	Essentials Palette, Full Drawer (shown)	\$3,449	\$4,579
VP36H1D21PN82	Essentials Palette, Plumbing Drawer	\$3,449	\$4,579
VP36H1D21RS82	Essentials Palette, False Front, Night Light	\$3,329	\$4,429
VP36H1D21TS82	Essentials Palette, Tip Out Drawer, Night Light	\$4,099	\$5,449
VP36H1D21FS82	Essentials Palette, Full Drawer, Night Light	\$4,099	\$5,449
VP36H1D21PS82	Essentials Palette, Plumbing Drawer, Night Light	\$4,099	\$5,449
VP36H1D21RN82	Classic Palette, False Front	\$3,199	\$4,249
VP36H1D21TN82	Classic Palette, Tip Out Drawer (shown)	\$4,099	\$5,449
VP36H1D21FN82	Classic Palette, Full Drawer	\$4,099	\$5,449
VP36H1D21PN82	Classic Palette, Plumbing Drawer	\$4,099	\$5,449
VP36H1D21RS82	Classic Palette, False Front, Night Light	\$3,729	\$4,949
VP36H1D21TS82	Classic Palette, Tip Out Drawer, Night Light	\$4,679	\$6,229
VP36H1D21FS82	Classic Palette, Full Drawer, Night Light	\$4,679	\$6,229
VP36H1D21PS82	Classic Palette, Plumbing Drawer, Night Light	\$4,679	\$6,229
VP36H1D21RN82	Inspire Palette, False Front	\$3,599	\$4,779
VP36H1D21TN82	Inspire Palette, Tip Out Drawer	\$4,679	\$6,229
VP36H1D21FN82	Inspire Palette, Full Drawer	\$4,679	\$6,229
VP36H1D21PN82	Inspire Palette, Plumbing Drawer (shown)	\$4,679	\$6,229
VP36H1D21RS82	Inspire Palette, False Front, Night Light	\$4,179	\$5,549
VP36H1D21TS82	Inspire Palette, Tip Out Drawer, Night Light	\$5,279	\$7,029
VP36H1D21FS82	Inspire Palette, Full Drawer, Night Light	\$5,279	\$7,029
VP36H1D21PS82	Inspire Palette, Plumbing Drawer, Night Light	\$5,279	\$7,029

COLOR OPTIONS

Select a glass color by inserting the color code into the model number (__):

Essentials Palette: Tinted Gray Mirror

11 White 21

Classic Palette:	
Matte White	26
Matte Gray	27
Matte Black	28
Inspire Palette:	10
Satin Bronze Satin White	12 19

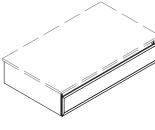
UPGRADE OPTIONS

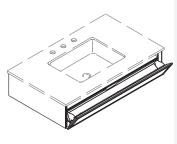
Night Light: Selectable Night Light (2700K/4000K) is preconfigured at 2700K and can be changed to 4000K at time of installation.



robern.com/profiles









MODEL	DESCRIPTION / UPGRADE OPTIONS	PRICE USD	PRICE CAD
Matte Black Frame	36"W×7-½"H×21"D (36-½"W×7-½"H×21-¾"D)		
VP36H1D21RN83	Essentials Palette, False Front	\$2,799	\$3,729
VP36H1D21TN83	Essentials Palette, Tip Out Drawer	\$3,449	\$4,579
VP36H1D21FN83	Essentials Palette, Full Drawer)shown)	\$3,449	\$4,579
VP36H1D21PN83	Essentials Palette, Plumbing Drawer	\$3,449	\$4,579
VP36H1D21RS83	Essentials Palette, False Front, Night Light	\$3,329	\$4,429
VP36H1D21TS83	Essentials Palette, Tip Out Drawer, Night Light	\$4,099	\$5,449
VP36H1D21FS83	Essentials Palette, Full Drawer, Night Light	\$4,099	\$5,449
VP36H1D21PS83	Essentials Palette, Plumbing Drawer, Night Light	\$4,099	\$5,449
VP36H1D21RN83	Classic Palette, False Front	\$3,199	\$4,249
VP36H1D21TN83	Classic Palette, Tip Out Drawer (shown)	\$4,099	\$5,449
VP36H1D21FN83	Classic Palette, Full Drawer	\$4,099	\$5,449
VP36H1D21PN83	Classic Palette, Plumbing Drawer	\$4,099	\$5,449
VP36H1D21RS83	Classic Palette, False Front, Night Light	\$3,729	\$4,949
VP36H1D21TS83	Classic Palette, Tip Out Drawer, Night Light	\$4,679	\$6,229
VP36H1D21FS83	Classic Palette, Full Drawer, Night Light	\$4,679	\$6,229
VP36H1D21PS83	Classic Palette, Plumbing Drawer, Night Light	\$4,679	\$6,229
VP36H1D21RN83	Inspire Palette, False Front	\$3,599	\$4,779
VP36H1D21TN83	Inspire Palette, Tip Out Drawer	\$4,679	\$6,229
VP36H1D21FN83	Inspire Palette, Full Drawer	\$4,679	\$6,229
VP36H1D21PN83	Inspire Palette, Plumbing Drawer (shown)	\$4,679	\$6,229
VP36H1D21RS83	Inspire Palette, False Front, Night Light	\$4,179	\$5,549
VP36H1D21TS83	Inspire Palette, Tip Out Drawer, Night Light	\$5,279	\$7,029
VP36H1D21FS83	Inspire Palette, Full Drawer, Night Light	\$5,279	\$7,029
VP36H1D21PS83	Inspire Palette, Plumbing Drawer, Night Light	\$5,279	\$7,029

COLOR OPTIONS

Select a glass color by inserting the color code into the model number (__):

11

21

Essentials Palette: Tinted Gray Mirror White

Classic Palette: Matte White 26 Matte Gray 27 Matte Black 28 Inspire Palette: 12 Satin Bronze Satin White 19

UPGRADE OPTIONS

Night Light: Selectable Night Light (2700K/4000K) is preconfigured at 2700K and can be changed to 4000K at time of installation.



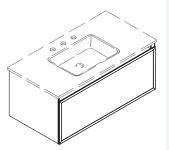
PROFILES® VANITIES robern.com/profiles



MODEL DESCRIPTION / UPGRADE OPTIONS PRICE USD PRICE CAD **Chrome Frame** 36"W × 15"H × 18"D (36-1/4"W × 15"H × 18-3/4"D) VP36H2D18F__N76 Essentials Palette, Full Drawer (shown) \$3,579 \$4,749 VP36H2D18P N76 Essentials Palette, Plumbing Drawer \$3,579 \$4,749 VP36H2D18F__S76 Essentials Palette, Full Drawer, Night Light \$4,229 \$5,629 VP36H2D18P__S76 Essentials Palette, Plumbing Drawer, Night Light \$4,229 \$5,629 VP36H2D18F__N76 Classic Palette, Full Drawer \$4,229 \$5,629 VP36H2D18P N76 Classic Palette, Plumbing Drawer \$4,229 \$5,629 VP36H2D18F__S76 Classic Palette, Full Drawer, Night Light \$4,829 \$6,429 VP36H2D18P S76 Classic Palette, Plumbing Drawer, Night Light \$4,829 \$6,429 VP36H2D18F__N76 Inspire Palette, Full Drawer \$4,829 \$6,429 VP36H2D18P N76 Inspire Palette, Plumbing Drawer \$4.829 \$6,429 VP36H2D18F S76 Inspire Palette, Full Drawer, Night Light \$7,249 \$5,449 VP36H2D18P S76 Inspire Palette, Plumbing Drawer, Night Light \$5,449 \$7,249 36"W × 15"H × 18"D (36-1/8"W × 15"H × 18-3/4"D) Polished Nickel Frame VP36H2D18F N77 Essentials Palette, Full Drawer \$3,579 \$4,749 VP36H2D18P N77 Essentials Palette, Plumbing Drawer (shown) \$3,579 \$4,749 VP36H2D18F S77 Essentials Palette, Full Drawer, Night Light \$4,229 \$5,629 VP36H2D18P S77 Essentials Palette, Plumbing Drawer, Night Light \$4,229 \$5,629 Classic Palette, Full Drawer VP36H2D18F N77 \$4,229 \$5,629 VP36H2D18P__N77 Classic Palette, Plumbing Drawer \$4,229 \$5,629 Classic Palette, Full Drawer, Night Light VP36H2D18F__S77 \$4,829 \$6,429 VP36H2D18P__S77 Classic Palette, Plumbing Drawer, Night Light \$4,829 \$6,429 VP36H2D18F N77 Inspire Palette, Full Drawer \$4,829 \$6,429 VP36H2D18P__N77 Inspire Palette, Plumbing Drawer \$4,829 \$6,429

Inspire Palette, Full Drawer, Night Light

Inspire Palette, Plumbing Drawer, Night Light



COLOR OPTIONS

Select a glass color by inserting the color code into the model number (__):

11

21

Essentials Palette: Tinted Gray Mirror White

VP36H2D18F__S77

VP36H2D18P S77

Classic Palette:
Matte White 26
Matte Gray 27
Matte Black 28
Inspire Palette:
Satin Bronze 12
Satin White 19

UPGRADE OPTIONS

Night Light: Selectable Night Light (2700K/4000K) is preconfigured at 2700K and can be changed to 4000K at time of installation.

\$5,449

\$5,449

\$7,249

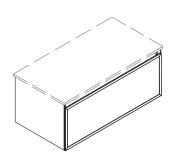
\$7,249



CRAFT SERIES

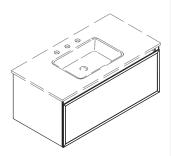
PROFILES® VANITIES

robern.com/profiles



MODEL	DESCRIPTION / UPGRADE OPTIONS	PRICE USD	PRICE CAD
Matte Gold Frame	36"W × 15"H × 18"D (36-1/8"W × 15"H × 18-3/4"D)		
VP36H2D18FN82	Essentials Palette, Full Drawer (shown)	\$3,729	\$4,949
VP36H2D18PN82	Essentials Palette, Plumbing Drawer	\$3,729	\$4,949
VP36H2D18FS82	Essentials Palette, Full Drawer, Night Light	\$4,379	\$5,829
VP36H2D18PS82	Essentials Palette, Plumbing Drawer, Night Light	\$4,379	\$5,829
VP36H2D18FN82	Classic Palette, Full Drawer	\$4,379	\$5,829
VP36H2D18PN82	Classic Palette, Plumbing Drawer	\$4,379	\$5,829
VP36H2D18FS82	Classic Palette, Full Drawer, Night Light	\$4,979	\$6,629
VP36H2D18PS82	Classic Palette, Plumbing Drawer, Night Light	\$4,979	\$6,629
VP36H2D18FN82	Inspire Palette, Full Drawer	\$4,979	\$6,629
VP36H2D18PN82	Inspire Palette, Plumbing Drawer	\$4,979	\$6,629
VP36H2D18FS82	Inspire Palette, Full Drawer, Night Light	\$5,599	\$7,449
VP36H2D18PS82	Inspire Palette, Plumbing Drawer, Night Light	\$5,599	\$7,449
Matte Black Frame	36"W × 15"H × 18"D (36-1/8"W × 15"H × 18-3/4"D)		
VP36H2D18FN83	Essentials Palette, Full Drawer	\$3,729	\$4,949
VP36H2D18PN83	Essentials Palette, Plumbing Drawer (shown)	\$3,729	\$4,949
VP36H2D18FS83	Essentials Palette, Full Drawer, Night Light	\$4,379	\$5,829
VP36H2D18PS83	Essentials Palette, Plumbing Drawer, Night Light	\$4,379	\$5,829
VP36H2D18FN83	Classic Palette, Full Drawer	\$4,379	\$5,829
VP36H2D18PN83	Classic Palette, Plumbing Drawer	\$4,379	\$5,829
VP36H2D18FS83	Classic Palette, Full Drawer, Night Light	\$4,979	\$6,629
VP36H2D18PS83	Classic Palette, Plumbing Drawer, Night Light	\$4,979	\$6,629
VP36H2D18FN83	Inspire Palette, Full Drawer	\$4,979	\$6,629
VP36H2D18PN83	Inspire Palette, Plumbing Drawer	\$4,979	\$6,629
VP36H2D18FS83	Inspire Palette, Full Drawer, Night Light	\$5,599	\$7,449

Inspire Palette, Plumbing Drawer, Night Light



COLOR OPTIONS	Classic Palette:		UPGRADE OPTIONS
Select a glass color by	Matte White	26	Night Light: Selec
inserting the color code into	Matte Gray	27	Light (2700K/400

Matte Black 28 the model number (__): Inspire Palette: **Essentials Palette:** Satin Bronze Tinted Gray Mirror 11 Satin White 19 White 21

VP36H2D18P__S83

ectable Night Light (2700K/4000K) is preconfigured at 2700K and can be changed to 4000K at time of installation.

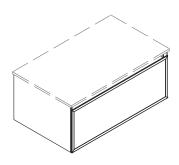
\$5,599

\$7,449

continued on next page »

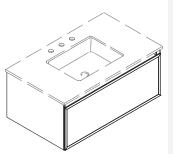


robern.com/profiles



MODEL	DESCRIPTION / UPGRADE OPTIONS	PRICE USD	PRICE CAD
Chrome Frame	36"W × 15"H × 21"D (36-1/8"W × 15"H × 21-3/4"D)		
VP36H2D21FN76	Essentials Palette, Full Drawer (shown)	\$3,579	\$4,749
VP36H2D21PN76	Essentials Palette, Plumbing Drawer	\$3,579	\$4,749
VP36H2D21FS76	Essentials Palette, Full Drawer, Night Light	\$4,229	\$5,629
VP36H2D21PS76	Essentials Palette, Plumbing Drawer, Night Light	\$4,229	\$5,629
VP36H2D21FN76	Classic Palette, Full Drawer	\$4,229	\$5,629
VP36H2D21PN76	Classic Palette, Plumbing Drawer	\$4,229	\$5,629
VP36H2D21FS76	Classic Palette, Full Drawer, Night Light	\$4,829	\$6,429
VP36H2D21PS76	Classic Palette, Plumbing Drawer, Night Light	\$4,829	\$6,429
VP36H2D21FN76	Inspire Palette, Full Drawer	\$4,829	\$6,429
VP36H2D21PN76	Inspire Palette, Plumbing Drawer	\$4,829	\$6,429
VP36H2D21FS76	Inspire Palette, Full Drawer, Night Light	\$5,449	\$7,249
VP36H2D21PS76	Inspire Palette, Plumbing Drawer, Night Light	\$5,449	\$7,249
Polished Nickel Frame	36″W × 15″H × 21″D (36-1/8″W × 15″H × 21-3/4″D)		
VP36H2D21FN77	Essentials Palette, Full Drawer	\$3,579	\$4,749
VP36H2D21PN77	Essentials Palette, Plumbing Drawer (shown)	\$3,579	\$4,749
VP36H2D21FS77	Essentials Palette, Full Drawer, Night Light	\$4,229	\$5,629
VP36H2D21PS77	Essentials Palette, Plumbing Drawer, Night Light	\$4,229	\$5,629
VP36H2D21FN77	Classic Palette, Full Drawer	\$4,229	\$5,629
VP36H2D21PN77	Classic Palette, Plumbing Drawer	\$4,229	\$5,629
VP36H2D21FS77	Classic Palette, Full Drawer, Night Light	\$4,829	\$6,429
VP36H2D21PS77	Classic Palette, Plumbing Drawer, Night Light	\$4,829	\$6,429
VP36H2D21FN77	Inspire Palette, Full Drawer	\$4,829	\$6,429
VP36H2D21PN77	Inspire Palette, Plumbing Drawer	\$4,829	\$6,429
VP36H2D21FS77	Inspire Palette, Full Drawer, Night Light	\$5,449	\$7,249

Inspire Palette, Plumbing Drawer, Night Light



COLOR OPTIONS

Select a glass color by inserting the color code into the model number (__):

11

21

VP36H2D21P__S77

Essentials Palette: Tinted Gray Mirror White Classic Palette:
Matte White 26
Matte Gray 27
Matte Black 28
Inspire Palette:
Satin Bronze 12
Satin White 19

UPGRADE OPTIONS

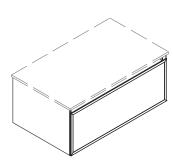
Night Light: Selectable Night Light (2700K/4000K) is preconfigured at 2700K and can be changed to 4000K at time of installation.

\$5,449

\$7,249

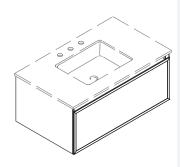


robern.com/profiles



MODEL	DESCRIPTION / UPGRADE OPTIONS	PRICE USD	PRICE CAD
Matte Gold Frame	36"W × 15"H × 21"D (36-1/8"W × 15"H × 21-3/4"D)		
VP36H2D21FN82	Essentials Palette, Full Drawer (shown)	\$3,729	\$4,949
VP36H2D21PN82	Essentials Palette, Plumbing Drawer	\$3,729	\$4,949
VP36H2D21FS82	Essentials Palette, Full Drawer, Night Light	\$4,379	\$5,829
VP36H2D21PS82	Essentials Palette, Plumbing Drawer, Night Light	\$4,379	\$5,829
VP36H2D21FN82	Classic Palette, Full Drawer	\$4,379	\$5,829
VP36H2D21PN82	Classic Palette, Plumbing Drawer	\$4,379	\$5,829
VP36H2D21FS82	Classic Palette, Full Drawer, Night Light	\$4,979	\$6,629
VP36H2D21PS82	Classic Palette, Plumbing Drawer, Night Light	\$4,979	\$6,629
VP36H2D21FN82	Inspire Palette, Full Drawer	\$4,979	\$6,629
VP36H2D21PN82	Inspire Palette, Plumbing Drawer	\$4,979	\$6,629
VP36H2D21FS82	Inspire Palette, Full Drawer, Night Light	\$5,599	\$7,449
VP36H2D21PS82	Inspire Palette, Plumbing Drawer, Night Light	\$5,599	\$7,449
Matte Black Frame	36"W×15"H×21"D (36-1/8"W×15"H×21-3/4"D)		
VP36H2D21FN83	Essentials Palette, Full Drawer	\$3,729	\$4,949
VP36H2D21PN83	Essentials Palette, Plumbing Drawer (shown)	\$3,729	\$4,949
VP36H2D21FS83	Essentials Palette, Full Drawer, Night Light	\$4,379	\$5,829
VP36H2D21PS83	Essentials Palette, Plumbing Drawer, Night Light	\$4,379	\$5,829
VP36H2D21FN83	Classic Palette, Full Drawer	\$4,379	\$5,829
VP36H2D21PN83	Classic Palette, Plumbing Drawer	\$4,379	\$5,829
VP36H2D21FS83	Classic Palette, Full Drawer, Night Light	\$4,979	\$6,629
VP36H2D21PS83	Classic Palette, Plumbing Drawer, Night Light	\$4,979	\$6,629
VP36H2D21FN83	Inspire Palette, Full Drawer	\$4,979	\$6,629
VP36H2D21PN83	Inspire Palette, Plumbing Drawer	\$4,979	\$6,629
VP36H2D21FS83	Inspire Palette, Full Drawer, Night Light	\$5,599	\$7,449

Inspire Palette, Plumbing Drawer, Night Light



COLOR	OPTIONS

Select a glass color by inserting the color code into the model number (__):

11

21

Essentials Palette: Tinted Gray Mirror White

VP36H2D21P__S83

Classic Palette: Matte White 26 Matte Gray 27 Matte Black 28 Inspire Palette: Satin Bronze 12 Satin White 19

UPGRADE OPTIONS

Night Light: Selectable Night Light (2700K/4000K) is preconfigured at 2700K and can be changed to 4000K at time of installation.

\$5,599

\$7,449



robern.com/profiles

	MODEL	DESCRIPTION / UPGRADE OPTIONS	PRICE USD	PRICE CAD
		Accessories		
		Electric Accessory For Profiles® and Cartesian® Vanities		
	VAELECTRIC18	For 15" H \times 18" D Drawers (shown)	\$699	\$929
	VAELECTRIC21	For 15" H × 21" D Drawers	\$699	\$929
		Night Lights, Selectable 2700K/4000K For Profiles and Cartesian Vanities		
	SLEDS12	For 12" W Drawers	\$429	\$579
	SLEDS24	For 24" W Drawers (shown)	\$479	\$629
	SLEDS30	For 30" W Drawers	\$579	\$779
	SLEDS36	For 36"W Drawers	\$699	\$929
		Glass Bins For all Vanities and Linen Cabinets		
	GLASSBIN5.25	3-1/4" W × 5-1/4" H × 2-1/8" D	\$54	\$69
	GLASSBIN6.38	4-7/8″W × 6-3/8″H × 2-1/8″D	\$54	\$69
	GLASSBIN8.5	3-1/4" W × 8-1/2" H × 2-1/8" D	\$54	\$69
		Full Drawer Inserts For Profiles and Cartesian Vanities		
	VADRAWER12X	For 12" W × 15" H Drawers	\$799	\$1,049
	VADRAWER24X	For 24" W × 15" H Drawers (shown)	\$999	\$1,329
	VADRAWER30X	For 30" W × 15" H Drawers	\$1,099	\$1,449
ν	VADRAWER36X	For 36" W × 15" H Drawers	\$1,249	\$1,649
		Plumbing Drawer Inserts For Profiles and Cartesian Vanities		
	VADRAWER24P	For 24" W × 15" H Drawers (shown)	\$999	\$1,329
	VADRAWER30P	For 30" W × 15" H Drawers	\$1,099	\$1,449
4	VADRAWER36P	For 36" W × 15" H Drawers	\$1,249	\$1,649
		Undercounter Sink for Custom Tops Includes Mounting Brackets		
	LAV1UM-101	17-1/4" × 13" L × 5" D, White	\$549	\$729



MIRRORS

PROFILES® VANITIES

robern.com/profiles

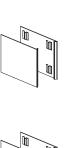
	MODEL		DESCRIPTION / UPGRADE OPTIONS	PRICE USD	PRICE CAD
			Installation Kits		
			Single Side Kits For Profiles and Cartesian Vanities		
	VM1SKH1D18-		For 7-1/2" H × 18" D Vanities, Essentials Palette	\$329	\$429
	VM1SKH1D18-		For 7-1/2" H × 18" D Vanities, Classic Palette	\$429	\$579
	VM1SKH1D18-		For 7-½" H × 18" D Vanities, Inspire Palette	\$479	\$629
	VM1SKH1D21-		For 7-½" H × 21" D Vanities, Essentials Palette	\$329	\$429
7	VM1SKH1D21		For 7-½" H × 21" D Vanities, Classic Palette	\$429	\$579
	VM1SKH1D21		For 7-½" H × 21" D Vanities, Inspire Palette	\$479	\$629
	VM1SKH2D18		For 15"H × 18"D Vanities, Essentials Palette	\$429	\$579
25	VM1SKH2D18		For 15"H × 18"D Vanities, Classic Palette	\$479	\$629
	VM1SKH2D18		For 15" H × 18" D Vanities, Inspire Palette	\$629	\$829
	VM1SKH2D21		For 15" H × 21" D Vanities, Essentials Palette	\$429	\$579
	VM1SKH2D21-		For 15" H × 21" D Vanities, Classic Palette	\$479	\$629
	VM1SKH2D21-		For 15" H × 21" D Vanities, Inspire Palette	\$629	\$829
	VM1SKH3D18		For 22-½" H × 18" D Vanities, Essentials Palette	\$479	\$629
	VM1SKH3D18-		For 22-½" H × 18" D Vanities, Classic Palette	\$629	\$829
	VM1SKH3D18		For 22-½" H × 18" D Vanities, Inspire Palette	\$699	\$929
	VM1SKH3D21-		For 22-½" H × 21" D Vanities, Essentials Palette	\$479	\$629
	VM1SKH3D21		For 22-½" H × 21" D Vanities, Classic Palette	\$629	\$829
	VM1SKH3D21		For 22-½" H × 21" D Vanities, Inspire Palette	\$699	\$929
186	VM1SKH4D18		For 30" H × 18" D Vanities, Essentials Palette	\$629	\$829
	VM1SKH4D18		For 30" H × 18" D Vanities, Classic Palette	\$699	\$929
	VM1SKH4D18		For 30" H × 18" D Vanities, Inspire Palette	\$799	\$1,049
	VM1SKH4D21		For 30" H × 21" D Vanities, Essentials Palette	\$629	\$829
	VM1SKH4D21		For 30" H × 21" D Vanities, Classic Palette	\$699	\$929
	VM1SKH4D21		For 30" H × 21" D Vanities, Inspire Palette	\$799	\$1,049
			Installation Kits		
			Pair of Side Kits		
	VM2SKH1D18-		For Profiles® and Cartesian® Vanities For 7-½" H × 18" D Vanities, Essentials Palette	\$479	\$629
			For 7-½" H × 18" D Vanities, Classic Palette		\$929
The state of the s	VM2SKH1D18 VM2SKH1D18-		For 7-½" H × 18" D Vanities, Classic Palette	\$699 \$879	
	VM2SKH1D21		For 7-½" H × 21" D Vanities, Hispire Palette	\$479	\$1,179 \$629
4	VM2SKH1D21		For 7-½" H × 21" D Vanities, Classic Palette	\$699	\$929
	VM2SKH1D21		For 7-½" H × 21" D Vanities, Glassic Falette	\$879	\$1,179
	VINZSKI IIDZI		1017 72 11 × 21 D varities, inspire raiette	φ073	Ψ1,173
COLOR OPTIONS Sologia a glass color for Sida	Econtials Deletter		Classic Palette	Dalotte	
Select a glass color for Side Kits by inserting the color code	Essentials Palette: Tinted Gray Mirror	11	Matte White 26 Satin B		12
into the model number ():	White	21	Matte Gray 27 Satin V	/hite	19

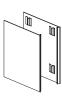
Matte Black

continued on next page »



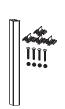
robern.com/profiles







MODEL	DESCRIPTION / UPGRADE OPTIONS	PRICE USD	PRICE CAD
VM2SKH2D18	For 15" H × 18" D Vanities, Essentials Palette	\$629	\$829
VM2SKH2D18	For 15" H × 18" D Vanities, Classic Palette	\$799	\$1,049
VM2SKH2D18	For 15" H × 18" D Vanities, Inspire Palette	\$999	\$1,329
VM2SKH2D21	For 15" H × 21" D Vanities, Essentials Palette	\$629	\$829
VM2SKH2D21	For 15" H × 21" D Vanities, Classic Palette	\$799	\$1,049
VM2SKH2D21	For 15" H × 21" D Vanities, Inspire Palette	\$999	\$1,329
VM2SKH3D18	For 22-½" H × 18" D Vanities, Essentials Palette	\$879	\$1,179
VM2SKH3D18	For 22-½" H × 18" D Vanities, Classic Palette	\$1,049	\$1,399
VM2SKH3D18	For 22-½" H × 18" D Vanities, Inspire Palette	\$1,249	\$1,649
VM2SKH3D21	For 22-1/2" H × 21" D Vanities, Essentials Palette	\$879	\$1,179
VM2SKH3D21	For 22-½" H × 21" D Vanities, Classic Palette	\$1,049	\$1,399
VM2SKH3D21	For 22-1/2" H × 21" D Vanities, Inspire Palette	\$1,249	\$1,649
VM2SKH4D18	For 30" H × 18" D Vanities, Essentials Palette	\$1,049	\$1,399
VM2SKH4D18	For 30" H × 18" D Vanities, Classic Palette	\$1,249	\$1,649
VM2SKH4D18	For 30" H × 18" D Vanities, Inspire Palette	\$1,379	\$1,829
VM2SKH4D21	For 30" H × 21" D Vanities, Essentials Palette	\$1,049	\$1,399
VM2SKH4D21	For 30" H x 21" D Vanities, Classic Palette	\$1,249	\$1,649
VM2SKH4D21	For 30" H x 21" D Vanities, Inspire Palette	\$1,379	\$1,829
	Installation Kits		



	Ganging Kits For Profiles and Cartesian _® Vanities		
VMGKITH1	For 7-1/2" H Vanities	\$149	\$199
VMGKITH2	For 15" H Vanities	\$149	\$199
VMGKITH3	For 22-½" H Vanities	\$329	\$429
VMGKITH4	For 30"H Vanities	\$329	\$429



	Alcove Kits For Profiles and Cartesian Vanities		
VMAKITH1	For 7-½" H Vanities	\$149	\$199
VMAKITH2	For 15" H Vanities	\$149	\$199
VMAKITH3	For 22-1/2" H Vanities	\$329	\$429
VMAKITH4	For 30" H Vanities	\$329	\$429

COLOR OPTIONS

Select a glass color for Side Kits by inserting the color code into the model number (__): Essentials Palette: Tinted Gray Mirror White Classic Palette:
11 Matte White 26
21 Matte Gray 27
Matte Black 28

Inspire Palette:Satin Bronze12Satin White19







MEET THE WORLD'S MOST ACCOMMODATING VANITY.
LIKE THE MATHEMATICAL SYSTEM THAT INSPIRED ITS NAME,
THE CARTESIAN WALL-MOUNT VANITY OFFERS INFINITE
POSSIBILITIES FOR EVERY DIMENSION IN YOUR DESIGN.
CUSTOMIZABLE CONFIGURATIONS ENSURE STORAGE
THAT PERFECTLY SUITS YOUR NEEDS.



Scan here to see the full Cartesian, collection

DIMENSIONS & WEIGHT

Width:

- 12-1/8" (308 mm)
- 24-1/4" (613 mm)
- 30-1/8" (765 mm)
- 36-1/8" (918 mm) with side kits installed

Height:

- 7-1/2" (191 mm)
- 15" (381 mm)

Depth: 18-3/4" (476 mm), 21-3/4" (552 mm)

Net Weight: 25 - 97 lbs

CONFIGURABLE OPTIONS

Colors & Finishes:

9 Gloss and Matte Colors

Night Light: No Night Light or Integrated LED Night Light in selectable 2700 Kelvin/4000 Kelvin

Drawer Application:

Choice of split plumbing (not available for 12" W drawer), full drawer or tip out drawer (7-1/2" H only, not available for 12" W drawer)

FEATURES & BENEFITS

Offered in limitless designs, these vanities are built to fit your preference and storage needs

Modular vanities can be ganged or stacked to fit a variety of desired heights and widths (ganging kit required)

Plumbing drawer to allow clearance for drain (not available for 12" W drawer); false fronts (7-1/2" height - H1 only, not available for 12" W drawer) maintain the vanity's design when a sink does not allow room for a drawer; tip out drawer (7-1/2" height - H1 only, not available for 12" W drawer) gives storage back by providing a drawer for smaller items and full drawer allows optimal storage solutions; full drawers are not designed to accept a sink or plumbing. Drawers are intended for ganging and stacking

Uniquely designed handleless ergonomic drawer, allows for a comfortable feel and effortless operation

H1 (7-1/2") vanities include five glass bins for plumbing drawers and four glass bins for full drawers; H2 (15") vanities include one glass bin with plumbing drawers; not available for 12" W vanities

Organization kit for H2 (15" H): two fully adjustable glass drawer dividers provide storage right where you need it and prevent items from moving and sliding in the drawer

Night Light Option – integrated LED night light with light bar built into top frame of each drawer, provides soft light to illuminate drawer interior and for wayfinding light in selectable 2700 Kelvin/4000 Kelvin. Night light is ETL certified to UL 2108, CSA Standard C22.2 No. 12





robern.com/cartesian

CARTESIAN® VANITIES

CONSTRUCTION

Durable rust-free anodized aluminum and glass construction - resists intense moisture, ensuring long-lasting beauty

Slow-close full-extension slides combined with the durability of aluminum construction ensure smooth operation of the vanity drawers that will last a lifetime

Constructed for wall hanging loads with stone tops Glass fronts and side kits are replaceable

White shatter-protected glass drawer bottoms will not degrade or show wear. Glass dissipates heat to ensure confidence that hot items will not leave heat marks on the bottom of the drawers

INSTALLATION

This installation may require more than one person
Includes installation hardware and structural bolts
Special site preparation is required. Wall bracing and Robern supplied hardware are recommended

The plumbing must be roughed into the plumbing cutout area of the vanity. Refer to the sink rough-in and the vanity rough-in for proper placement. The water supply and drain lines must be installed before installing the vanity

Components needed for stacking are included with each vanity Within a column, all vanities must stay the same width. Ganging kit required for each column connection point and is selected based on the connection height of the vanities. Each ganging kit is by 7-1/2" increments (H1 = 7-1/2", H2 = 15", H3 = 22-1/2", H4 = 30").

Side kits are sold separately to allow for customization and are available individually or as pairs. You must choose one side kit or alcove kit for every exposed side

Alcove finishing kits are required for corner or alcove installations With a 7-1/2" H vanity, a tip out drawer must be used with an undercounter sink

If stacking with a 7-1/2" tip out drawer, the second vanity must be a 7-1/2" plumbing drawer, a 15" plumbing drawer or a 15" full drawer as the first 15" needs plumbing clearance. If using 7-1/2" tip out for undercounter sink installation, slim plumbing drawer insert can be used with a 15" H plumbing drawer and still clear pipes

Night light option (S) - 12VDC plug-in transformer. Option of two color temperatures for one night light: 2700 or 4000 Kelvin. The

vanity is preconfigured at 2700K. Night light can be reconfigured to 4000K at time of installation, See installation instructions for more information.

Electric Accessory option:

three plugs and a switch that turns off power to the unit to keep appliances safely plugged in - 120VAC 20A outlet - GFCI protected. Installed within 15" H (H2) vanity drawer; not recommended to be used in combination with Drawer Insert Plumbing drawer insert must be used with an above-counter sink installation; full drawer version can be used in a full drawer - includes four glass bins and only available for 15" H

(H2) vanities



CARTESIAN® VANITIES WORKSHEET

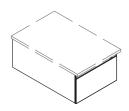
robern.com/cartesian

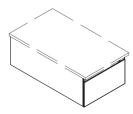
Example Model:		٧	M	12H1		D18		Р	11	N
		V	M	•	7 F	•	٦ L	¬ _		
Product Line	V = Vanity									
Category	M = Cartesian									
Dimensions	12H1 = 12" W × 7-1/2" H 12H2 = 12" W × 15" H 24H1 = 24" W × 7-1/2" H 24H2 = 24" W × 15" H 30H1 = 30" W × 7-1/2" H 30H2 = 30" W × 15" H									
	36H1 = 36" W × 7-1/2" H 36H2 = 36" W × 15" H									
Depth	D18 = 18" D21 = 21"									
Drawer Application	 P = Plumbing F = Full T = Tip Out* R = False Fronts* 									
Glass Color	Essentials Palette 11 = Tinted Gray Mirror 21 = White Classic Palette 16 = Matte Sand 17 = Matte Slate 26 = Matte White 27 = Matte Gray 28 = Matte Black Inspire Palette 12 = Satin Bronze 19 = Satin White									
Night Light Options	N = No Night Light S = Selectable Night Lig	jht (270	0K/4000	K)						

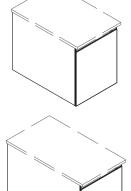
 $^{^*}$ Tip Out Drawer and False Fronts only available in 7-1/2" height; vanity top sold separately



robern.com/cartesian







MODEL	DESCRIPTION / UPGRADE OPTIONS	PRICE USD	PRICE CAD
	12"W × 7-½"H × 18"D (12-⅓"W × 7-½"H × 18-¾"D)		
VM12H1D18FN	Essentials Palette, Full Drawer (shown)	\$649	\$849
VM12H1D18FS	Essentials Palette, Full Drawer, Night Light	\$1,049	\$1,399
VM12H1D18FN	Classic Palette, Full Drawer	\$1,279	\$1,699
VM12H1D18FS	Classic Palette, Full Drawer, Night Light	\$1,649	\$2,199
VM12H1D18FN	Inspire Palette, Full Drawer	\$1,929	\$2,579
VM12H1D18FS	Inspire Palette, Full Drawer, Night Light	\$2,329	\$3,099
	12"W × 7-½"H × 21"D (12-1/8"W × 7-1/2"H × 21-3/4"D)		
VM12H1D21FN	Essentials Palette, Full Drawer (shown)	\$649	\$849
VM12H1D21FS	Essentials Palette, Full Drawer, Night Light	\$1,049	\$1,399
VM12H1D21FN	Classic Palette, Full Drawer	\$1,279	\$1,699
VM12H1D21FS	Classic Palette, Full Drawer, Night Light	\$1,649	\$2,199
VM12H1D21FN	Inspire Palette, Full Drawer	\$1,929	\$2,579
VM12H1D21FS	Inspire Palette, Full Drawer, Night Light	\$2,329	\$3,099
	12"W × 15"H × 18"D (12-1/8"W × 15"H × 18-3/4"D)		
VM12H2D18FN	Essentials Palette, Full Drawer (shown)	\$999	\$1,329
VM12H2D18FS	Essentials Palette, Full Drawer, Night Light	\$1,379	\$1,829
VM12H2D18FN	Classic Palette, Full Drawer	\$1,599	\$2,129
VM12H2D18FS	Classic Palette, Full Drawer, Night Light	\$2,049	\$2,729
VM12H2D18FN	Inspire Palette, Full Drawer	\$2,279	\$3,029
VM12H2D18FS	Inspire Palette, Full Drawer, Night Light	\$2,599	\$3,449
	12"W × 15"H × 21"D (12-1/8"W × 15"H × 21-3/4"D)		
VM12H2D21FN	Essentials Palette, Full Drawer (shown)	\$999	\$1,329
VM12H2D21FS	Essentials Palette, Full Drawer, Night Light	\$1,379	\$1,829
VM12H2D21FN	Classic Palette, Full Drawer	\$1,599	\$2,129
VM12H2D21FS	Classic Palette, Full Drawer, Night Light	\$2,049	\$2,729
VM12H2D21FN	Inspire Palette, Full Drawer	\$2,279	\$3,029
VM12H2D21FS	Inspire Palette, Full Drawer, Night Light	\$2,599	\$3,449

GLASS COLOR OPTIONS

Select a glass color by inserting the color code into the model number (__):

11

21

Essentials Palette: Tinted Gray Mirror White Classic Palette: Matte Sand (21"

Matte Sand (21"D only) 16
Matte Slate (21"D only) 17
Matte White 26
Matte Gray 27
Matte Black 28

Inspire Palette:

Satin Bronze Satin White

UPGRADE OPTIONS

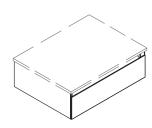
Night Light: Selectable Night Light (2700K/4000K) is preconfigured at 2700K and can be changed to 4000K at time of installation.

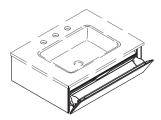
continued on next page »



12

robern.com/cartesian







MODEL	DESCRIPTION / UPGRADE OPTIONS	PRICE USD	PRICE CAD
	24"W×7-½"H×18"D (24-½"W×7-½"H×18-¾"D)		
VM24H1D18RN	Essentials Palette, False Front	\$979	\$1,299
VM24H1D18TN	Essentials Palette, Tip Out Drawer	\$1,429	\$1,899
VM24H1D18FN	Essentials Palette, Full Drawer (shown)	\$1,429	\$1,899
VM24H1D18PN	Essentials Palette, Plumbing Drawer	\$1,429	\$1,899
VM24H1D18RS	Essentials Palette, False Front, Night Light	\$1,379	\$1,829
VM24H1D18TS	Essentials Palette, Tip Out Drawer, Night Light	\$1,929	\$2,579
VM24H1D18FS	Essentials Palette, Full Drawer, Night Light	\$1,929	\$2,579
VM24H1D18PS	Essentials Palette, Plumbing Drawer, Night Light	\$1,929	\$2,579
VM24H1D18RN	Classic Palette, False Front	\$1,379	\$1,829
VM24H1D18TN	Classic Palette, Tip Out Drawer (shown)	\$2,099	\$2,799
VM24H1D18FN	Classic Palette, Full Drawer	\$2,099	\$2,799
VM24H1D18PN	Classic Palette, Plumbing Drawer	\$2,099	\$2,799
VM24H1D18RS	Classic Palette, False Front, Night Light	\$1,829	\$2,429
VM24H1D18TS	Classic Palette, Tip Out Drawer, Night Light	\$2,549	\$3,399
VM24H1D18FS	Classic Palette, Full Drawer, Night Light	\$2,549	\$3,399
VM24H1D18PS	Classic Palette, Plumbing Drawer, Night Light	\$2,549	\$3,399
VM24H1D18RN	Inspire Palette, False Front	\$1,829	\$2,429
VM24H1D18TN	Inspire Palette, Tip Out Drawer	\$2,649	\$3,529
VM24H1D18FN	Inspire Palette, Full Drawer	\$2,649	\$3,529
VM24H1D18PN	Inspire Palette, Plumbing Drawer (shown)	\$2,649	\$3,529
VM24H1D18RS	Inspire Palette, False Front, Night Light	\$2,199	\$2,929
VM24H1D18TS	Inspire Palette, Tip Out Drawer, Night Light	\$3,199	\$4,249
VM24H1D18FS	Inspire Palette, Full Drawer, Night Light	\$3,199	\$4,249
VM24H1D18PS	Inspire Palette, Plumbing Drawer, Night Light	\$3,199	\$4,249

GLASS COLOR OPTIONS

Select a glass color by inserting the color code into the model number (__):

11

21

Essentials Palette: Tinted Gray Mirror White Matte Sand (21"D only) 16
Matte Slate (21"D only) 17
Matte White 26
Matte Gray 27
Matte Black 28
Inspire Palette:
Satin Bronze 12

Classic Palette:

Satin White

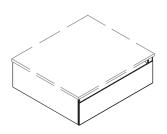
UPGRADE OPTIONS

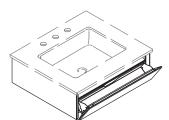
Night Light: Selectable Night Light (2700K/4000K) is preconfigured at 2700K and can be changed to 4000K at time of installation.

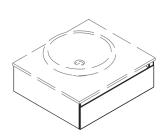
continued on next page »



robern.com/cartesian







MODEL	DESCRIPTION / UPGRADE OPTIONS	PRICE USD	PRICE CAD
	24"W×7-½"H×21"D (24-1%"W×7-1½"H×21-3%"D)		
VM24H1D21RN	Essentials Palette, False Front	\$979	\$1,299
VM24H1D21TN	Essentials Palette, Tip Out Drawer	\$1,429	\$1,899
VM24H1D21FN	Essentials Palette, Full Drawer (shown)	\$1,429	\$1,899
VM24H1D21PN	Essentials Palette, Plumbing Drawer	\$1,429	\$1,899
VM24H1D21RS	Essentials Palette, False Front, Night Light	\$1,379	\$1,829
VM24H1D21TS	Essentials Palette, Tip Out Drawer, Night Light	\$1,929	\$2,579
VM24H1D21FS	Essentials Palette, Full Drawer, Night Light	\$1,929	\$2,579
VM24H1D21PS	Essentials Palette, Plumbing Drawer, Night Light	\$1,929	\$2,579
VM24H1D21RN	Classic Palette, False Front	\$1,379	\$1,829
VM24H1D21TN	Classic Palette, Tip Out Drawer (shown)	\$2,099	\$2,799
VM24H1D21FN	Classic Palette, Full Drawer	\$2,099	\$2,799
VM24H1D21PN	Classic Palette, Plumbing Drawer	\$2,099	\$2,799
VM24H1D21RS	Classic Palette, False Front, Night Light	\$1,829	\$2,429
VM24H1D21TS	Classic Palette, Tip Out Drawer, Night Light	\$2,549	\$3,399
VM24H1D21FS	Classic Palette, Full Drawer, Night Light	\$2,549	\$3,399
VM24H1D21PS	Classic Palette, Plumbing Drawer, Night Light	\$2,549	\$3,399
VM24H1D21RN	Inspire Palette, False Front	\$1,829	\$2,429
VM24H1D21TN	Inspire Palette, Tip Out Drawer	\$2,649	\$3,529
VM24H1D21FN	Inspire Palette, Full Drawer	\$2,649	\$3,529
VM24H1D21PN	Inspire Palette, Plumbing Drawer (shown)	\$2,649	\$3,529
VM24H1D21RS	Inspire Palette, False Front, Night Light	\$2,199	\$2,929
VM24H1D21TS	Inspire Palette, Tip Out Drawer, Night Light	\$3,199	\$4,249
VM24H1D21FS	Inspire Palette, Full Drawer, Night Light	\$3,199	\$4,249
VM24H1D21PS	Inspire Palette, Plumbing Drawer, Night Light	\$3,199	\$4,249

GLASS COLOR OPTIONS

Select a glass color by inserting the color code into the model number (__):

11

21

Essentials Palette: Tinted Gray Mirror White Classic Palette:

Matte Sand (21"D only) 16
Matte Slate (21"D only) 17
Matte White 26
Matte Gray 27
Matte Black 28

Inspire Palette:

Satin Bronze Satin White

UPGRADE OPTIONS

Night Light: Selectable Night Light (2700K/4000K) is preconfigured at 2700K and can be changed to 4000K at time of installation.

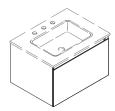
continued on next page »



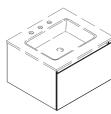
12

robern.com/cartesian









MODEL	DESCRIPTION / UPGRADE OPTIONS	PRICE USD	PRICE CAD
	24"W × 15"H × 18"D (24-1/8"W × 15"H × 18-3/4"D)		
VM24H2D18FN	Essentials Palette, Full Drawer (shown)	\$1,729	\$2,199
VM24H2D18PN	Essentials Palette, Plumbing Drawer	\$1,729	\$2,199
VM24H2D18FS	Essentials Palette, Full Drawer, Night Light	\$2,279	\$3,029
VM24H2D18PS	Essentials Palette, Plumbing Drawer, Night Light	\$2,279	\$3,029
VM24H2D18FN	Classic Palette, Full Drawer	\$2,399	\$3,199
VM24H2D18PN	Classic Palette, Plumbing Drawer	\$2,399	\$3,199
VM24H2D18FS	Classic Palette, Full Drawer, Night Light	\$2,879	\$3,829
VM24H2D18PS	Classic Palette, Plumbing Drawer, Night Light	\$2,879	\$3,829
VM24H2D18FN	Inspire Palette, Full Drawer	\$3,029	\$4,029
VM24H2D18PN	Inspire Palette, Plumbing Drawer (shown)	\$3,029	\$4,029
VM24H2D18FS	Inspire Palette, Full Drawer, Night Light	\$3,479	\$4,629
VM24H2D18PS	Inspire Palette, Plumbing Drawer, Night Light	\$3,479	\$4,629
	24"W × 15"H × 21"D (24-%"W × 15"H × 21-34"D)		
VM24H2D21FN	Essentials Palette, Full Drawer (shown)	\$1,729	\$2,199
VM24H2D21PN	Essentials Palette, Plumbing Drawer	\$1,729	\$2,199
VM24H2D21FS	Essentials Palette, Full Drawer, Night Light	\$2,279	\$3,029
VM24H2D21PS	Essentials Palette, Plumbing Drawer, Night Light	\$2,279	\$3,029
VM24H2D21FN	Classic Palette, Full Drawer	\$2,399	\$3,199
VM24H2D21PN	Classic Palette, Plumbing Drawer	\$2,399	\$3,199
VM24H2D21FS	Classic Palette, Full Drawer, Night Light	\$2,879	\$3,829
VM24H2D21PS	Classic Palette, Plumbing Drawer, Night Light	\$2,879	\$3,829
VM24H2D21FN	Inspire Palette, Full Drawer	\$3,029	\$4,029
VM24H2D21PN	Inspire Palette, Plumbing Drawer	\$3,029	\$4,029
VM24H2D21FS	Inspire Palette, Full Drawer, Night Light	\$3,479	\$4,629
VM24H2D21PS	Inspire Palette, Plumbing Drawer, Night Light	\$3,479	\$4,629

GLASS COLOR OPTIONS

Select a glass color by inserting the color code into the model number (__):

11

21

Essentials Palette: Tinted Gray Mirror White

Matte Sand (21"D only) 16 Matte Slate (21"D only) 17 Matte White 26 Matte Gray 27 Matte Black 28 Inspire Palette:

Classic Palette:

Satin Bronze

Satin White

UPGRADE OPTIONS

Night Light: Selectable Night Light (2700K/4000K) is preconfigured at 2700K and can be changed to 4000K at time of installation.

continued on next page »



12

robern.com/cartesian







MODEL	DESCRIPTION / UPGRADE OPTIONS	PRICE USD	PRICE CAD
HODEL	•	FRICE 03D	PRICE CAD
	30"W × 7-½"H × 18"D (30-½"W × 7-½"H × 18-¾"D)	4	
VM30H1D18RN	Essentials Palette, False Front	\$1,379	\$1,829
VM30H1D18TN	Essentials Palette, Tip Out Drawer	\$2,279	\$3,029
VM30H1D18FN	Essentials Palette, Full Drawer	\$2,279	\$3,029
VM30H1D18PN	Essentials Palette, Plumbing Drawer	\$2,279	\$3,029
VM30H1D18RS	Essentials Palette, False Front, Night Light	\$1,829	\$2,429
VM30H1D18TS	Essentials Palette, Tip Out Drawer, Night Light	\$2,699	\$3,599
VM30H1D18FS	Essentials Palette, Full Drawer, Night Light	\$2,699	\$3,599
VM30H1D18PS	Essentials Palette, Plumbing Drawer, Night Light	\$2,699	\$3,599
VM30H1D18RN	Classic Palette, False Front	\$1,829	\$2,429
VM30H1D18TN	Classic Palette, Tip Out Drawer	\$2,879	\$3,829
VM30H1D18FN	Classic Palette, Full Drawer	\$2,879	\$3,829
VM30H1D18PN	Classic Palette, Plumbing Drawer	\$2,879	\$3,829
VM30H1D18RS	Classic Palette, False Front, Night Light	\$2,199	\$2,929
VM30H1D18TS	Classic Palette, Tip Out Drawer, Night Light	\$3,429	\$4,549
VM30H1D18FS	Classic Palette, Full Drawer, Night Light	\$3,429	\$4,549
VM30H1D18PS	Classic Palette, Plumbing Drawer, Night Light	\$3,429	\$4,549
VM30H1D18RN	Inspire Palette, False Front	\$2,199	\$2,929
VM30H1D18TN	Inspire Palette, Tip Out Drawer	\$3,479	\$4,629
VM30H1D18FN	Inspire Palette, Full Drawer	\$3,479	\$4,629
VM30H1D18PN	Inspire Palette, Plumbing Drawer	\$3,479	\$4,629
VM30H1D18RS	Inspire Palette, False Front, Night Light	\$2,599	\$3,449
VM30H1D18TS	Inspire Palette, Tip Out Drawer, Night Light	\$4,029	\$5,349
VM30H1D18FS	Inspire Palette, Full Drawer, Night Light	\$4,029	\$5,349
VM30H1D18PS	Inspire Palette, Plumbing Drawer, Night Light	\$4,029	\$5,349

GLASS COLOR OPTIONS

Select a glass color by inserting the color code into the model number (__):

11

21

Essentials Palette: Tinted Gray Mirror White Classic Palette: Matte Sand (21"

Matte Sand (21"D only) 16
Matte Slate (21"D only) 17
Matte White 26
Matte Gray 27
Matte Black 28

Inspire Palette:

Satin Bronze Satin White

UPGRADE OPTIONS

Night Light: Selectable Night Light (2700K/4000K) is preconfigured at 2700K and can be changed to 4000K at time of installation.

continued on next page »



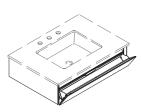
12

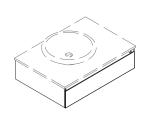
CRAFT SERIES

CARTESIAN® VANITIES

robern.com/cartesian







MODEL	DESCRIPTION / UPGRADE OPTIONS	PRICE USD	PRICE CAD
	30″W × 7-½″H × 21″D (30-⅓″W × 7-½″H × 21-¾″D)		
VM30H1D21RN	Essentials Palette, False Front	\$1,379	\$1,829
VM30H1D21TN	Essentials Palette, Tip Out Drawer	\$2,279	\$3,029
VM30H1D21FN	Essentials Palette, Full Drawer	\$2,279	\$3,029
VM30H1D21PN	Essentials Palette, Plumbing Drawer	\$2,279	\$3,029
VM30H1D21RS	Essentials Palette, False Front, Night Light	\$1,829	\$2,429
VM30H1D21TS	Essentials Palette, Tip Out Drawer, Night Light	\$2,699	\$3,599
VM30H1D21FS	Essentials Palette, Full Drawer, Night Light	\$2,699	\$3,599
VM30H1D21PS	Essentials Palette, Plumbing Drawer, Night Light	\$2,699	\$3,599
VM30H1D21RN	Classic Palette, False Front	\$1,829	\$2,429
VM30H1D21TN	Classic Palette, Tip Out Drawer	\$2,879	\$3,829
VM30H1D21FN	Classic Palette, Full Drawer	\$2,879	\$3,829
VM30H1D21PN	Classic Palette, Plumbing Drawer	\$2,879	\$3,829
VM30H1D21RS	Classic Palette, False Front, Night Light	\$2,199	\$2,929
VM30H1D21TS	Classic Palette, Tip Out Drawer, Night Light	\$3,429	\$4,549
VM30H1D21FS	Classic Palette, Full Drawer, Night Light	\$3,429	\$4,549
VM30H1D21PS	Classic Palette, Plumbing Drawer, Night Light	\$3,429	\$4,549
VM30H1D21RN	Inspire Palette, False Front	\$2,199	\$2,929
VM30H1D21TN	Inspire Palette, Tip Out Drawer	\$3,479	\$4,629
VM30H1D21FN	Inspire Palette, Full Drawer	\$3,479	\$4,629
VM30H1D21PN	Inspire Palette, Plumbing Drawer	\$3,479	\$4,629
VM30H1D21RS	Inspire Palette, False Front, Night Light	\$2,599	\$3,449
VM30H1D21TS	Inspire Palette, Tip Out Drawer, Night Light	\$4,029	\$5,349
VM30H1D21FS	Inspire Palette, Full Drawer, Night Light	\$4,029	\$5,349
VM30H1D21PS	Inspire Palette, Plumbing Drawer, Night Light	\$4,029	\$5,349

GLASS COLOR OPTIONS

Select a glass color by inserting the color code into the model number (__):

11

21

Essentials Palette: Tinted Gray Mirror White Matte Sand (21"D only) 16
Matte Slate (21"D only) 17
Matte White 26
Matte Gray 27
Matte Black 28
Inspire Palette:
Satin Bronze 12

Classic Palette:

Satin White

UPGRADE OPTIONS

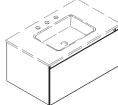
Night Light: Selectable Night Light (2700K/4000K) is preconfigured at 2700K and can be changed to 4000K at time of installation.

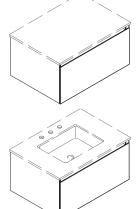
continued on next page »



robern.com/cartesian







MODEL	DESCRIPTION / UPGRADE OPTIONS	PRICE USD	PRICE CAD
	30"W × 15"H × 18"D (30-1/6"W × 15"H × 18-3/4"D)		
VM30H2D18FN	Essentials Palette, Full Drawer	\$2,549	\$3,399
VM30H2D18PN	Essentials Palette, Plumbing Drawer	\$2,549	\$3,399
VM30H2D18FS	Essentials Palette, Full Drawer, Night Light	\$3,129	\$4,149
VM30H2D18PS	Essentials Palette, Plumbing Drawer, Night Light	\$3,129	\$4,149
VM30H2D18FN	Classic Palette, Full Drawer	\$3,199	\$4,249
VM30H2D18PN	Classic Palette, Plumbing Drawer	\$3,199	\$4,249
VM30H2D18FS	Classic Palette, Full Drawer, Night Light	\$3,729	\$4,949
VM30H2D18PS	Classic Palette, Plumbing Drawer, Night Light	\$3,729	\$4,949
VM30H2D18FN	Inspire Palette, Full Drawer	\$3,799	\$5,049
VM30H2D18PN	Inspire Palette, Plumbing Drawer	\$3,799	\$5,049
VM30H2D18FS	Inspire Palette, Full Drawer, Night Light	\$4,349	\$5,779
VM30H2D18PS	Inspire Palette, Plumbing Drawer, Night Light	\$4,349	\$5,779
	30"W × 15"H × 21"D (30-1/8"W × 15"H × 21-3/4"D)		
VM30H2D21FN	Essentials Palette, Full Drawer	\$2,549	\$3,399
VM30H2D21PN	Essentials Palette, Plumbing Drawer	\$2,549	\$3,399
VM30H2D21FS	Essentials Palette, Full Drawer, Night Light	\$3,129	\$4,149
VM30H2D21PS	Essentials Palette, Plumbing Drawer, Night Light	\$3,129	\$4,149
VM30H2D21FN	Classic Palette, Full Drawer	\$3,199	\$4,249
VM30H2D21PN	Classic Palette, Plumbing Drawer	\$3,199	\$4,249
VM30H2D21FS	Classic Palette, Full Drawer, Night Light	\$3,729	\$4,949
VM30H2D21PS	Classic Palette, Plumbing Drawer, Night Light	\$3,729	\$4,949
VM30H2D21FN	Inspire Palette, Full Drawer	\$3,799	\$5,049
VM30H2D21PN	Inspire Palette, Plumbing Drawer	\$3,799	\$5,049
VM30H2D21FS	Inspire Palette, Full Drawer, Night Light	\$4,349	\$5,779
VM30H2D21PS	Inspire Palette, Plumbing Drawer, Night Light	\$4,349	\$5,779

GLASS COLOR OPTIONS

Select a glass color by inserting the color code into the model number (__):

Tinted Gray Mirror

Essentials Palette: 11 White 21

Classic Palette: Matte Sand (21"D only) 16 Matte Slate (21"D only) 17 Matte White 26 Matte Gray 27

Inspire Palette:

Matte Black

Satin Bronze Satin White

UPGRADE OPTIONS

Night Light: Selectable Night Light (2700K/4000K) is preconfigured at 2700K and can be changed to 4000K at time of installation.

continued on next page »



28

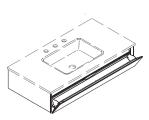
12

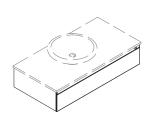
CRAFT SERIES

CARTESIAN® VANITIES

robern.com/cartesian







MODEL	DESCRIPTION / UPGRADE OPTIONS	PRICE USD	PRICE CAD
	36"W×7-½"H×18"D (36-¾"W×7-½"H×18-¾"D)		
VM36H1D18RN	Essentials Palette, False Front	\$1,829	\$2,429
VM36H1D18TN	Essentials Palette, Tip Out Drawer	\$3,029	\$4,029
VM36H1D18FN	Essentials Palette, Full Drawer	\$3,029	\$4,029
VM36H1D18PN	Essentials Palette, Plumbing Drawer	\$3,029	\$4,029
VM36H1D18RS	Essentials Palette, False Front, Night Light	\$2,199	\$2,929
VM36H1D18TS	Essentials Palette, Tip Out Drawer, Night Light	\$3,599	\$4,779
VM36H1D18FS	Essentials Palette, Full Drawer, Night Light	\$3,599	\$4,779
VM36H1D18PS	Essentials Palette, Plumbing Drawer, Night Light	\$3,599	\$4,779
VM36H1D18RN	Classic Palette, False Front	\$2,199	\$2,929
VM36H1D18TN	Classic Palette, Tip Out Drawer	\$3,599	\$4,779
VM36H1D18FN	Classic Palette, Full Drawer	\$3,599	\$4,779
VM36H1D18PN	Classic Palette, Plumbing Drawer	\$3,599	\$4,779
VM36H1D18RS	Classic Palette, False Front, Night Light	\$2,599	\$3,449
VM36H1D18TS	Classic Palette, Tip Out Drawer, Night Light	\$4,279	\$5,699
VM36H1D18FS	Classic Palette, Full Drawer, Night Light	\$4,279	\$5,699
VM36H1D18PS	Classic Palette, Plumbing Drawer, Night Light	\$4,279	\$5,699
VM36H1D18RN	Inspire Palette, False Front	\$2,599	\$3,449
VM36H1D18TN	Inspire Palette, Tip Out Drawer	\$4,279	\$5,699
VM36H1D18FN	Inspire Palette, Full Drawer	\$4,279	\$5,699
VM36H1D18PN	Inspire Palette, Plumbing Drawer	\$4,279	\$5,699
VM36H1D18RS	Inspire Palette, False Front, Night Light	\$3,029	\$4,029
VM36H1D18TS	Inspire Palette, Tip Out Drawer, Night Light	\$4,879	\$6,499
VM36H1D18FS	Inspire Palette, Full Drawer, Night Light	\$4,879	\$6,499
VM36H1D18PS	Inspire Palette, Plumbing Drawer, Night Light	\$4,879	\$6,499

GLASS COLOR OPTIONS

Select a glass color by inserting the color code into the model number (__):

11

21

Essentials Palette: Tinted Gray Mirror White Classic Palette:
Matte Sand (21"D only) 16
Matte Slate (21"D only) 17
Matte White 26
Matte Gray 27
Matte Black 28
Inspire Palette:
Satin Bronze 12

Satin White

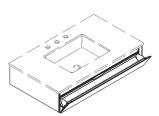
UPGRADE OPTIONS

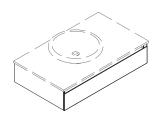
Night Light: Selectable Night Light (2700K/4000K) is preconfigured at 2700K and can be changed to 4000K at time of installation.

continued on next page »









MODEL	DESCRIPTION / UPGRADE OPTIONS	PRICE USD	PRICE CAD
	36"W×7-½"H×21"D (36-1/8"W×7-1/2"H×21-3/4"D)		
VM36H1D21RN	Essentials Palette, False Front	\$1,829	\$2,429
VM36H1D21TN	Essentials Palette, Tip Out Drawer	\$3,029	\$4,029
VM36H1D21FN	Essentials Palette, Full Drawer	\$3,029	\$4,029
VM36H1D21PN	Essentials Palette, Plumbing Drawer	\$3,029	\$4,029
VM36H1D21RS	Essentials Palette, False Front, Night Light	\$2,199	\$2,929
VM36H1D21TS	Essentials Palette, Tip Out Drawer, Night Light	\$3,599	\$4,779
VM36H1D21FS	Essentials Palette, Full Drawer, Night Light	\$3,599	\$4,779
VM36H1D21PS	Essentials Palette, Plumbing Drawer, Night Light	\$3,599	\$4,779
VM36H1D21RN	Classic Palette, False Front	\$2,199	\$2,929
VM36H1D21TN	Classic Palette, Tip Out Drawer	\$3,599	\$4,779
VM36H1D21FN	Classic Palette, Full Drawer	\$3,599	\$4,779
VM36H1D21PN	Classic Palette, Plumbing Drawer	\$3,599	\$4,779
VM36H1D21RS	Classic Palette, False Front, Night Light	\$2,599	\$3,449
VM36H1D21TS	Classic Palette, Tip Out Drawer, Night Light	\$4,279	\$5,699
VM36H1D21FS	Classic Palette, Full Drawer, Night Light	\$4,279	\$5,699
VM36H1D21PS	Classic Palette, Plumbing Drawer, Night Light	\$4,279	\$5,699
VM36H1D21RN	Inspire Palette, False Front	\$2,599	\$3,449
VM36H1D21TN	Inspire Palette, Tip Out Drawer	\$4,279	\$5,699
VM36H1D21FN	Inspire Palette, Full Drawer	\$4,279	\$5,699
VM36H1D21PN	Inspire Palette, Plumbing Drawer	\$4,279	\$5,699
VM36H1D21RS	Inspire Palette, False Front, Night Light	\$3,029	\$4,029
VM36H1D21TS	Inspire Palette, Tip Out Drawer, Night Light	\$4,879	\$6,499
VM36H1D21FS	Inspire Palette, Full Drawer, Night Light	\$4,879	\$6,499
VM36H1D21PS	Inspire Palette, Plumbing Drawer, Night Light	\$4,879	\$6,499

GLASS COLOR OPTIONS

Select a glass color by inserting the color code into the model number (__):

11

21

Essentials Palette: Tinted Gray Mirror White Classic Palette:

Matte Sand (21"D only) 16
Matte Slate (21"D only) 17
Matte White 26
Matte Gray 27
Matte Black 28

Inspire Palette:

Satin Bronze Satin White

UPGRADE OPTIONS

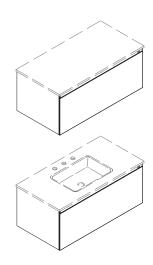
Night Light: Selectable Night Light (2700K/4000K) is preconfigured at 2700K and can be changed to 4000K at time of installation.

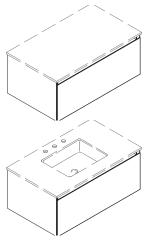
continued on next page »



12

robern.com/cartesian





MODEL	DESCRIPTION / UPGRADE OPTIONS	PRICE USD	PRICE CAD
	36″W × 15″H × 18″D (36-1/8″W × 15″H × 18-3/4″D)		
VM36H2D18FN	Essentials Palette, Full Drawer	\$3,379	\$4,499
VM36H2D18PN	Essentials Palette, Plumbing Drawer	\$3,379	\$4,499
VM36H2D18FS	Essentials Palette, Full Drawer, Night Light	\$3,949	\$5,249
VM36H2D18PS	Essentials Palette, Plumbing Drawer, Night Light	\$3,949	\$5,249
VM36H2D18FN	Classic Palette, Full Drawer	\$3,949	\$5,249
VM36H2D18PN	Classic Palette, Plumbing Drawer	\$3,949	\$5,249
VM36H2D18FS	Classic Palette, Full Drawer, Night Light	\$4,529	\$6,029
VM36H2D18PS	Classic Palette, Plumbing Drawer, Night Light	\$4,529	\$6,029
VM36H2D18FN	Inspire Palette, Full Drawer	\$4,529	\$6,029
VM36H2D18PN	Inspire Palette, Plumbing Drawer	\$4,529	\$6,029
VM36H2D18FS	Inspire Palette, Full Drawer, Night Light	\$5,149	\$6,849
VM36H2D18PS	Inspire Palette, Plumbing Drawer, Night Light	\$5,149	\$6,849
	36"W × 15"H × 21"D (36-1/8"W × 15"H × 21-3/4"D)		
VM36H2D21FN	Essentials Palette, Full Drawer	\$3,379	\$4,499
VM36H2D21PN	Essentials Palette, Plumbing Drawer	\$3,379	\$4,499
VM36H2D21FS	Essentials Palette, Full Drawer, Night Light	\$3,949	\$5,249
VM36H2D21PS	Essentials Palette, Plumbing Drawer, Night Light	\$3,949	\$5,249
VM36H2D21FN	Classic Palette, Full Drawer	\$3,949	\$5,249
VM36H2D21PN	Classic Palette, Plumbing Drawer	\$3,949	\$5,249
VM36H2D21FS	Classic Palette, Full Drawer, Night Light	\$4,529	\$6,029
VM36H2D21PS	Classic Palette, Plumbing Drawer, Night Light	\$4,529	\$6,029
VM36H2D21FN	Inspire Palette, Full Drawer	\$4,529	\$6,029
VM36H2D21PN	Inspire Palette, Plumbing Drawer	\$4,529	\$6,029
VM36H2D21FS	Inspire Palette, Full Drawer, Night Light	\$5,149	\$6,849
VM36H2D21PS	Inspire Palette, Plumbing Drawer, Night Light	\$5,149	\$6,849

GLASS COLOR OPTIONS

Select a glass color by inserting the color code into the model number (__):

11

21

Essentials Palette: Tinted Gray Mirror White

Matte Sand (21"D only) 16 Matte Slate (21"D only) 17 Matte White 26 Matte Gray 27 Matte Black 28 Inspire Palette: Satin Bronze 12

Classic Palette:

Satin White

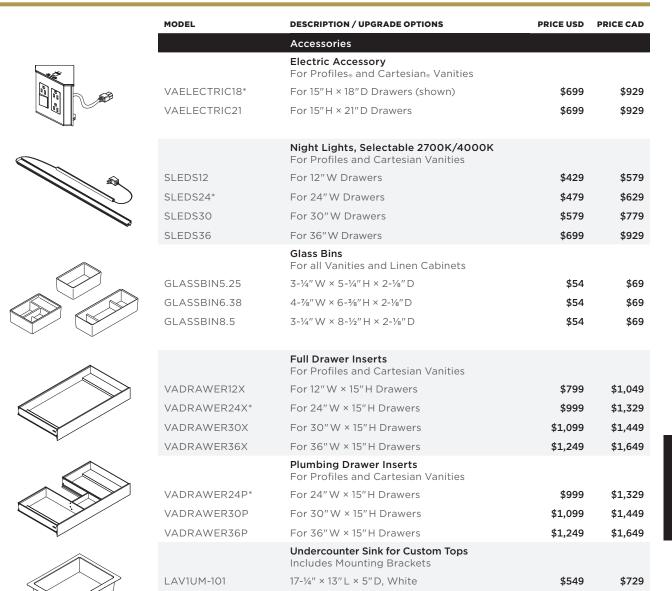
UPGRADE OPTIONS

Night Light: Selectable Night Light (2700K/4000K) is preconfigured at 2700K and can be changed to 4000K at time of installation.

continued on next page »



robern.com/cartesian







VANITIES



CARTESIAN® VANITIES

robern.com/cartesian

	MODEL	DESCRIPTION / UPGRADE OPTIONS	PRICE USD	PRICE CAD
		Installation Kits		
		Single Side Kits For Profiles and Cartesian Vanities		
	VM1SKH1D18	For $7-\frac{1}{2}$ " H × 18" D Vanities, Essentials Palette	\$329	\$429
_	VM1SKH1D18	For 7-½" H × 18" D Vanities, Classic Palette	\$429	\$579
	VM1SKH1D18	For 7-1/2" H × 18" D Vanities, Inspire Palette	\$479	\$629
	VM1SKH1D21	For 7-1/2" H × 21" D Vanities, Essentials Palette	\$329	\$429
7	VM1SKH1D21	For 7-1/2" H × 21" D Vanities, Classic Palette	\$429	\$579
	VM1SKH1D21	For 7-1/2" H × 21" D Vanities, Inspire Palette	\$479	\$629
	VM1SKH2D18	For 15" H × 18" D Vanities, Essentials Palette	\$429	\$579
	VM1SKH2D18	For 15" H × 18" D Vanities, Classic Palette	\$479	\$629
	VM1SKH2D18	For 15" H × 18" D Vanities, Inspire Palette	\$629	\$829
	VM1SKH2D21	For 15" H × 21" D Vanities, Essentials Palette	\$429	\$579
	VM1SKH2D21	For 15" H × 21" D Vanities, Classic Palette	\$479	\$629
	VM1SKH2D21	For 15" H × 21" D Vanities, Inspire Palette	\$629	\$829
	VM1SKH3D18	For 22-1/2" H × 18" D Vanities, Essentials Palette	\$479	\$629
	VM1SKH3D18	For 22-1/2" H × 18" D Vanities, Classic Palette	\$629	\$829
	VM1SKH3D18	For 22-1/2" H × 18" D Vanities, Inspire Palette	\$699	\$929
	VM1SKH3D21	For 22-1/2" H × 21" D Vanities, Essentials Palette	\$479	\$629
	VM1SKH3D21	For 22-1/2" H × 21" D Vanities, Classic Palette	\$629	\$829
	VM1SKH3D21	For 22-1/2" H × 21" D Vanities, Inspire Palette	\$699	\$929
	VM1SKH4D18	For 30" H × 18" D Vanities, Essentials Palette	\$629	\$829
	VM1SKH4D18	For 30" H × 18" D Vanities, Classic Palette	\$699	\$929
	VM1SKH4D18	For 30"H × 18"D Vanities, Inspire Palette	\$799	\$1,049
	VM1SKH4D21	For 30" H × 21" D Vanities, Essentials Palette	\$629	\$829
	VM1SKH4D21	For 30" H × 21" D Vanities, Classic Palette	\$699	\$929
\	VM1SKH4D21	For 30" H × 21" D Vanities, Inspire Palette	\$799	\$1,049

GLASS COLOR OPTIONS

Select a glass color by inserting the color code into the model number (__):

Essentials Palette:

Tinted Gray Mirror 11 White 21

Classic Palette:

Matte Sand (21"D only) 16 Matte Slate (21"D only) 17 Matte White 26 Matte Gray 27 Matte Black 28 Inspire Palette:

Satin Bronze 12 Satin White 19



MAGNIFICATION

robern.com/cartesian

CARTESIAN® VANITIES

	MODEL	DESCRIPTION / UPGRADE OPTIONS	PRICE USD	PRICE CAD
		Installation Kits		
		Pair of Side Kits For Profiles _® and Cartesian _® Vanities		
	VM2SKH1D18	For 7-1/2" H × 18" D Vanities, Essentials Palette	\$479	\$629
_	VM2SKH1D18	For $7-\frac{1}{2}$ " H × 18" D Vanities, Classic Palette	\$699	\$929
	VM2SKH1D18	For 7-1/2" H × 18" D Vanities, Inspire Palette	\$879	\$1,179
	VM2SKH1D21	For 7-1/2" H × 21" D Vanities, Essentials Palette	\$479	\$629
4	VM2SKH1D21	For 7-1/2" H × 21" D Vanities, Classic Palette	\$699	\$929
	VM2SKH1D21	For 7-½" H × 21" D Vanities, Inspire Palette	\$879	\$1,179
	VM2SKH2D18	For 15" H × 18" D Vanities, Essentials Palette	\$629	\$829
	VM2SKH2D18	For 15" H × 18" D Vanities, Classic Palette	\$799	\$1,049
	VM2SKH2D18	For 15" H × 18" D Vanities, Inspire Palette	\$999	\$1,329
	VM2SKH2D21	For 15" H × 21" D Vanities, Essentials Palette	\$629	\$829
	VM2SKH2D21	For 15" H × 21" D Vanities, Classic Palette	\$799	\$1,049
	VM2SKH2D21	For 15" H × 21" D Vanities, Inspire Palette	\$999	\$1,329
	VM2SKH3D18	For 22-1/2" H × 18" D Vanities, Essentials Palette	\$879	\$1,179
	VM2SKH3D18	For 22-1/2" H × 18" D Vanities, Classic Palette	\$1,049	\$1,399
	VM2SKH3D18	For 22-1/2" H × 18" D Vanities, Inspire Palette	\$1,249	\$1,649
	VM2SKH3D21	For 22-½" H × 21" D Vanities, Essentials Palette	\$879	\$1,179
	VM2SKH3D21	For 22-½" H × 21" D Vanities, Classic Palette	\$1,049	\$1,399
7	VM2SKH3D21	For 22-½" H × 21" D Vanities, Inspire Palette	\$1,249	\$1,649
	VM2SKH4D18	For 30" H × 18" D Vanities, Essentials Palette	\$1,049	\$1,399
	VM2SKH4D18	For 30" H × 18" D Vanities, Classic Palette	\$1,249	\$1,649
	VM2SKH4D18	For 30" H × 18" D Vanities, Inspire Palette	\$1,379	\$1,829
	VM2SKH4D21	For 30" H × 21" D Vanities, Essentials Palette	\$1,049	\$1,399
	VM2SKH4D21	For 30" H x 21" D Vanities, Classic Palette	\$1,249	\$1,649
	VM2SKH4D21	For 30" H x 21" D Vanities, Inspire Palette	\$1,379	\$1,829

GLASS COLOR OPTIONS

Select a glass color by inserting the color code into the model number (__):

Essentials Palette:

Tinted Gray Mirror 11 White 21

Classic Palette:

Satin White

Matte Sand (21"D only) 16
Matte Slate (21"D only) 17
Matte White 26
Matte Gray 27
Matte Black 28
Inspire Palette:
Satin Bronze 12

continued on next page »



MIRRORS

CARTESIAN® VANITIES

robern.com/cartesian

ITH1 ITH2 ITH3 ITH4	Installation Kits Ganging Kits For Profiles and Cartesian® Vanities For 7-½" H Vanities For 15" H Vanities For 22-½" H Vanities For 30" H Vanities	\$149 \$149 \$329 \$329	\$199 \$199 \$429 \$429
ITH2 ITH3	For Profiles and Cartesian® Vanities For 7-½" H Vanities For 15" H Vanities For 22-½" H Vanities	\$149 \$329	\$199 \$429
ITH2 ITH3	For 15" H Vanities For 22-½" H Vanities	\$149 \$329	\$199 \$429
ITH3	For 22-½"H Vanities	\$329	\$429
		·	
ITH4	For 30" H Vanities	\$329	\$429
	Alcove Kits For Profiles and Cartesian Vanities		
ITH1	For 7-½" H Vanities	\$149	\$199
ITH2	For 15" H Vanities	\$149	\$199
ITH3	For 22-1/2" H Vanities	\$329	\$429
ITH4	For 30" H Vanities	\$329	\$429
	ITH2 ITH3	For Profiles and Cartesian Vanities ITH1 For 7-½" H Vanities ITH2 For 15" H Vanities ITH3 For 22-½" H Vanities	For Profiles and Cartesian Vanities ITH1 For 7-½" H Vanities \$149 ITH2 For 15" H Vanities \$149 ITH3 For 22-½" H Vanities \$329





VANITY TOPS



ELIMINATE THE GUESSWORK WHEN IT COMES TO PAIRING YOUR VANITY AND TOP. ROBERN'S EXPANDED VANITY TOP PROGRAM OFFERS A FULL RANGE OF PRECUT SIZES, MATERIALS, AND COLORS TO MEET THE NEEDS OF ANY SPACE WITH A PRE-CURATED SOLUTION.



Scan here to see the full Vanity Tops collection

DIMENSIONS & WEIGHT

Width:

- 13" (330 mm)
- 25" (635 mm)
- 31" (787 mm)
- 37" (940 mm)
- 43" (1092 mm)
- 49" (1245 mm)
- 61" (1549 mm)
- 73" (1854 mm)

Depth: 19" (483 mm), 22" (559 mm)

Thickness: 19/32" (15 mm) - glass; 3/4" (20 mm) - engineered stone

CONFIGURABLE OPTIONS

Vanity Styles: dry top, center sink, left offset sink, right offset sink, double sink

Color Options: quartz white, white zeus extreme, lyra, stone gray, lava black

Faucet Drillings: single or three

hole 8" widespread

FEATURES & BENEFITS

A one-stop shop experience that streamlines your selection process Stunning glass top features rectangular integrated sink, without overflow, available in White

Striking engineered stone tops feature a white rectangular sink, with overflow, available in White Zeus Extreme, Quartz White (White Storm), Lyra, Stone Gray (Expo Grey) and Lava Black (Tebas Black)

INSTALLATION

Includes installation hardware and a sink

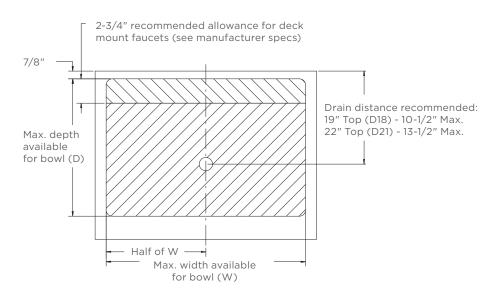


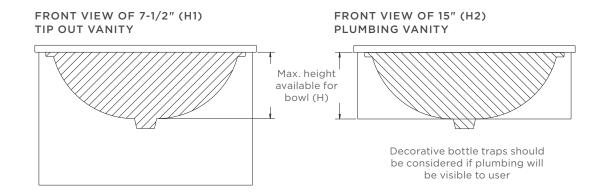
6

CARTESIAN & PROFILES VANITIES UNDERMOUNT BOWL SPACE AVAILABILITY

MODEL	WIDTH (W)	DEPTH (D)	HEIGHT (H)			
7-1/2" (H1) Tip Out - Maximum Dimensions						
VM or VP24H1D18T	22-1/2"	13-1/2"	7-1/2"			
VM or VP30H1D18T	28-1/2"	13-1/2"	7-1/2"			
VM or VP36H1D18T	34-1/2"	13-1/2"	7-1/2"			
VM or VP24H1D21T	22-1/2"	16-1/2"	7-1/2"			
VM or VP30H1D21T	28-1/2"	16-1/2"	7-1/2"			
VM or VP36H1D21T	34-1/2"	16-1/2"	7-1/2"			
15" (H2) Plumbing - Maximum Dimensions						
VM or VP24H2D18P	22-1/2"	15-1/2"	7-1/2"			
VM or VP30H2D18P	28-1/2"	15-1/2"	7-1/2"			
VM or VP36H2D18P	34-1/2"	15-1/2"	7-1/2"			
VM or VP24H2D21P	22-1/2"	18-1/2"	7-1/2"			
VM or VP30H2D21P	28-1/2"	18-1/2"	7-1/2"			
VM or VP36H2D21P	34-1/2"	18-1/2"	7-1/2"			

TOP DOWN VIEW OF VANITY TOP







VANITY TOPS robern.com/vanity-tops

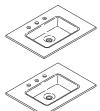
	MODEL	DESCRIPTION / UPGRADE OPTIONS	PRICE USD	PRICE CAD
	No Sink	13"W × 19"D × ¾" Thick		
	TE13G90	Lava Black, Dry Top	\$1,099	\$1,449
	TE13G91	Stone Gray, Dry Top	\$1,099	\$1,449
	TE13G92	Quartz White, Dry Top	\$1,279	\$1,699
Ť	TE13G93	White Zeus Extreme, Dry Top	\$1,679	\$2,229
	TE13G94	Lyra, Dry Top	\$1,679	\$2,229
	No Sink	13"W × 22"D × ¾" Thick		
	TF13G90	Lava Black, Dry Top	\$1,099	\$1,449
	TF13G91	Stone Gray, Dry Top	\$1,099	\$1,449
	TF13G92	Quartz White, Dry Top	\$1,279	\$1,699
•	TF13G93	White Zeus Extreme, Dry Top	\$1,679	\$2,229
	TF13G94	Lyra, Dry Top	\$1,679	\$2,229
	Center Sink	25" W × 19" D × 19/32" Thick		
	TC25UCN21-1*	White Glass, Single-Hole	\$1,479	\$1,979
	TC25UCN21-8	White Glass, Three-Hole	\$1,479	\$1,979
	Center Sink	25" W × 22" D × 19/32" Thick		
	TS25UCN21-1*	White Glass, Single-Hole	\$1,479	\$1,979
	TS25UCN21-8	White Glass, Three-Hole	\$1,479	\$1,979
	Center Sink	25" W × 22" D × 3/4" Thick		
	TF25UCO90-1	Lava Black, Single-Hole	\$1,879	\$2,499
	TF25UCO90-8*	Lava Black, Three-Hole	\$1,879	\$2,499
	TF25UCO91-1	Stone Gray, Single-Hole	\$1,879	\$2,499
	TF25UCO91-8	Stone Gray, Three-Hole	\$1,879	\$2,499
	TF25UCO92-1	Quartz White, Single-Hole	\$1,999	\$2,649
	TF25UCO92-8	Quartz White, Three-Hole	\$1,999	\$2,649
	TF25UCO93-1	White Zeus Extreme, Single-Hole	\$2,399	\$3,199
	TF25UCO93-8	White Zeus Extreme, Three-Hole	\$2,399	\$3,199
	TF25UCO94-1	Lyra, Single-Hole	\$2,399	\$3,199
	TF25UCO94-8	Lyra, Three-Hole	\$2,399	\$3,199
	No Sink	25" W × 19" D × ¾" Thick		
^	TE25G90	Lava Black, Dry Top	\$1,429	\$1,899
	TE25G91	Stone Gray, Dry Top	\$1,429	\$1,899
	TE25G92	Quartz White, Dry Top	\$1,579	\$2,099
	TE25G93	White Zeus Extreme, Dry Top	\$1,999	\$2,649
	TE25G94	Lyra, Dry Top	\$1,999	\$2,649
	No Sink	25"W × 22"D × ¾" Thick		
^	TF25G90	Lava Black, Dry Top	\$1,429	\$1,899
	TF25G91	Stone Gray, Dry Top	\$1,429	\$1,899
	TF25G92	Quartz White, Dry Top	\$1,579	\$2,099
	TF25G93	White Zeus Extreme, Dry Top	\$1,999	\$2,649
	TF25G94	Lyra, Dry Top	\$1,999	\$2,649

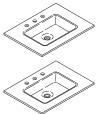
continued on next page »





VANITY TOPS robern.com/vanity-tops















MODEL	DESCRIPTION / UPGRADE OPTIONS	PRICE USD	PRICE CAD
Center Sink	31" W × 19" D × ¹⁹ / ₃₂ " Thick		
TC31UCN21-1	White Glass, Single-Hole	\$1,649	\$2,199
TC31UCN21-8*	White Glass, Three-Hole	\$1,649	\$2,199
Center Sink	31"W × 22"D × ¹⁹ / ₃₂ "Thick		
TS31UCN21-1	White Glass, Single-Hole	\$1,649	\$2,199
TS31UCN21-8*	White Glass, Three-Hole	\$1,649	\$2,199
Center Sink	31" W × 22" D × ¾" Thick		
TF31UCO90-1*	Lava Black, Single-Hole	\$1,999	\$2,649
TF31UCO90-8	Lava Black, Three-Hole	\$1,999	\$2,649
TF31UCO91-1	Stone Gray, Single-Hole	\$1,999	\$2,649
TF31UCO91-8	Stone Gray, Three-Hole	\$1,999	\$2,649
TF31UCO92-1	Quartz White, Single-Hole	\$2,099	\$2,799
TF31UCO92-8	Quartz White, Three-Hole	\$2,099	\$2,799
TF31UCO93-1	White Zeus Extreme, Single-Hole	\$2,549	\$3,399
TF31UCO93-8	White Zeus Extreme, Three-Hole	\$2,549	\$3,399
TF31UCO94-1	Lyra, Single-Hole	\$2,549	\$3,399
TF31UCO94-8	Lyra, Three-Hole	\$2,549	\$3,399
No Sink	31" W × 19" D × 3/4" Thick		
TE31G90	Lava Black, Dry Top	\$1,579	\$2,099
TE31G91	Stone Gray, Dry Top	\$1,579	\$2,099
TE31G92	Quartz White, Dry Top	\$1,679	\$2,229
TE31G93	White Zeus Extreme, Dry Top	\$2,099	\$2,799
TE31G94	Lyra, Dry Top	\$2,099	\$2,799
No Sink	31" W × 22" D × ¾" Thick		
TF31G90	Lava Black, Dry Top	\$1,529	\$2,099
TF31G91	Stone Gray, Dry Top	\$1,529	\$2,099
TF31G92	Quartz White, Dry Top	\$1,629	\$2,229
TF31G93	White Zeus Extreme, Dry Top	\$2,049	\$2,799
TF31G94	Lyra, Dry Top	\$2,049	\$2,799
Center Sink	37" W × 19" D × 19/32" Thick		
TC37UCN21-1*	White Glass, Single Hole	\$1,999	\$2,649
TC37UCN21-8	White Glass, Three Hole	\$1,999	\$2,649
Center Sink	37" W × 22" D × ¾" Thick		
TF37UCO90-1	Lava Black, Single-Hole	\$2,099	\$2,799
TF37UCO90-8*	Lava Black, Three-Hole	\$2,099	\$2,799
TF37UCO91-1	Stone Gray, Single-Hole	\$2,099	\$2,799
TF37UCO91-8	Stone Gray, Three-Hole	\$2,099	\$2,799
TF37UCO92-1	Quartz White, Single-Hole	\$2,279	\$3,029
TF37UCO92-8	Quartz White, Three-Hole	\$2,279	\$3,029
TF37UCO93-1	White Zeus Extreme, Single-Hole	\$2,679	\$3,549
TF37UCO93-8	White Zeus Extreme, Three-Hole	\$2,679	\$3,549
TF37UCO94-1	Lyra, Single-Hole	\$2,679	\$3,549
TF37UCO94-8	Lyra, Three-Hole	\$2,679	\$3,549

continued on next page »



VANITY TOPS robern.com/vanity-tops

	MODEL	DESCRIPTION / UPGRADE OPTIONS	PRICE USD	PRICE CAD
	Left Sink	37"W × 22"D × ¾" Thick, 24"+12"W Vanity		
	TF37ULO90-1*	Lava Black, Single-Hole	\$2,099	\$2,799
	TF37ULO90-8	Lava Black, Three-Hole	\$2,099	\$2,799
_	TF37ULO91-1	Stone Gray, Single-Hole	\$2,099	\$2,799
	TF37ULO91-8	Stone Gray, Three-Hole	\$2,099	\$2,799
	TF37ULO92-1	Quartz White, Single-Hole	\$2,279	\$3,029
	TF37ULO92-8	Quartz White, Three-Hole	\$2,279	\$3,029
	TF37ULO93-1	White Zeus Extreme, Single-Hole	\$2,679	\$3,549
	TF37ULO93-8	White Zeus Extreme, Three-Hole	\$2,679	\$3,549
	TF37ULO94-1	Lyra, Single-Hole	\$2,679	\$3,549
	TF37ULO94-8	Lyra, Three-Hole	\$2,679	\$3,549
	Right Sink	37" W × 22" D × 3/4" Thick, 12" + 24" W Vanity		
	TF37URO90-1	Lava Black, Single-Hole	\$2,099	\$2,799
	TF37URO90-8*	Lava Black, Three-Hole	\$2,099	\$2,799
	TF37URO91-1	Stone Gray, Single-Hole	\$2,099	\$2,799
	TF37URO91-8	Stone Gray, Three-Hole	\$2,099	\$2,799
	TF37URO92-1	Quartz White, Single-Hole	\$2,279	\$3,029
	TF37URO92-8	Quartz White, Three-Hole	\$2,279	\$3,029
	TF37URO93-1	White Zeus Extreme, Single-Hole	\$2,679	\$3,549
	TF37URO93-8	White Zeus Extreme, Three-Hole	\$2,679	\$3,549
	TF37URO94-1	Lyra, Single-Hole	\$2,679	\$3,549
	TF37URO94-8	Lyra, Three-Hole	\$2,679	\$3,549
	No Sink	37" W × 19" D × 3/4" Thick		
	TE37G90	Lava Black, Dry Top	\$1,679	\$2,229
	TE37G91	Stone Gray, Dry Top	\$1,679	\$2,229
	TE37G92	Quartz White, Dry Top	\$1,879	\$2,499
	TE37G93	White Zeus Extreme, Dry Top	\$2,279	\$3,029
	TE37G94	Lyra, Dry Top	\$2,279	\$3,029
	No Sink	37" W × 22" D × 3/4" Thick		
	TF37G90	Lava Black, Dry Top	\$1,679	\$2,229
	TF37G91	Stone Gray, Dry Top	\$1,679	\$2,229
	TF37G92	Quartz White, Dry Top	\$1,879	\$2,499
	TF37G93	White Zeus Extreme, Dry Top	\$2,279	\$3,029
	TF37G94	Lyra, Dry Top	\$2,279	\$3,029





MODEL



PRICE USD PRICE CAD

VANITY TOPS robern.com/vanity-tops

DESCRIPTION / UPGRADE OPTIONS



MODEL	DESCRIPTION / OPGRADE OPTIONS	PRICE USD	PRICE CAD
Left Sink	43"W × 22"D × ¾" Thick, 30"+12"W Vanity		
TF43ULO90-1*	Lava Black, Single-Hole	\$2,399	\$3,199
TF43ULO90-8	Lava Black, Three-Hole	\$2,399	\$3,199
TF43ULO91-1	Stone Gray, Single-Hole	\$2,399	\$3,199
TF43ULO91-8	Stone Gray, Three-Hole	\$2,399	\$3,199
TF43ULO92-1	Quartz White, Single-Hole	\$2,549	\$3,399
TF43ULO92-8	Quartz White, Three-Hole	\$2,549	\$3,399
TF43ULO93-1	White Zeus Extreme, Single-Hole	\$2,979	\$3,949
TF43ULO93-8	White Zeus Extreme, Three-Hole	\$2,979	\$3,949
TF43ULO94-1	Lyra, Single-Hole	\$2,979	\$3,949
TF43ULO94-8	Lyra, Three-Hole	\$2,979	\$3,949
Right Sink	43"W × 22"D × 3/4" Thick, 12"+30"W Vanity		
TF43URO90-1	Lava Black, Single-Hole	\$2,399	\$3,199
TF43URO90-8*	Lava Black, Three-Hole	\$2,399	\$3,199
TF43URO91-1	Stone Gray, Single-Hole	\$2,399	\$3,199
TF43URO91-8	Stone Gray, Three-Hole	\$2,399	\$3,199
TF43URO92-1	Quartz White, Single-Hole	\$2,549	\$3,399
TF43URO92-8	Quartz White, Three-Hole	\$2,549	\$3,399
TF43URO93-1	White Zeus Extreme, Single-Hole	\$2,979	\$3,949
TF43URO93-8	White Zeus Extreme, Three-Hole	\$2,979	\$3,949
TF43URO94-1	Lyra, Single-Hole	\$2,979	\$3,949
TF43URO94-8	Lyra, Three-Hole	\$2,979	\$3,949
No Sink	43" W × 19" D × 3/4" Thick		
TE43G90	Lava Black, Dry Top	\$1,999	\$2,649
TE43G91	Stone Gray, Dry Top	\$1,999	\$2,649
TE43G92	Quartz White, Dry Top	\$2,099	\$2,799
TE43G93	White Zeus Extreme, Dry Top	\$2,549	\$3,399
TE43G94	Lyra, Dry Top	\$2,549	\$3,399
No Sink	43"W × 22"D × 3/4" Thick		
TF43G90	Lava Black, Dry Top	\$1,999	\$2,649
TF43G91	Stone Gray, Dry Top	\$1,999	\$2,649
TF43G92	Quartz White, Dry Top	\$2,099	\$2,799
TF43G93	White Zeus Extreme, Dry Top	\$2,549	\$3,399
TF43G94	Lyra, Dry Top	\$2,549	\$3,399







VANITY TOPS robern.com/vanity-tops

	MODEL	DESCRIPTION / UPGRADE OPTIONS	PRICE USD	PRICE CAD
	Center Sink	49"W × 22"D × ¾" Thick, 12"+24"+12"W Vanity		
	TF49UCO90-1*	Lava Black, Single-Hole	\$2,549	\$3,399
	TF49UCO90-8	Lava Black, Three-Hole	\$2,549	\$3,399
	TF49UCO91-1	Stone Gray, Single-Hole	\$2,549	\$3,399
	TF49UCO91-8	Stone Gray, Three-Hole	\$2,549	\$3,399
	TF49UCO92-1	Quartz White, Single-Hole	\$2,679	\$3,549
	TF49UCO92-8	Quartz White, Three-Hole	\$2,679	\$3,549
~	TF49UCO93-1	White Zeus Extreme, Single-Hole	\$3,249	\$4,329
	TF49UCO93-8	White Zeus Extreme, Three-Hole	\$3,249	\$4,329
	TF49UCO94-1	Lyra, Single-Hole	\$3,249	\$4,329
	TF49UCO94-8	Lyra, Three-Hole	\$3,249	\$4,329
	Left Sink	49"W × 22"D × 3/4" Thick, 36"+12"W Vanity		
	TF49ULO90-1	Lava Black, Single-Hole	\$2,479	\$3,399
	TF49ULO90-8*	Lava Black, Three-Hole	\$2,479	\$3,399
	TF49ULO91-1	Stone Gray, Single-Hole	\$2,479	\$3,399
	TF49ULO91-8	Stone Gray, Three-Hole	\$2,479	\$3,399
	TF49ULO92-1	Quartz White, Single-Hole	\$2,599	\$3,549
	TF49ULO92-8	Quartz White, Three-Hole	\$2,599	\$3,549
*	TF49ULO93-1	White Zeus Extreme, Single-Hole	\$3,149	\$4,299
	TF49ULO93-8	White Zeus Extreme, Three-Hole	\$3,149	\$4,299
	TF49ULO94-1	Lyra, Single-Hole	\$3,149	\$4,299
	TF49ULO94-8	Lyra, Three-Hole	\$3,149	\$4,299
	Right Sink	49"W × 22"D × 3/4" Thick, 12" + 36" W Vanity		
	TF49URO90-1*	Lava Black, Single-Hole	\$2,549	\$3,399
	TF49URO90-8	Lava Black, Three-Hole	\$2,549	\$3,399
	TF49URO91-1	Stone Gray, Single-Hole	\$2,549	\$3,399
	TF49URO91-8	Stone Gray, Three-Hole	\$2,549	\$3,399
	TF49URO92-1	Quartz White, Single-Hole	\$2,679	\$3,549
	TF49URO92-8	Quartz White, Three-Hole	\$2,679	\$3,549
	TF49URO93-1	White Zeus Extreme, Single-Hole	\$3,249	\$4,329
	TF49URO93-8	White Zeus Extreme, Three-Hole	\$3,249	\$4,329
	TF49URO94-1	Lyra, Single-Hole	\$3,249	\$4,329
	TF49URO94-8	Lyra, Three-Hole	\$3,249	\$4,329
	Double Sink	49"W × 22"D × ¾" Thick, 24"+24"W Vanity		
	TF49UDO90-1D1*	Lava Black, Single-Hole	\$3,249	\$4,329
	TF49UDO90-8D1	Lava Black, Three-Hole	\$3,249	\$4,329
	TF49UDO91-1D1	Stone Gray, Single-Hole	\$3,249	\$4,329
	TF49UDO91-8D1	Stone Gray, Three-Hole	\$3,249	\$4,329
	TF49UDO92-1D1	Quartz White, Single-Hole	\$3,299	\$4,379
	TF49UDO92-8D1	Quartz White, Three-Hole	\$3,299	\$4,379
	TF49UDO93-1D1	White Zeus Extreme, Single-Hole	\$3,949	\$5,249
	TF49UDO93-8D1	White Zeus Extreme, Three-Hole	\$3,949	\$5,249

Lyra, Single-Hole

Lyra, Three-Hole

continued on next page »

\$5,249

\$5,249

\$3,949

\$3,949

TF49UDO94-1D1

TF49UDO94-8D1



^{*} shown

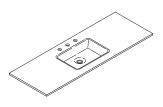


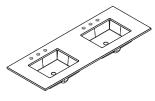
VANITY TOPS robern.com/vanity-tops











MODEL	DESCRIPTION / UPGRADE OPTIONS	PRICE USD	PRICE CAD
No Sink	49"W × 19"D × ¾" Thick		
TE49G90	Lava Black, Dry Top	\$2,099	\$2,799
TE49G91	Stone Gray, Dry Top	\$2,099	\$2,799
TE49G92	Quartz White, Dry Top	\$2,279	\$3,029
TE49G93	White Zeus Extreme, Dry Top	\$2,849	\$3,799
TE49G94	Lyra, Dry Top	\$2,849	\$3,799
No Sink	49"W × 22"D × 3/4" Thick		
TF49G90	Lava Black, Dry Top	\$2,099	\$2,799
TF49G91	Stone Gray, Dry Top	\$2,099	\$2,799
TF49G92	Quartz White, Dry Top	\$2,279	\$3,029
TF49G93	White Zeus Extreme, Dry Top	\$2,849	\$3,799
TF49G94	Lyra, Dry Top	\$2,849	\$3,799
Center Sink	61"W × 22"D × ¾" Thick, 12"+36"+12"W Vanity		
TF61UCO90-1	Lava Black, Single-Hole	\$2,849	\$3,799
TF61UCO90-8*	Lava Black, Three-Hole	\$2,849	\$3,799
TF61UCO91-1	Stone Gray, Single-Hole	\$2,849	\$3,799
TF61UCO91-8	Stone Gray, Three-Hole	\$2,849	\$3,799
TF61UCO92-1	Quartz White, Single-Hole	\$2,979	\$3,949
TF61UCO92-8	Quartz White, Three-Hole	\$2,979	\$3,949
TF61UCO93-1	White Zeus Extreme, Single-Hole	\$3,299	\$4,379
TF61UCO93-8	White Zeus Extreme, Three-Hole	\$3,299	\$4,379
TF61UCO94-1	Lyra, Single-Hole	\$3,299	\$4,379
TF61UCO94-8	Lyra, Three-Hole	\$3,299	\$4,379
Double Sink	61" W × 22" D × 3/4" Thick, 30" + 30" W Vanity		
TF61UDO90-1D2	Lava Black, Single-Hole	\$3,299	\$4,379
TF61UDO90-8D2*	Lava Black, Three-Hole	\$3,299	\$4,379
TF61UDO91-1D2	Stone Gray, Single-Hole	\$3,299	\$4,379
TF61UDO91-8D2	Stone Gray, Three-Hole	\$3,299	\$4,379
TF61UDO92-1D2	Quartz White, Single-Hole	\$3,679	\$4,899
TF61UDO92-8D2	Quartz White, Three-Hole	\$3,679	\$4,899
TF61UDO93-1D2	White Zeus Extreme, Single-Hole	\$4,229	\$5,629
TF61UDO93-8D2	White Zeus Extreme, Three-Hole	\$4,229	\$5,629
TF61UDO94-1D2	Lyra, Single-Hole	\$4,229	\$5,629
TF61UDO94-8D2	Lyra, Three-Hole	\$4,229	\$5,629



continued on next page »



VANITY TOPS robern.com/vanity-tops

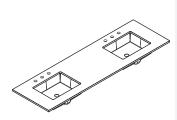
TF61UD090-8D4* TF61UD091-ID4 Stone Gray, Single-Hole \$3,299 \$4,3* TF61UD091-BD4 Stone Gray, Three-Hole \$3,299 \$4,3* TF61UD092-BD4 Stone Gray, Three-Hole \$3,299 \$4,3* TF61UD092-BD4 Stone Gray, Three-Hole \$3,679 \$4,8* TF61UD092-BD4 Quartz White, Single-Hole \$3,679 \$4,8* TF61UD093-ID4 White Zeus Extreme, Single-Hole \$4,229 \$5,6* TF61UD093-BD4 White Zeus Extreme, Three-Hole \$4,229 \$5,6* TF61UD094-ID4 Lyra, Single-Hole \$4,229 \$5,6* TF61UD094-BD4 Lyra, Single-Hole \$4,229 \$5,6* TF61UD094-BD4 Lyra, Three-Hole \$4,229 \$5,6* TF61UD094-BD4 Lyra, Three-Hole \$4,229 \$5,6* TF61G90 Lava Black, Dry Top \$2,399 \$3,1* TE61G91 Stone Gray, Dry Top \$3,129 \$4,1* TF61G92 Quartz White, Dry Top \$3,129 \$4,1* TF61G94 Lyra, Dry Top \$3,129 \$4,1* TF61G95 TF61G91 Stone Gray, Dry Top \$3,299 \$3,3* TF61G94 Lyra, Dry Top \$3,129 \$4,1* TF61G94 Lyra, Dry Top \$3,129 \$4,1* TF61G95 TF61G94 Lyra, Dry Top \$3,129 \$4,1* TF61G94 Lyra, Dry Top \$3,129 \$4,1* TF61G95 TF61G94 Lyra, Dry Top \$3,129 \$4,1* TF61G95 TF61G95 TF73UD090-ID3 Lava Black, Single-Hole \$3,949 \$5,2* TF73UD091-BD3 Stone Gray, Three-Hole \$3,949 \$5,2* TF73UD091-BD3 Quartz White, Single-Hole \$3,949 \$5,2* TF73UD091-BD3 Quartz White, Three-Hole \$4,079 \$5,4* TF73UD093-BD3 White Zeus Extreme, Single-Hole \$4,079 \$5,4* TF73UD093-BD3 White Zeus Extreme, Three-Hole \$4,079 \$5,4* TF73U		MODEL	DESCRIPTION / UPGRADE OPTIONS	PRICE USD	PRICE CAD
TF61UD090-8D4* Lava Black, Three-Hole \$3,299 \$4,3; TF61UD091-ID4 Stone Gray, Single-Hole \$3,299 \$4,3; TF61UD091-BB4 Stone Gray, Three-Hole \$3,299 \$4,3; TF61UD091-BB4 Stone Gray, Three-Hole \$3,299 \$4,3; TF61UD092-BB4 Quartz White, Single-Hole \$3,679 \$4,8i TF61UD092-BD4 White Zeus Extreme, Single-Hole \$3,679 \$4,8i TF61UD093-BD4 White Zeus Extreme, Single-Hole \$4,229 \$5,6i TF61UD093-BD4 White Zeus Extreme, Three-Hole \$4,229 \$5,6i TF61UD094-BD4 Lyra, Single-Hole \$4,229 \$5,6i TF61UD094-BD4 Lyra, Three-Hole \$4,229 \$5,6i TF61UD094-BD4 Lyra, Three-Hole \$4,229 \$5,6i TF61G90 Lava Black, Dry Top \$2,399 \$3,1i TE61G91 Stone Gray, Dry Top \$2,399 \$3,1i TE61G92 Quartz White, Dry Top \$3,129 \$4,1i TF61G90 Lava Black, Dry Top \$2,399 \$3,1i TF61G90 Lava Black, Dry Top \$2,399 \$3,1i TF61G91 Stone Gray, Dry Top \$2,399 \$3,1i TF61G92 Quartz White, Dry Top \$2,399 \$3,1i TF61G93 White Zeus Extreme, Dry Top \$2,399 \$3,3i TF61G94 Lyra, Dry Top \$3,129 \$4,1i TF61G95 Stone Gray, Dry Top \$3,129 \$4,1i TF61G96 Lava Black, Single-Hole \$3,949 \$5,2i TF73UD090-ID3 Lava Black, Single-Hole \$3,949 \$5,2i TF73UD091-BD3 Stone Gray, Three-Hole \$3,949 \$5,2i TF73UD091-BD3 Guartz White, Single-Hole \$3,949 \$5,2i TF73UD091-BD3 Guartz White, Three-Hole \$4,079 \$5,4i TF73UD092-BD3 Quartz White, Three-Hole \$4,079 \$5,4i TF73UD093-BD3 Guartz White, Three-Hole \$4,079 \$5,4i TF73UD093-BD3 White Zeus Extreme, Single-Hole \$4,079 \$5,4i		Double Sink	61"W × 22"D × ¾" Thick, 24"+12"+24"W Vanity		
TF61UDO91-1D4 Stone Gray, Single-Hole \$3,299 \$4,3' TF61UDO91-8D4 Stone Gray, Three-Hole \$3,299 \$4,3' TF61UDO92-1D4 Quartz White, Single-Hole \$3,679 \$4,8' TF61UDO92-8D4 Quartz White, Three-Hole \$3,679 \$4,8' TF61UDO93-1D4 White Zeus Extreme, Single-Hole \$4,229 \$5,6: TF61UDO93-8D4 White Zeus Extreme, Three-Hole \$4,229 \$5,6: TF61UDO94-1D4 Lyra, Single-Hole \$4,229 \$5,6: TF61UDO94-8D4 Lyra, Three-Hole \$4,229 \$5,6: No Sink 61"W × 19"D × ½" Thick TE61G90 Lava Black, Dry Top \$2,399 \$3,1' TE61G91 Stone Gray, Dry Top \$2,549 \$3,3' TE61G92 Quartz White, Dry Top \$3,129 \$4,1' TF61G90 Lava Black, Dry Top \$3,129 \$4,1' TF61G90 Lava Black, Dry Top \$2,399 \$3,1' TF61G91 Stone Gray, Dry Top \$2,399 \$3,1' TF61G92 Quartz White, Dry Top \$2,399 \$3,1' TF61G94 Lyra, Dry Top \$2,399 \$3,1' TF61G95 White Zeus Extreme, Dry Top \$2,399 \$3,1' TF61G96 Lava Black, Dry Top \$2,399 \$3,1' TF61G97 Stone Gray, Dry Top \$2,399 \$3,1' TF61G98 Lyra, Dry Top \$3,129 \$4,1' TF73UDO90-1D3 Lava Black, Single-Hole \$3,949 \$5,2' TF73UDO91-B3 Stone Gray, Single-Hole \$3,949 \$5,2' TF73UDO91-B3 Stone Gray, Single-Hole \$3,949 \$5,2' TF73UDO91-B3 Stone Gray, Single-Hole \$4,079 \$5,4' TF73UDO92-B3 Quartz White, Single-Hole \$4,079 \$5,4' TF73UDO93-B3 White Zeus Extreme, Three-Hole \$4,079 \$5,4'		TF61UDO90-1D4	Lava Black, Single-Hole	\$3,299	\$4,379
TF61UDO91-8D4 Stone Gray, Three-Hole \$3,299 \$4,3' TF61UDO92-BD4 Quartz White, Single-Hole \$3,679 \$4,8i TF61UDO92-8D4 Quartz White, Three-Hole \$3,679 \$4,8i TF61UDO93-1D4 White Zeus Extreme, Single-Hole \$4,229 \$5,6i TF61UDO93-8D4 White Zeus Extreme, Finee-Hole \$4,229 \$5,6i TF61UDO94-1D4 Lyra, Single-Hole \$4,229 \$5,6i TF61UDO94-8D4 Lyra, Three-Hole \$4,229 \$5,6i No Sink 61"W x 19" D x ½" Thick TE61G90 Lava Black, Dry Top \$2,399 \$3,1i TE61G91 Stone Gray, Dry Top \$2,2399 \$3,1i TE61G92 Quartz White, Dry Top \$3,129 \$4,1i TE61G94 Lyra, Dry Top \$2,399 \$3,1i TE61G99 Lava Black, Dry Top \$2,399 \$3,1i TE61G91 Stone Gray, Dry Top \$2,399 \$3,1i TE61G92 Quartz White, Dry Top \$2,399 \$3,1i TE61G94 Lyra, Dry Top \$2,399 \$3,1i TE61G95 Stone Gray, Dry Top \$2,399 \$3,1i TE61G96 Lava Black, Dry Top \$2,399 \$3,1i TE61G97 TF61G98 White Zeus Extreme, Dry Top \$2,399 \$3,1i TE61G98 Lyra, Dry Top \$3,129 \$4,1i TE61G99 Lava Black, Single-Hole \$3,949 \$5,2i TE73UDO91-ID3 Lava Black, Firee-Hole \$3,949 \$5,2i TE73UDO91-BD3 Stone Gray, Single-Hole \$3,949 \$5,2i TE73UDO91-BD3 Stone Gray, Three-Hole \$3,949 \$5,2i TE73UDO92-BD3 Quartz White, Single-Hole \$4,079 \$5,4i TE73UDO93-BD3 White Zeus Extreme, Single-Hole \$4,079 \$5,4i TE73UDO93-BD3 White Zeus Extreme, Single-Hole \$4,079 \$5,4i		TF61UDO90-8D4*	Lava Black, Three-Hole	\$3,299	\$4,379
TF6IUDO92-ID4 Quartz White, Single-Hole \$3,679 \$4,88 TF6IUDO92-8D4 Quartz White, Three-Hole \$3,679 \$4,88 TF6IUDO93-ID4 White Zeus Extreme, Single-Hole \$4,229 \$5,66 TF6IUDO93-8D4 Lyra, Single-Hole \$4,229 \$5,66 TF6IUDO94-ID4 Lyra, Single-Hole \$4,229 \$5,66 TF6IUDO94-ID4 Lyra, Single-Hole \$4,229 \$5,66 TF6IUDO94-ID4 Lyra, Three-Hole \$4,229 \$5,66 TF6IUDO94-BD4 Lyra, Dry Top \$2,399 \$3,11 TE6IG90 Lava Black, Dry Top \$2,399 \$3,11 TE6IG91 Stone Gray, Dry Top \$2,399 \$3,12 TE6IG92 Quartz White, Dry Top \$2,399 \$3,12 TF6IG94 Lyra, Dry Top \$2,299 \$3,12 TF6IG90 Lava Black, Dry Top \$2,399 \$3,11 TF6IG91 Stone Gray, Dry Top \$2,299 \$3,12 TF6IG93 White Zeus Extreme, Dry Top \$2,549 \$3,31 TF6IG94 Lyra, Dry Top \$3,129 \$4,10 TF73UDO90-ID3 Lava Black, Single-Hole \$3,949 \$5,20 TF73UDO90-BD3 Lava Black, Firee-Hole \$3,949 \$5,20 TF73UDO91-BD3 Stone Gray, Single-Hole \$3,949 \$5,20 TF73UDO91-BD3 Stone Gray, Three-Hole \$3,949 \$5,20 TF73UDO91-BD3 Stone Gray, Three-Hole \$3,949 \$5,20 TF73UDO92-BD3 Quartz White, Single-Hole \$4,079 \$5,40 TF73UDO93-BD3 White Zeus Extreme, Three-Hole \$4,079 \$5,40 TF73UDO93-BD3 White Zeus Extreme, Three-Hole \$4,079 \$5,40 TF73UDO93-BD3 White Zeus Extreme, Three-Hole \$4,079 \$6,20 TF73UDO93-BD3 White Zeus Extreme, Three-Hole \$4,079 \$6,20 TF73UDO93-BD3 White Zeus Extreme, Three-Hole \$4,079 \$6,20 TF73UDO93-BD		TF61UDO91-1D4	Stone Gray, Single-Hole	\$3,299	\$4,379
TF61UDO92-8D4 Quartz White, Three-Hole \$3,679 \$4,88 TF61UDO93-1D4 White Zeus Extreme, Single-Hole \$4,229 \$5,67 TF61UDO93-8D4 White Zeus Extreme, Three-Hole \$4,229 \$5,67 TF61UDO94-1D4 Lyra, Single-Hole \$4,229 \$5,67 TF61UDO94-8D4 Lyra, Three-Hole \$4,079 \$5,47 TF73UDO93-8D3 White Zeus Extreme, Dry Top \$2,2599 \$3,19 TF73UDO93-8D3 Quartz White, Dry Top \$2,2599 \$3,19 TF73UDO93-8D3 Capa Black, Single-Hole \$3,949 \$5,20 TF73UDO93-8D3 Capa Black, Three-Hole \$3,949 \$5,20 TF73UDO93-8D3 Capa Black, Three-Hole \$3,949 \$5,20 TF73UDO93-8D3 Quartz White, Single-Hole \$4,079 \$5,41 TF73UDO93-8D3 White Zeus Extreme, Dry Top \$3,949 \$5,20 TF73UDO93-8D3 White Zeus Extreme, Black Three-Hole \$4,079 \$5,41 TF73UDO93-8D3 White Zeus Extreme, Black Three-Hole \$4,079 \$5,41 TF73UDO93-8D3 White Zeus Extreme, Black Single-Hole \$4,079 \$5,41 TF73UDO93-8D3 White Zeus Extreme, Single-Hole \$4,079 \$5,42 TF73UDO93-8D3 White Zeus Extreme, Three-Hole \$4,079 \$5,42 TF73UDO93-8D3 White Zeus Extreme, Three-Hole \$4,079 \$5,42 TF73UDO93-8D3 White Zeus Extreme, Three-Hole \$4,079 \$5,42		TF61UDO91-8D4	Stone Gray, Three-Hole	\$3,299	\$4,379
TF61UD093-1D4 White Zeus Extreme, Single-Hole \$4,229 \$5,6; TF61UD093-8D4 White Zeus Extreme, Three-Hole \$4,229 \$5,6; TF61UD094-1D4 Lyra, Single-Hole \$4,229 \$5,6; TF61UD094-8D4 Lyra, Three-Hole \$4,229 \$5,6; No Sink 61"W × 19"0 × ½" Thick TE61G90 Lava Black, Dry Top \$2,399 \$3,1! TE61G91 Stone Gray, Dry Top \$2,549 \$3,3; TE61G92 Quartz White, Dry Top \$3,129 \$4,1; TE61G94 Lyra, Dry Top \$2,399 \$3,1! TE61G90 Lava Black, Dry Top \$3,129 \$4,1; TE61G91 Stone Gray, Dry Top \$2,399 \$3,1! TE61G92 Quartz White, Dry Top \$2,399 \$3,1! TE61G94 Lyra, Dry Top \$2,399 \$3,1! TE61G95 Lava Black, Dry Top \$2,399 \$3,1! TE61G96 Lava Black, Dry Top \$2,399 \$3,1! TE61G97 TF61G98 White Zeus Extreme, Dry Top \$2,399 \$3,1! TE61G98 Lyra, Dry Top \$2,549 \$3,3! TE61G99 Lyra, Dry Top \$3,129 \$4,1; TE61G99 Lyra, Dry Top \$3,129 \$4,1; TE61G94 Lyra, Dry Top \$3,129 \$4,1; TE61G95 White Zeus Extreme, Dry Top \$3,129 \$4,1; TE73UD090-1D3 Lava Black, Single-Hole \$3,349 \$5,2; TE73UD091-BD3 Stone Gray, Single-Hole \$3,349 \$5,2; TE73UD091-BD3 Stone Gray, Single-Hole \$3,349 \$5,2; TE73UD091-BD3 Stone Gray, Single-Hole \$3,349 \$5,2; TE73UD092-1D3 Quartz White, Single-Hole \$4,079 \$5,4; TE73UD092-BD3 Quartz White, Single-Hole \$4,079 \$5,4; TE73UD093-BD3 White Zeus Extreme, Single-Hole \$4,079 \$5,4; TE73UD093-BD3 White Zeus Extreme, Single-Hole \$4,679 \$6,2; TE73UD093-BD3 White Zeus Extreme, Single-Hole \$4,679 \$6,2;		TF61UDO92-1D4	Quartz White, Single-Hole	\$3,679	\$4,899
TF61UDO93-8D4 White Zeus Extreme, Three-Hole \$4,229 \$5,6: TF61UDO94-ID4 Lyra, Single-Hole \$4,229 \$5,6: TF61UDO94-8D4 Lyra, Three-Hole \$4,229 \$5,6: No Sink 61"W × 19"D × ½" Thick TE61G90 Lava Black, Dry Top \$2,399 \$3,1: TE61G91 Stone Gray, Dry Top \$2,549 \$3,3: TE61G92 Quartz White, Dry Top \$3,129 \$4,1: TE61G94 Lyra, Dry Top \$2,399 \$3,1: TE61G90 Lava Black, Dry Top \$3,129 \$4,1: TF61G90 Lava Black, Dry Top \$2,399 \$3,1: TE61G94 Lyra, Dry Top \$2,399 \$3,1: TF61G90 Lava Black, Dry Top \$2,399 \$3,1: TF61G91 Stone Gray, Dry Top \$2,399 \$3,1: TF61G92 Quartz White, Dry Top \$2,549 \$3,3: TF61G94 Lyra, Dry Top \$3,129 \$4,1: TF61G94 Lyra, Dry Top \$3,129 \$4,1: TF761G94 Lyra, Dry Top \$3,129 \$4,1: TF73UDO90-ID3 Lava Black, Single-Hole \$3,949 \$5,2: TF73UDO91-ID3 Stone Gray, Single-Hole \$3,949 \$5,2: TF73UDO91-ID3 Stone Gray, Single-Hole \$3,949 \$5,2: TF73UDO91-ID3 Stone Gray, Three-Hole \$3,949 \$5,2: TF73UDO92-ID3 Quartz White, Single-Hole \$4,079 \$5,4: TF73UDO92-ID3 Quartz White, Single-Hole \$4,079 \$5,4: TF73UDO93-ID3 White Zeus Extreme, Single-Hole \$4,679 \$6,2: TF73UDO93-BD3 White Zeus Extreme, Three-Hole \$4,679 \$6,2:		TF61UDO92-8D4	Quartz White, Three-Hole	\$3,679	\$4,899
TF61UDO94-ID4 TF61UDO94-8D4 Lyra, Three-Hole \$4,229 \$5,63 No Sink 61"W × 19"D × ¾" Thick TE61G90 Lava Black, Dry Top \$2,399 \$3,19 TE61G91 Stone Gray, Dry Top \$2,549 \$3,33 TE61G94 Lyra, Dry Top \$2,399 \$3,119 TF61G90 No Sink 61"W × 22"D × ¾" Thick TF61G90 Lava Black, Dry Top \$2,399 \$3,129 \$4,12 TF61G90 No Sink 61"W × 22"D × ¾" Thick TF61G90 Lava Black, Dry Top \$2,399 \$3,119 TF61G91 Stone Gray, Dry Top \$2,399 \$3,129 TF61G92 Quartz White, Dry Top \$2,399 \$3,121 TF61G94 Lyra, Dry Top \$3,129 \$4,12 TF61G94 Lyra, Dry Top Double Sink 73"W × 22"D × ¾" Thick, 36"+36"W Vanity TF73UDO90-ID3 Lava Black, Single-Hole \$3,949 \$5,22 TF73UDO91-ID3 Stone Gray, Single-Hole \$3,949 \$5,22 TF73UDO91-ID3 Quartz White, Single-Hole \$4,079 \$5,42 TF73UDO92-ID3 Quartz White, Single-Hole \$4,079 \$5,42 TF73UDO93-ID3 White Zeus Extreme, Single-Hole \$4,679 \$6,22		TF61UDO93-1D4	White Zeus Extreme, Single-Hole	\$4,229	\$5,629
TF6IUDO94-8D4		TF61UDO93-8D4	White Zeus Extreme, Three-Hole	\$4,229	\$5,629
No Sink 61"W × 19"D × ¾" Thick TE61G90 Lava Black, Dry Top \$2,399 \$3,11 TE61G91 Stone Gray, Dry Top \$2,399 \$3,11 TE61G92 Quartz White, Dry Top \$2,549 \$3,32 TE61G93 White Zeus Extreme, Dry Top \$3,129 \$4,1 No Sink 61"W × 22"D × ¾" Thick TF61G90 Lava Black, Dry Top \$2,399 \$3,19 TF61G91 Stone Gray, Dry Top \$2,399 \$3,19 TF61G92 Quartz White, Dry Top \$2,399 \$3,19 TF61G93 White Zeus Extreme, Dry Top \$3,129 \$4,1 TF61G94 Lyra, Dry Top \$3,129 \$4,1 TF73UD090-1D3 Lava Black, Single-Hole \$3,949 \$5,2 TF73UD090-8D3* Lava Black, Three-Hole \$3,949 \$5,2 TF73UD091-B03 Stone Gray, Three-Hole \$3,949 \$5,2 TF73UD092-B03 Quartz White, Single-Hole \$4,079 \$5,4 TF73UD093-B03 White Zeus Extreme, Single-Hole \$4,079 \$5,4 TF73UD093-B03 White Zeus Extreme, Three-Hole \$4,679 \$6,2		TF61UDO94-1D4	Lyra, Single-Hole	\$4,229	\$5,629
TE61G90 Lava Black, Dry Top \$2,399 \$3,15 TE61G91 Stone Gray, Dry Top \$2,399 \$3,15 TE61G92 Quartz White, Dry Top \$2,549 \$3,35 TE61G93 White Zeus Extreme, Dry Top \$3,129 \$4,14 TE61G94 Lyra, Dry Top \$3,129 \$4,14 No Sink 61"W × 22"D × ¾" Thick TF61G90 Lava Black, Dry Top \$2,399 \$3,15 TF61G91 Stone Gray, Dry Top \$2,399 \$3,15 TF61G92 Quartz White, Dry Top \$2,399 \$3,15 TF61G93 White Zeus Extreme, Dry Top \$2,549 \$3,35 TF61G94 Lyra, Dry Top \$3,129 \$4,14 Double Sink 73"W × 22"D × ¾" Thick, 36"+36"W Vanity TF73UD090-1D3 Lava Black, Single-Hole \$3,949 \$5,26 TF73UD091-1D3 Stone Gray, Single-Hole \$3,949 \$5,26 TF73UD091-1D3 Stone Gray, Three-Hole \$3,949 \$5,26 TF73UD091-1D3 Quartz White, Single-Hole \$4,079 \$5,43 TF73UD092-8D3 Quartz White, Single-Hole \$4,079 \$5,43 TF73UD093-1D3 White Zeus Extreme, Single-Hole \$4,679 \$6,22 TF73UD093-8D3 White Zeus Extreme, Three-Hole \$4,679 \$6,22		TF61UDO94-8D4	Lyra, Three-Hole	\$4,229	\$5,629
TE61G91 Stone Gray, Dry Top \$2,399 \$3,15 TE61G92 Quartz White, Dry Top \$2,549 \$3,35 TE61G93 White Zeus Extreme, Dry Top \$3,129 \$4,14 TE61G94 Lyra, Dry Top \$3,129 \$4,14 No Sink 61"W × 22"D × ¾" Thick TF61G90 Lava Black, Dry Top \$2,399 \$3,15 TF61G91 Stone Gray, Dry Top \$2,399 \$3,15 TF61G92 Quartz White, Dry Top \$2,549 \$3,35 TF61G94 Lyra, Dry Top \$3,129 \$4,14 TF61G94 Lyra, Dry Top \$3,129 \$4,14 TF61G94 Lyra, Dry Top \$3,129 \$4,14 TF73UD090-1D3 Lava Black, Single-Hole \$3,949 \$5,24 TF73UD090-8D3* Lava Black, Three-Hole \$3,949 \$5,24 TF73UD091-1D3 Stone Gray, Single-Hole \$3,949 \$5,24 TF73UD091-1D3 Stone Gray, Three-Hole \$3,949 \$5,24 TF73UD092-8D3 Quartz White, Single-Hole \$4,079 \$5,43 TF73UD092-8D3 Quartz White, Single-Hole \$4,079 \$5,43 TF73UD093-1D3 White Zeus Extreme, Single-Hole \$4,679 \$6,23 TF73UD093-8D3 White Zeus Extreme, Single-Hole \$4,679 \$6,23	^	No Sink	61" W × 19" D × 3/4" Thick		
TE61G92 Quartz White, Dry Top \$2,549 \$3,319 TE61G93 White Zeus Extreme, Dry Top \$3,129 \$4,141 TE61G94 Lyra, Dry Top \$3,129 \$4,141 No Sink 61" W × 22" D × ¾" Thick TF61G90 Lava Black, Dry Top \$2,399 \$3,19 TF61G91 Stone Gray, Dry Top \$2,549 \$3,39 TF61G92 Quartz White, Dry Top \$2,549 \$3,39 TF61G93 White Zeus Extreme, Dry Top \$3,129 \$4,141 TF61G94 Lyra, Dry Top \$3,129 \$4,141 TF61G94 Lyra, Dry Top \$3,129 \$4,141 TF73UD090-1D3 Lava Black, Single-Hole \$3,949 \$5,241 TF73UD090-8D3" Lava Black, Single-Hole \$3,949 \$5,241 TF73UD091-8D3 Stone Gray, Single-Hole \$3,949 \$5,241 TF73UD091-8D3 Stone Gray, Three-Hole \$3,949 \$5,241 TF73UD092-8D3 Quartz White, Single-Hole \$4,079 \$5,421 TF73UD093-1D3 White Zeus Extreme, Single-Hole \$4,679 \$6,221 TF73UD093-8D3 White Zeus Extreme, Three-Hole \$4,679 \$6,221		TE61G90	Lava Black, Dry Top	\$2,399	\$3,199
TE61G93 White Zeus Extreme, Dry Top \$3,129 \$4,14 TE61G94 Lyra, Dry Top \$3,129 \$4,14 No Sink 61"W × 22"D × ¾" Thick TF61G90 Lava Black, Dry Top \$2,399 \$3,19 TF61G91 Stone Gray, Dry Top \$2,399 \$3,19 TF61G92 Quartz White, Dry Top \$2,549 \$3,39 TF61G93 White Zeus Extreme, Dry Top \$3,129 \$4,14 TF61G94 Lyra, Dry Top \$3,129 \$4,14 TF73UD090-1D3 Lava Black, Single-Hole \$3,949 \$5,24 TF73UD090-8D3* Lava Black, Three-Hole \$3,949 \$5,24 TF73UD091-1D3 Stone Gray, Single-Hole \$3,949 \$5,24 TF73UD091-BD3 Guartz White, Single-Hole \$3,949 \$5,24 TF73UD092-BD3 Quartz White, Single-Hole \$4,079 \$5,42 TF73UD093-1D3 White Zeus Extreme, Single-Hole \$4,679 \$6,22 TF73UD093-8D3 White Zeus Extreme, Single-Hole \$4,679 \$6,22 TF73UD093-8D3 White Zeus Extreme, Three-Hole \$4,679 \$6,22		TE61G91	Stone Gray, Dry Top	\$2,399	\$3,199
TE61G94		TE61G92	Quartz White, Dry Top	\$2,549	\$3,399
No Sink 61"W × 22"D × ¾" Thick TF61G90 Lava Black, Dry Top \$2,399 \$3,19 TF61G91 Stone Gray, Dry Top \$2,399 \$3,19 TF61G92 Quartz White, Dry Top \$3,129 \$4,14 TF61G94 Lyra, Dry Top \$3,129 \$4,14 Double Sink 73"W × 22"D × ¾" Thick, 36" + 36"W Vanity TF73UD090-1D3 Lava Black, Single-Hole \$3,949 \$5,24 TF73UD091-1D3 Stone Gray, Single-Hole \$3,949 \$5,24 TF73UD091-1D3 Stone Gray, Single-Hole \$3,949 \$5,24 TF73UD091-1D3 Quartz White, Single-Hole \$4,079 \$5,43 TF73UD092-8D3 White Zeus Extreme, Single-Hole \$4,079 \$5,43 TF73UD093-1D3 White Zeus Extreme, Single-Hole \$4,679 \$6,22 TF73UD093-8D3 White Zeus Extreme, Three-Hole \$4,679 \$6,22		TE61G93	White Zeus Extreme, Dry Top	\$3,129	\$4,149
TF61G90 Lava Black, Dry Top \$2,399 \$3,19 TF61G91 Stone Gray, Dry Top \$2,399 \$3,19 TF61G92 Quartz White, Dry Top \$2,549 \$3,39 TF61G93 White Zeus Extreme, Dry Top \$3,129 \$4,14 TF61G94 Lyra, Dry Top \$3,129 \$4,14 Double Sink 73"W × 22"D × ¾" Thick, 36" + 36" W Vanity TF73UDO90-1D3 Lava Black, Single-Hole \$3,949 \$5,24 TF73UDO90-8D3* Lava Black, Three-Hole \$3,949 \$5,24 TF73UDO91-1D3 Stone Gray, Single-Hole \$3,949 \$5,24 TF73UDO91-8D3 Stone Gray, Three-Hole \$3,949 \$5,24 TF73UDO92-1D3 Quartz White, Single-Hole \$4,079 \$5,43 TF73UDO92-8D3 Quartz White, Three-Hole \$4,079 \$5,43 TF73UDO93-1D3 White Zeus Extreme, Single-Hole \$4,679 \$6,23 TF73UDO93-8D3 White Zeus Extreme, Three-Hole \$4,679 \$6,23	•	TE61G94	Lyra, Dry Top	\$3,129	\$4,149
TF61G91 Stone Gray, Dry Top \$2,399 \$3,19 TF61G92 Quartz White, Dry Top \$2,549 \$3,39 TF61G93 White Zeus Extreme, Dry Top \$3,129 \$4,14 TF61G94 Lyra, Dry Top \$3,129 \$4,14 Double Sink 73"W × 22"D × ¾" Thick, 36"+36"W Vanity TF73UDO90-1D3 Lava Black, Single-Hole \$3,949 \$5,24 TF73UDO91-1D3 Stone Gray, Single-Hole \$3,949 \$5,24 TF73UDO91-8D3 Stone Gray, Three-Hole \$3,949 \$5,24 TF73UDO92-1D3 Quartz White, Single-Hole \$4,079 \$5,43 TF73UDO92-8D3 Quartz White, Three-Hole \$4,079 \$5,43 TF73UDO93-1D3 White Zeus Extreme, Single-Hole \$4,679 \$6,23 TF73UDO93-8D3 White Zeus Extreme, Three-Hole \$4,679 \$6,23		No Sink	61" W × 22" D × 3/4" Thick		
TF61G92 Quartz White, Dry Top \$2,549 \$3,39 TF61G93 White Zeus Extreme, Dry Top \$3,129 \$4,14 TF61G94 Lyra, Dry Top \$3,129 \$4,14 Double Sink 73"W × 22"D × ¾" Thick, 36"+36"W Vanity TF73UDO90-1D3 Lava Black, Single-Hole \$3,949 \$5,24 TF73UDO91-1D3 Stone Gray, Single-Hole \$3,949 \$5,24 TF73UDO91-8D3 Stone Gray, Three-Hole \$3,949 \$5,24 TF73UDO92-1D3 Quartz White, Single-Hole \$4,079 \$5,43 TF73UDO92-8D3 Quartz White, Three-Hole \$4,079 \$5,43 TF73UDO93-1D3 White Zeus Extreme, Single-Hole \$4,679 \$6,23 TF73UDO93-8D3 White Zeus Extreme, Three-Hole \$4,679 \$6,23		TF61G90	Lava Black, Dry Top	\$2,399	\$3,199
TF61G93 White Zeus Extreme, Dry Top \$3,129 \$4,14 TF61G94 Lyra, Dry Top \$3,129 \$4,14 Double Sink 73"W × 22"D × ¾" Thick, 36"+36"W Vanity TF73UDO90-1D3 Lava Black, Single-Hole \$3,949 \$5,24 TF73UDO91-1D3 Stone Gray, Single-Hole \$3,949 \$5,24 TF73UDO91-8D3 Stone Gray, Three-Hole \$3,949 \$5,24 TF73UDO91-8D3 Guartz White, Single-Hole \$4,079 \$5,43 TF73UDO92-8D3 Quartz White, Three-Hole \$4,079 \$5,43 TF73UDO93-1D3 White Zeus Extreme, Single-Hole \$4,679 \$6,23 TF73UDO93-8D3 White Zeus Extreme, Three-Hole \$4,679 \$6,23		TF61G91	Stone Gray, Dry Top	\$2,399	\$3,199
TF61G94 Lyra, Dry Top \$3,129 \$4,14 Double Sink 73"W × 22"D × ¾" Thick, 36" + 36" W Vanity TF73UDO90-1D3 Lava Black, Single-Hole \$3,949 \$5,24 TF73UDO91-1D3 Stone Gray, Single-Hole \$3,949 \$5,24 TF73UDO91-8D3 Stone Gray, Three-Hole \$3,949 \$5,24 TF73UDO92-1D3 Quartz White, Single-Hole \$4,079 \$5,42 TF73UDO92-8D3 Quartz White, Three-Hole \$4,079 \$5,42 TF73UDO93-1D3 White Zeus Extreme, Single-Hole \$4,679 \$6,22 TF73UDO93-8D3 White Zeus Extreme, Three-Hole \$4,679 \$6,22		TF61G92	Quartz White, Dry Top	\$2,549	\$3,399
Double Sink 73"W × 22"D × ¾" Thick, 36" + 36" W Vanity TF73UDO90-1D3 Lava Black, Single-Hole \$3,949 \$5,24 TF73UDO90-8D3* Lava Black, Three-Hole \$3,949 \$5,24 TF73UDO91-1D3 Stone Gray, Single-Hole \$3,949 \$5,24 TF73UDO91-8D3 Stone Gray, Three-Hole \$4,079 \$5,42 TF73UDO92-1D3 Quartz White, Single-Hole \$4,079 \$5,42 TF73UDO93-1D3 White Zeus Extreme, Single-Hole \$4,679 \$6,22 TF73UDO93-8D3 White Zeus Extreme, Three-Hole \$4,679 \$6,22		TF61G93	White Zeus Extreme, Dry Top	\$3,129	\$4,149
TF73UDO90-1D3 Lava Black, Single-Hole \$3,949 \$5,24 TF73UDO90-8D3* Lava Black, Three-Hole \$3,949 \$5,24 TF73UDO91-1D3 Stone Gray, Single-Hole \$3,949 \$5,24 TF73UDO91-8D3 Stone Gray, Three-Hole \$3,949 \$5,24 TF73UDO92-1D3 Quartz White, Single-Hole \$4,079 \$5,42 TF73UDO92-8D3 Quartz White, Three-Hole \$4,079 \$5,42 TF73UDO93-1D3 White Zeus Extreme, Single-Hole \$4,679 \$6,22 TF73UDO93-8D3 White Zeus Extreme, Three-Hole \$4,679 \$6,22	*	TF61G94	Lyra, Dry Top	\$3,129	\$4,149
TF73UDO90-8D3* Lava Black, Three-Hole \$3,949 \$5,24 TF73UDO91-1D3 Stone Gray, Single-Hole \$3,949 \$5,24 TF73UDO91-8D3 Stone Gray, Three-Hole \$3,949 \$5,24 TF73UDO92-1D3 Quartz White, Single-Hole \$4,079 \$5,42 TF73UDO92-8D3 Quartz White, Three-Hole \$4,679 \$6,22 TF73UDO93-8D3 White Zeus Extreme, Single-Hole \$4,679 \$6,22		Double Sink	73"W × 22"D × ¾" Thick, 36"+36" W Vanity		
TF73UDO91-1D3 Stone Gray, Single-Hole \$3,949 \$5,24 TF73UDO91-8D3 Stone Gray, Three-Hole \$3,949 \$5,24 TF73UDO92-1D3 Quartz White, Single-Hole \$4,079 \$5,43 TF73UDO92-8D3 Quartz White, Three-Hole \$4,079 \$5,43 TF73UDO93-1D3 White Zeus Extreme, Single-Hole \$4,679 \$6,23 TF73UDO93-8D3 White Zeus Extreme, Three-Hole \$4,679 \$6,23		TF73UDO90-1D3	Lava Black, Single-Hole	\$3,949	\$5,249
TF73UDO91-8D3 Stone Gray, Three-Hole \$3,949 \$5,24 TF73UDO92-1D3 Quartz White, Single-Hole \$4,079 \$5,42 TF73UDO92-8D3 Quartz White, Three-Hole \$4,079 \$5,42 TF73UDO93-1D3 White Zeus Extreme, Single-Hole \$4,679 \$6,22 TF73UDO93-8D3 White Zeus Extreme, Three-Hole \$4,679 \$6,22		TF73UDO90-8D3*	Lava Black, Three-Hole	\$3,949	\$5,249
TF73UDO92-1D3 Quartz White, Single-Hole \$4,079 \$5,42 TF73UDO92-8D3 Quartz White, Three-Hole \$4,079 \$5,42 TF73UDO93-1D3 White Zeus Extreme, Single-Hole \$4,679 \$6,22 TF73UDO93-8D3 White Zeus Extreme, Three-Hole \$4,679 \$6,22		TF73UDO91-1D3	Stone Gray, Single-Hole	\$3,949	\$5,249
TF73UDO92-8D3 Quartz White, Three-Hole \$4,079 \$5,42 TF73UDO93-1D3 White Zeus Extreme, Single-Hole \$4,679 \$6,22 TF73UDO93-8D3 White Zeus Extreme, Three-Hole \$4,679 \$6,22		TF73UDO91-8D3	Stone Gray, Three-Hole	\$3,949	\$5,249
TF73UDO93-1D3 White Zeus Extreme, Single-Hole \$4,679 \$6,22 TF73UDO93-8D3 White Zeus Extreme, Three-Hole \$4,679 \$6,22		TF73UDO92-1D3	Quartz White, Single-Hole	\$4,079	\$5,429
TF73UDO93-8D3 White Zeus Extreme, Three-Hole \$4,679 \$6,22		TF73UDO92-8D3	Quartz White, Three-Hole	\$4,079	\$5,429
		TF73UDO93-1D3	White Zeus Extreme, Single-Hole	\$4,679	\$6,229
TE73UD094-1D3 Lyra Single-Hole \$4.679 \$6.20		TF73UDO93-8D3	White Zeus Extreme, Three-Hole	\$4,679	\$6,229
25.44, emigre 110.10		TF73UDO94-1D3	Lyra, Single-Hole	\$4,679	\$6,229
TF73UDO94-8D3 Lyra, Three-Hole \$4,679 \$6,22		TF73UDO94-8D3	Lyra, Three-Hole	\$4,679	\$6,229



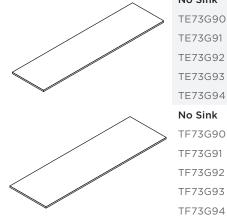


VANITY TOPS robern.com/vanity-tops

Lyra, Dry Top



MODEL	DESCRIPTION / UPGRADE OPTIONS	PRICE USD	PRICE CAD
Double Sink	73"W × 22"D × ¾" Thick, 30"+12"+30"W Vanity		
TF73UDO90-1D5	Lava Black, Single-Hole	\$3,949	\$5,249
TF73UDO90-8D5*	Lava Black, Three-Hole	\$3,949	\$5,249
TF73UDO91-1D5	Stone Gray, Single-Hole	\$3,949	\$5,249
TF73UDO91-8D5	Stone Gray, Three-Hole	\$3,949	\$5,249
TF73UDO92-1D5	Quartz White, Single-Hole	\$4,079	\$5,429
TF73UDO92-8D5	Quartz White, Three-Hole	\$4,079	\$5,429
TF73UDO93-1D5	White Zeus Extreme, Single-Hole	\$4,679	\$6,229
TF73UDO93-8D5	White Zeus Extreme, Three-Hole	\$4,679	\$6,229
TF73UDO94-1D5	Lyra, Single-Hole	\$4,679	\$6,229
TF73UDO94-8D5	Lyra, Three-Hole	\$4,679	\$6,229
Double Sink	73"W × 22"D × ¾" Thick, 24"+24"+24" W Vanity		
TF73UDO90-1D6	Lava Black, Single-Hole	\$3,949	\$5,249
TF73UDO90-8D6*	Lava Black, Three-Hole*	\$3,949	\$5,249
TF73UDO91-1D6	Stone Gray, Single-Hole	\$3,949	\$5,249
TF73UDO91-8D6	Stone Gray, Three-Hole	\$3,949	\$5,249
TF73UDO92-1D6	Quartz White, Single-Hole	\$4,079	\$5,429
TF73UDO92-8D6	Quartz White, Three-Hole	\$4,079	\$5,429
TF73UDO93-1D6	White Zeus Extreme, Single-Hole	\$4,679	\$6,229
TF73UDO93-8D6	White Zeus Extreme, Three-Hole	\$4,679	\$6,229
TF73UDO94-1D6	Lyra, Single-Hole	\$4,679	\$6,229
TF73UDO94-8D6	Lyra, Three-Hole	\$4,679	\$6,229
No Sink	73" W × 19" D × ¾" Thick		
TE73G90	Lava Black, Dry Top	\$2,849	\$3,799
TE73G91	Stone Gray, Dry Top	\$2,849	\$3,799
TE73G92	Quartz White, Dry Top	\$2,979	\$3,949
TE73G93	White Zeus Extreme, Dry Top	\$3,299	\$4,379
TE73G94	Lyra, Dry Top	\$3,299	\$4,379
No Sink	73" W × 22" D × 3/4" Thick		
TF73G90	Lava Black, Dry Top	\$2,849	\$3,799
TF73G91	Stone Gray, Dry Top	\$2,849	\$3,799
TF73G92	Quartz White, Dry Top	\$2,979	\$3,949
TF73G93	White Zeus Extreme, Dry Top	\$3,299	\$4,379



 * shown



\$3,299

\$4,379

VANITIES

NOTES		



CRAFT SERIES







CRAFT SERIES VANITIES



BERGMAN[™] see pgs. 311 – 312 starting at \$7,029



ALISAL™ see pgs. 313 - 314 starting at \$5,229



ROSEBROOK™ see pgs.315-316 starting at \$4,529



WYNDALE™ see pgs.317-318 starting at \$4,449



SENDAI[™] see pgs. 319 - 320 starting at \$5,029



WILLOWMERE[™] see pgs. 321-322 starting at \$3,999



SKAARSGARD™ see pgs. 323 - 324 starting at \$3,449



BODO[™] see pgs. 325 - 326 starting at \$3,629



CRAFT SERIES VANITIES



HELDEN™ see pgs.327-328 starting at \$4,149



ISLAMORADA™ see pgs. 329-330 starting at \$2,979



SINCA[™] see pgs.331-332 starting at \$2,979

CRAFT SERIES VANITY TOPS



VANITY TOPS see pgs. 333 - 337 starting at \$1,799



CRAFT SERIES LINEN CABINETS





ISLAMORADA™ see pgs.329-330 starting at \$3,999



SKAARSGARD[™] see pgs. 323-324 starting at \$5,099



SINCA™™ see pgs. 331-332 starting at \$3,999



CRAFT SERIES MEDICINE CABINETS







ROUND CORNER METAL

see pgs. 339 - 340 starting at \$1,579

THIN FRAMED METAL

see pgs. 341-342 starting at \$1,549

INDUSTRIAL METAL

see pgs. 343-344 starting at \$1,749

CRAFT SERIES MIRRORS





ROUND CORNER METAL

see pgs. 347-348 starting at \$1,099

THIN FRAMED METAL

see pgs. 349-350 starting at \$1,079





INDUSTRIAL METAL

see pgs. 351-352 starting at \$1,229



starting at \$1,949

CRAFT SERIES MIRRORS



ARCH FRAMED see pgs. 354 starting at \$829



PILL METAL see pgs. 355 starting at \$1,029



ROUND METAL see pgs. 356 starting at \$1,949



ARCH METAL see pgs. 357 starting at \$2,049



TRIPTYCH METAL see pgs. 358 starting at \$4,349



PIVOT METAL see pgs. 359 starting at \$2,049



contour METAL see pgs. 360 starting at \$3,099

CRAFT SERIES VANITIES PRODUCT COMPARISON GUIDE

COLI	LECTIONS	CRAFT SERIES BERGMAN	CRAFT SERIES ALISAL	CRAFT SERIES SENDAI	CRAFT SERIES ROSEBROOK	CRAFT SERIES WYNDALE	CRAFT SERIES WILLOWMERE	CRAFT SERIES SKAARSGARD	CRAFT SERIES BODO	CRAFT SERIES HELDEN	CRAFT SERIES ISLAMORADA	CRAFT SERIES SINCA™	VANITY TOPS
WIDT	гн												
24"				•				•			•	•	•
30"				•				•			•	•	•
36"		•	•	•	•	•	•	•	•	•	•	•	•
48"				•				•			•	•	•
54"													•
56"			•		•								
60"				•				•	•	•		•	•
72"						•	•						•
	ALLATION TYPE												
Float										•			
	standing	•	•	•	•	•	•	•	•		•	•	
	TYPE												
Cente		•	•	•		•	•	•	•	•		•	•
	Offset												•
	t Offset												
Doub				•		•	•	•	•	•		•	
	ERIAL												
Glass													
Wood		•	•	•		•	•	•	•	•		•	
Meta		•	•	•	•	•	•	•			•		
Stone		•	•	•	-	•		•					
	ORS & FINISHES												
COLC	Sand												
	White Oak	_										•	
	Natural Gray	•		•									
	Greige Oak		•						_				
	Light Gray Oak								•				
S	Rustic Oak							•		•			
OR	Gray Oak				•								
OL	Light Burnt Oak								•				
٥ ٥	Honey Oak					•							
WOOD COLORS	Light Oak				•								
	Weathered Oak		•										
	Weathered Oak Drift						•						
	Walnut											•	
	Dark Burnt Oak					•							
	Drifted Matte Brown						•						
	Nori										•		
	Matte Black	•		•									

CRAFT SERIES VANITIES PRODUCT COMPARISON GUIDE

COLL	.ECTIONS	CRAFT SERIES BERGMAN	CRAFT SERIES ALISAL	CRAFT SERIES SENDAI	CRAFT SERIES ROSEBROOK	CRAFT SERIES WYNDALE	CRAFT SERIES WILLOWMERE	CRAFT SERIES SKAARSGARD	CRAFT SERIES BODO	CRAFT SERIES HELDEN	CRAFT SERIES ISLAMORADA	CRAFT SERIES SINCA™	VANITY TOPS
	Brushed Pewter	•	•	•	•	•		•					
METAL FINISHESS	Matte Gold												
ETA ISHI	Aged Brass	•		•	•	•							
ΣΖ	Antique Bronze		•				•						
	Iron Black						•						
	Matte White							•	•				•
	White Zeus Extreme	•	•	•	•	•	•			•	•	•	•
S	Quartz White										•	•	•
O.	White Glass												•
VANITY TOP COLORS	Eternal Calacatta Gold	•	•	•	•	•	•			•			•
101	Lyra										•	•	•
<u></u>	Pietra	•	•	•	•	•	•			•			•
A	Stone Gray										•	•	•
>	Calypso	•	•	•	•	•	•			•			•
	Lava Black										•	•	•
	Eternal Marquina	•	•	•	•	•	•			•			•
DRAV	VER TYPE												
False	Front		•		•	•							
Plum	bing Drawer		•	•	•			•		•			
Full D	Drawer	•		•									
Door		•		•	•						•	•	
ADD-	ON ACCESSORIES												
Glass	Bins	•		•				•	•	•	•	•	
Vanit	y Top with Sink	•	•	•	•	•	•	•		•	•	•	
Undercounter Sink		•		•				•		•	•	•	•
LEAD	TIME												
2 We	eks	•	•	•	•	•	•	•	•	•	•	•	•
4 We	eks												•



CRAFT SERIES LINEN CABINETS PRODUCT COMPARISON GUIDE

COLL	.ECTIONS	CRAFT SERIES SINCA™	CRAFT SERIES ISLAMORADA"	CRAFT SERIES SENDAI"	CRAFT SERIES SKAARSGARD""
SIZE					
20" x	80"	•	•	•	•
MATE	RIAL				
Wood	d	•	•	•	•
Metal			•	•	•
COLO	RS & FINISHES				
S	Sand		•		
OR	White Oak	•			
COLORS	Natural Gray			•	
	Rustic Oak				•
WOOD	Nori		•		
>	Matte Black			•	
S	Brushed Pewter			•	•
METAL FINISHES	Aged Brass		•	•	
NEJ NEJ	Antique Bronze				
	Iron Black				
DRAV	VER TYPE				
Open	Storage	•	•	•	•
Full D	Prawer			•	•
Door		•	•		
ADD-	ON ACCESSORIES				
Glass	Bins	•		•	•
LEAD	TIME				
2 We	eks	•		•	•



CRAFT SERIES MEDICINE CABINETS PRODUCT COMPARISON GUIDE

COLLECTIONS	CRAFT SERIES ROUND CORNER METAL	CRAFT SERIES THIN FRAMED METAL	CRAFT SERIES INDUSTRIAL METAL
WIDTH			
12" - 25"	•	•	•
HEIGHT			
27" - 40"	•	•	•
41" - 50"	•		
DEPTH			
4"	•	•	•
SHAPE			
Rectangle	•	•	•
CABINET TYPE			
Framed	•	•	•
FEATURES			
Electrical Outlets	•	•	•
Interior Lighting	•	•	•
Magnetic Storage	•	•	•
Phone Holder	•	•	•
Slow-Close Hinges	•	•	•
USB Charging Ports	•	•	•



CRAFT SERIES MEDICINE CABINETS PRODUCT COMPARISON GUIDE

COL	LECTIONS	CRAFT SERIES ROUND CORNER METAL	CRAFT SERIES THIN FRAMED METAL	CRAFT SERIES INDUSTRIAL METAL
COL	ORS & FINISHES			
w	Polished Stainless Steel	•		
Ä	Brushed Pewter		•	•
Z	Aged Brass	•	•	•
METAL FINISHES	Bronze			•
ET/	Iron Black		•	•
Σ	Matte Black	•		
INST	ALLATION TYPE			
Rece	essed	•	•	•
Surfa	ace-Mount	•	•	•
DOO	R OPENS			
Singl	le Swing	•	•	•
Reve	rsible Hinge	•	•	•
	FIFICATIONS & E COMPLIANCE			
UL/E	ETL	•	•	•
ADD	ON ACCESSORIES			
IQ D	igital Lock Box	•	•	•
Magr	nification Mirrors	•	•	•
POR	TRAY Electric Upgrade	•	•	•
Glass	s Bins	•	•	•
Push	-to-Open Kit	•	•	•
Side	Kits	•	•	•
LEAD) TIME			
2 We	eeks	•	•	•



CRAFT SERIES MIRRORS PRODUCT COMPARISON GUIDE

COL	LECTIONS	CRAFT SERIES ARCH FRAMED	CRAFT SERIES PILL METAL	CRAFT SERIES ROUND CORNER METAL	CRAFT SERIES THIN FRAMED METAL	CRAFT SERIES INDUSTRIAL METAL	CRAFT SERIES MIXED METAL	CRAFT SERIES ROUND METAL	CRAFT SERIES ARCH METAL	CRAFT SERIES TRIPTYCH METAL	CRAFT SERIES PIVOT METAL	CRAFT SERIES CONTOUR METAL
WID	OTH .											
12" -	- 25"	•	•	•	•	•	•		•			•
26"	- 36"			•	•	•		•			•	
37"	- 48"		•		•	•	•			•		
HEIG	GHT											
20"	- 40"	•	•	•	•	•	•	•	•	•	•	•
SHA	PE											
Rec	tangle			•	•	•	•					
Rou	nd							•				
Arcl	hed	•							•	•		
Ova	I		•								•	•
MIR	ROR TYPE											
Inte	grated Lighting											
Fran	med	•	•	•	•	•	•	•	•	•	•	•
COL	ORS & FINISHES											
	Polished Stainless Steel	•	•	•							•	
S	Brushed Pewter				•	•	•		•	•		•
SHE	Brass	•	•					•				
METAL FINISHES	Aged Brass			•	•	•	•		•	•		•
Ţ	Bronze					•						
ETA	Antique Bronze						•				•	
Σ	Iron Black				•	•	•					
	Matte Black	•	•	•								
ORI	ENTATION											
Port	trait	•	•	•	•	•	•	•	•	•	•	•
Lan	dscape	•	•	•	•	•	•					
LEA	D TIME											
2 W	eeks	•	•	•	•	•	•	•	•	•	•	•



CABINETS

VANITIES

CRAFT SERIES VANITIES WORKSHEET

robern.com/craft-series

Example Model:	(С	V	SM	36	221	87
		c 	v				
Product Line	C = Craft Series						
Category	V = Vanity	J					
Collection	AL = Alisal BE = Bergman BO = Bodo HE = Helden RO = Rosebrook SE = Sendai SK = Skaarsgard SM = Islamorada SN = Sinca™ WI = Willowmere WY = Wyndale						
Width	24 = 24" (Sendai, Islamorada and Sinca 30 = 30" (Islamorada and Sinca™ only 36 = 36" 48 = 48" (Islamorada and Sinca™ only 56 = 56" (Alisal and Rosebrook only) 60 = 60" (Sendai, Helden, Bergman, S Bodo and Sinca™ only) 72 = 72" (Willowmere and Wyndale on)) kaars					
Wood Finish	201 = Natural Gray (Sendai and Bergn 202 = Greige Oak (Alisal only) 203 = Light Gray Oak (Bodo only) 204 = Rustic Oak (Helden and Skaarsg 205 = Gray Oak (Rosebrook only) 206 = Light Burnt Oak (Bodo only) 207 = Honey Oak (Wyndale only) 208 = Light Oak (Rosebrook only) 209 = Weathered Oak (Alisal only) 210 = Weathered Oak Drift (Willowme 212 = Dark Burnt Oak (Wyndale only) 213 = Drifted Matte Brown (Willowme 215 = Matte Black Oak (Sendai and Be 217 = White Oak (Sinca™ only) 218 = Walnut (Sinca™ only) 220 = Sand (Islamorada only)	gard o	only) nly) ly)	y)			
Metal Finish	 68 = Iron Black (Willowmere only) 69 = Brushed Pewter (Sendai, Bergma Alisal, Rosebrook, and Wyndale only) 87 = Aged Brass (Islamorada, Sendai, Rosebrook, and Wyndale only) 88 = Antique Bronze (Skaarsgard, Alis 	Bergr	man,		e only)		



CRAFT SERIES LINEN CABINETS WORKSHEET

C S SK 2080 204 69 C S SK 2080 204 69

	C S 2080
Product Line	C = Craft Series
Category	S = Storage
Collection	SE = Sendai
	SK = Skaarsgard
	SM = Islamorada
	SN = Sinca™
Dimension	2080 = 20" × 80"
Wood Finish	201 = Natural Gray (Sendai only)
	204 = Rustic Oak (Skaarsgard only)
	215 = Matte Black Oak (Sendai only)
	217 = White Oak (Sinca™ only)
	218 = Walnut (Sinca™ only)
	220 =Sand (Islamorada only)
	221 = Nori (Islamorada only)
Metal Finish	69 = Brushed Pewter (Sendai, Skaarsgard and only)
	87 = Aged Brass (Islamorada, Sendai and only)

88 = Antique Bronze (Skaarsgard only)



6

robern.com/craft-series

BERGMAN™ VANITIES



ROUNDED OAK PANELING, CONTRASTING METAL FINISHES, AND STAINLESS STEEL SLEIGH LEGS PAY HOMAGE TO VINTAGE HOLLYWOOD GLAM.



Scan here to see the full Bergman collection

DIMENSIONS & WEIGHT

Dimensions (W X H):

• 35-1/8" x 32-1/8" (911 mm x 835 mm)

Net Weight: 72 lbs

CONFIGURABLE OPTIONS

Colors & Finishes:

 Natural Gray with Brushed Pewter, Matte Black Oak with Aged Brass

FEATURES & BENEFITS

- Interior storage includes a full drawer and spacious open shelf
- Drawers include removable glass dividers for enhanced storage features
- · Rounded oak doors with curved metal edge detail
- Stainless steel sleigh legs
- Solid stainless steel pulls
- Complements the sophisticated design elements of the Craft Series medicine cabinets and mirrors

CONSTRUCTION

- Solid wood and veneer construction
- Full plywood back panel, no cutout
- Dovetailed drawers
- Adjustable Blum soft-close hinges with 95-degree opening
- Adjustable Blum slow-close full-extension drawer slides
- Durable, moisture resistant polyurethane finish
- Adjustable leveling feet

INSTALLATION

- This installation may require more than one person
- Vanity Tops with sink sold separately

VANITIES



robern.com/craft-series

BERGMAN™ VANITIES





ALISAL™ VANITIES



RELAXED AND CONTEMPORARY WITH AN INDUSTRIAL EDGE



Scan here to see the full Alisal collection

DIMENSIONS & WEIGHT

Dimensions (W X H):

- 36" x 33-1/8" (914 mm x 860 mm)
- 56" x 33-1/8" (1,422 mm x 860 mm)

Depth: 23" (584 mm)

Net Weight: 121 - 220 lbs

CONFIGURABLE OPTIONS

Colors & Finishes:

 Greige Oak with Brushed Pewter, Weathered Oak with Antique Bronze

FEATURES & BENEFITS

- · Relaxed and contemporary with an industrial edge
- Top drawers are false front, middle and bottom drawers are plumbing drawers
- Removable glass drawer dividers included
- Stainless steel sleigh legs are a high-quality, hand-welded single solid piece
- · Visually striking dimensional drawer fronts with dovetailed drawers
- Horizontal grain match for design consistency

CONSTRUCTION

- Solid wood and veneer construction with integrated stainless steel metalwork
- Full plywood back panel, no cutout
- Dovetailed drawers
- Adjustable Blum slow-close full-extension drawer slides
- Durable, moisture resistant polyurethane finish
- · Adjustable leveling feet

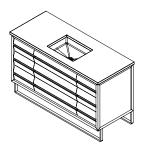
INSTALLATION

- This installation may require more than one person
- · Vanity Tops and sink sold separately



ALISAL™ VANITIES

DESCRIPTION / UPGRADE OPTIONS	PRICE USD	PRICE CAD
35" x 32-1/8" x 22-1/2"		
Greige Oak with Brushed Pewter		
Vanity Base Only	\$5,229	\$6,949
Weathered Oak with Antique Bronze		
Vanity Base Only	\$5,229	\$6,949
	35" x 32-1/8" x 22-1/2" Greige Oak with Brushed Pewter Vanity Base Only Weathered Oak with Antique Bronze	35" x 32-%" x 22-½" Greige Oak with Brushed Pewter Vanity Base Only \$5,229 Weathered Oak with Antique Bronze



	55" x 32-1/8" x 22-1/2"		
	Greige Oak with Brushed Pewter		
CVAL5620269	Vanity Base Only	\$7,529	\$9,999
	Weathered Oak with Antique Bronze		
CVAL5620988	Vanity Base Only	\$7,529	\$9,999



ROSEBROOK" VANITIES

ROSEBROOK VARITIES



TASTEFUL, TIMELESS ALLURE OF PARISIAN DESIGN



Scan here to see the full Rosebrook collection

DIMENSIONS & WEIGHT

Dimensions (W X H):

- 36" x 33-13/16" (914 mm x 859 mm)
- 56" x 33-13/16" (1,422 mm x 859 mm)

Depth: 23" (584 mm) Net Weight: 93 - 225 lbs

CONFIGURABLE OPTIONS

Colors & Finishes:

Light Oak with Aged Brass,
 Gray Oak with Brushed Pewter

FEATURES & BENEFITS

- Inspired by the timeless sophistication of classic Parisian interiors
- Subtle, diagonal woodgrain panel detailing and bow-front doors soften the classic vanity design
- Two doors and one adjustable plumbing shelf for the 36" W; four doors and two adjustable plumbing shelves for the 56" W
- Stainless steel drawer pulls, endcaps, and metal inlay details provide dramatic contrast

CONSTRUCTION

- Solid wood and veneer construction with hand applied metal inlay in stainless steel
- Full MDF back panel
- · Adjustable Blum slow-close full-extension drawer slides
- · Durable, moisture resistant polyurethane finish
- · Adjustable leveling feet

INSTALLATION

- This installation may require more than one person
- · Vanity Tops and sink sold separately



MAGNIFICATION MIRRORS

robern.com/craft-series

ROSEBROOK VANITIES

 MODEL
 DESCRIPTION / UPGRADE OPTIONS
 PRICE USD
 PRICE CAD

 35-¾" x 32-⅓6" x 22-⅙"
 Fand the state of th



55-¾" x 32-1¾16" x 22-1½"		
Gray Oak with Brushed Pewter		
Vanity Base Only	\$6,729	\$8,949
Light Oak with Aged Brass		
Vanity Base Only	\$6,729	\$8,949
	Gray Oak with Brushed Pewter Vanity Base Only Light Oak with Aged Brass	Gray Oak with Brushed Pewter Vanity Base Only \$6,729 Light Oak with Aged Brass





WYNDALE" VANITIES

robern.com/craft-series



MID-CENTURY MODERN MINIMALISM



Scan here to see the full Wyndale collection

DIMENSIONS & WEIGHT

Dimensions (W X H):

- 36" x 33-%" (914 mm x 860 mm)
- 72" x 33-7/8" (1,829 mm x 860 mm)

Depth: 23" (584 mm) Net Weight: 110 - 236 lbs

CONFIGURABLE OPTIONS

Colors & Finishes:

· Honey Oak with Aged Brass, Dark Burnt Oak with Brushed Pewter

FEATURES & BENEFITS

- The reeded vertical lines epitomizes mid-century modern design principles
- Two doors and one adjustable plumbing shelf for the 36" W; four doors and drawers and two adjustable plumbing shelves for the 72" W
- Ribbed detailing on door and drawer fronts
- Mid-century inspired tapered legs with a distinctive reveal detail
- Organically shaped oval knobs add contrast to the mid-century design

CONSTRUCTION

- · Solid wood and veneer construction
- Full plywood back panel, no cutout
- Adjustable Blum soft-close hinges with 110-degree opening
- Durable, moisture resistant polyurethane finish
- · Adjustable leveling feet

INSTALLATION

- This installation may require more than one person
- · Vanity Tops and sink sold separately



VANITIES

MAGNIFICATION MIRRORS

robern.com/craft-series

WYNDALE" VANITIES

MODEL	DESCRIPTION / UPGRADE OPTIONS	PRICE USD	PRICE CAD
	35" x 32-1/8" x 22-1/2"		
	Honey Oak with Aged Brass		
CVWY3620787	Vanity Base Only	\$4,449	\$5,929
	Dark Burnt Oak with Brushed Pewter		
CVWY3621269	Vanity Base Only	\$4,449	\$5,929



	71" x 32-1/2"		
	Honey Oak with Aged Brass		
CVWY7220787	Vanity Base Only	\$8,599	\$11,429
	Dark Burnt Oak with Brushed Pewter		
CVWY7221269	Vanity Base Only	\$8,599	\$11,429

SENDAI" VANITIES AND LINEN CABINETS





THE WARMTH OF TEXTURED WOOD CONTRASTS WITH BOLD METALWORK FOR A BALANCED, HARMONIOUS DESIGN.



Scan here to see the full Sendai collection

DIMENSIONS & WEIGHT

Vanity Dimensions ($W \times H \times D$):

- 23" x 33-½6" x 22-5%" (584 mm x 839 mm x 574 mm)
- 29" x 33-1/16" x 22-5/8" (763 mm x 839 mm x 574 mm)
- 35" x 33-1/16" x 22-5%" (888 mm x 839 mm x 574 mm)
- 47"x 33-1/16" x 22-5/4" (1193 mm x 839 mm x 574 mm)
- 59" x 33-1/16" x 22-5%" (1498 mm x 839 mm x 574 mm)

Linen Cabinet Dimensions $(W \times H \times D)$:

• 20" x 80" x 16" (508 mm x 2032 mm x 406 mm)

Net Weight: 72 - 127 lbs

CONFIGURABLE OPTIONS

Colors & Finishes:

 Natural Gray with Brushed Pewter, Matte Black Oak with Aged Brass

FEATURES & BENEFITS

- Vanity top and bottom drawers are plumbing drawers; open storage on bottom shelf
- Linen cabinet features three shelves for open storage and two storage drawers
- Beautiful integration of metal and solid wood construction
- Statement-making integrated chamfer design pulls
- Stainless steel framing and legs with aged finish coordinate with our collection of metal framed medicine cabinets and mirrors

CONSTRUCTION

- · Full plywood back panel, no cutout
- Dovetailed drawers
- Adjustable Blum slow-close full-extension drawer slides
- Durable, moisture resistant polyurethane finish
- · Adjustable leveling feet

INSTALLATION

- This installation may require more than one person
- · Vanity Tops with sink sold separately



SENDAI™ VANITIES AND LINEN CABINETS

MODEL

CVSE3620169D

CVSE3621587D

robern.com/craft-series

PRICE USD PRICE CAD

\$5,929

\$5,929

\$7,879

\$7,879



	24"W × 34"H × 23"D, Single Vanity		
	Natural Gray with Brushed Pewter		
CVSE2420169D	Vanity Base Only (23" W \times 32- $\frac{1}{8}$ " H \times 22- $\frac{1}{2}$ " D)	\$5,029	\$6,699
	Matte Black Oak with Aged Brass		
CVSE2421587D	Vanity Base Only (23" W × 32-1/8" H × 22-1/2" D)	\$5,029	\$6,699
	30"W × 34"H × 23"D, Single Vanity		

DESCRIPTION / UPGRADE OPTIONS



CVSE3021587D	Vanity Base Only (29" W \times 32- $\frac{1}{2}$ " H \times 22- $\frac{1}{2}$ " D)	\$5,149	\$6,849
	36" W × 34" H × 23" D, Single Vanity		
	Natural Gray with Brushed Pewter		

Vanity Base Only (35" W \times 32- $\frac{1}{2}$ " H \times 22- $\frac{1}{2}$ " D)

Vanity Base Only (35" W × 32-1/2" D)

Matte Black Oak with Aged Brass

Matte Black Oak with Aged Brass

48" W × 34" H × 23" D, Single Vanity



	Matte Black Oak with Aged Brass		
CVSE4821587D	Vanity Base Only (47" W \times 32- $\frac{7}{8}$ " H \times 22- $\frac{1}{2}$ " D)	\$7,079	\$9,429
	60" W × 34" H × 23" D, Double Vanity		
	Natural Gray with Brushed Pewter		
CVSE6020169D	Vanity Base Only (59" W \times 32- $\frac{7}{8}$ " H \times 22- $\frac{1}{2}$ " D)	\$8,349	\$11,099
	Matte Black Oak with Aged Brass		
CVSE6021587D	Vanity Base Only (59" W × 32-1/8" H × 22-1/2" D)	\$8,349	\$11,099



	20"W × 80"H × 16"D		
CSSE208020169	Natural Gray with Brushed Pewter	\$6,079	\$8,079
CSSE208021587	Matte Black Oak with Aged Brass	\$6,079	\$8,079





WILLOWMERE" VANITIES



SUBSTANTIAL FEEL OF HEIRLOOM-LIKE FURNITURE



Scan here to see the full Willowmere collection

DIMENSIONS & WEIGHT

Dimensions (W X H):

- 36" x 33-1/8" (914 mm x 860 mm)
- 72" x 33-1/8" (1,829 mm x 860 mm)

Depth: 23" (584 mm) Net Weight: 110 - 210 lbs

CONFIGURABLE OPTIONS

Colors & Finishes:

 Weathered Oak Drift with Antique Bronze, Drifted Matte Brown with Iron Black

FEATURES & BENEFITS

- The elegant sophistication for the ultimate bathroom retreat
- Two doors with one adjustable plumbing shelf for the 36" W; four doors with two adjustable plumbing shelves for the 72" W
- Distinctive mitered raised panel doors with matching raised panel sides
- Stainless steel ring pulls and endcaps add subtle ornamentation to the classic silhouette

CONSTRUCTION

- Solid wood and veneer construction
- Full plywood back panel, no cutout
- Adjustable Blum soft-close hinges with 110-degree opening
- Durable, moisture resistant polyurethane finish
- Adjustable leveling feet

INSTALLATION

- This installation may require more than one person
- Vanity Tops and sink sold separately

VANITIES



robern.com/craft-series

WILLOWMERE" VANITIES

MODEL	DESCRIPTION / UPGRADE OPTIONS	PRICE USD	PRICE CAD
	35" x 32-1/8" x 22-1/2"		
	Weathered Oak Drift with Antique Bronze		
CVWI3621088	Vanity Base Only	\$3,999	\$5,329
	Drifted Matte Brown with Iron Black		
CVWI3621368	Vanity Base Only	\$3,999	\$5,329



71" x 32-1/2" x 22-1/2"		
Weathered Oak Drift with Antique Bronze		
Vanity Base Only	\$6,279	\$8,349
Drifted Matte Brown with Iron Black		
Vanity Base Only	\$6,279	\$8,349
	Weathered Oak Drift with Antique Bronze Vanity Base Only Drifted Matte Brown with Iron Black	Weathered Oak Drift with Antique Bronze Vanity Base Only \$6,279 Drifted Matte Brown with Iron Black



SKAARSGARD™ VANITIES AND LINEN CABINETS





LIGHT OAK, BRUSHED METAL, AND SUBTLE MITERED CORNERS REFLECT THE CLEAN SIMPLICITY OF NORDIC DESIGN.



Scan here to see the full Skaarsgard collection

DIMENSIONS & WEIGHT

Vanity Dimensions (W \times H \times D):

- 23-5%" × 28-3/16" × 22-3/4" (600 mm x 715 mm x 579 mm)
- 29-5%" × 28-3/16" × 22-3/4" (752 mm x 715 mm x 579 mm)
- 47-5%" × 28-3/16"" × 22-3/4" (1209 mm x 715 mm x 579 mm)

Linen Cabinet Dimensions $(W \times H \times D)$:

• 20" x 80" x 16" (508 mm x 2032 mm x 406 mm)

Net Weight: 72 - 127 lbs

FEATURES & BENEFITS

- Available in Rustic Oak with Brushed Pewter finish
- Vanity top and bottom drawers are plumbing drawers; open storage on bottom shelf

- Vanity drawers include removable glass dividers for enhanced storage features
- Linen cabinet features three shelves for open storage and three drawers for closed storage
- Three-way mitered joinery on vanity frame
- · Mitered thin frame drawer detail
- Complements the sophisticated design elements of the Craft Series medicine cabinets and mirrors

CONSTRUCTION

- · Solid wood and veneer construction
- · Full plywood back panel, no cutout
- · Dovetailed drawers
- Pre-installed solid stainless steel hardware
- Adjustable Blum slow-close full-extension drawer slides
- · Durable, moisture resistant polyurethane finish
- · Adjustable leveling feet

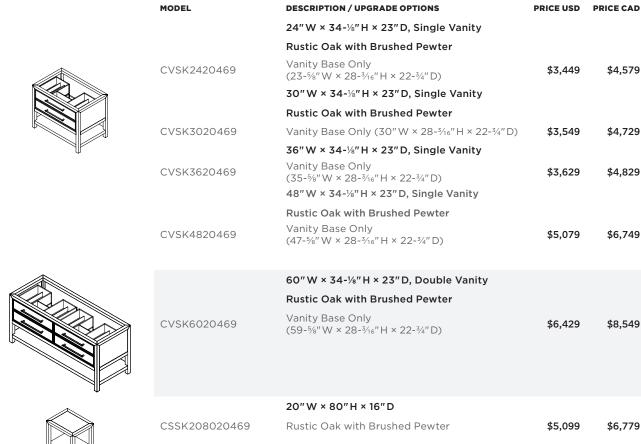
INSTALLATION

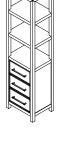
- This installation may require more than one person
- Vanity Tops with sink sold separately



robern.com/craft-series

SKAARSGARD" VANITIES AND LINEN CABINETS





robern.com/craft-series

BODO[™] VANITIES



AN OPEN-CONSOLE TRUSS BEAM DESIGN EVOKES THE RUGGED BEAUTY OF A MODERN SKI RETREAT.



Scan here to see the full Bodo collection

DIMENSIONS & WEIGHT

Dimensions (W X H):

- 35-5%" x 28-1%" (905 mm x 714 mm)
- 59-5%" x 28-7%" (1515 mm x 714 mm)

Depth: 22-¾" (578 mm) Net Weight: 72 - 127 lbs

CONFIGURABLE OPTIONS

Colors & Finishes:

• Light Gray Oak, Light Burnt Oak

FEATURES & BENEFITS

- Open storage shelf with truss beam design
- 4-inch leg side profile
- Complements the sophisticated design elements of the Craft Series medicine cabinets and mirrors

CONSTRUCTION

- Solid wood and veneer construction
- Durable, moisture resistant polyurethane finish
- Adjustable leveling feet

- This installation may require more than one person
- · Vanity Tops with sink sold separately



MAGNIFICATION MIRRORS

BODO™ VANITIES robern.com/craft-series

	MODEL	DESCRIPTION / UPGRADE OPTIONS	PRICE USD	PRICE CAD
		36"W × 34-1/8"H × 23"D, Single Vanity		
		Light Gray Oak		
	CVBO36203	Vanity Base Only (35-5/8" W \times 28-1/8" H \times 22-3/4" D)	\$3,629	\$4,829
		Light Burnt Oak		
	CVBO36206	Vanity Base Only (35-%"W × 28-%"H × 22-¾"D)	\$3,629	\$4,829
1 ////				



	$60"W\times34-\%"H\times23"D$, Double Vanity		
	Light Gray Oak		
CVBO60203	Vanity Base Only (59-5%" W × 28-1%" H × 22-3%" D)	\$4,399	\$5,849
	Light Burnt Oak		
CVBO60206	Vanity Base Only (59-5%" W \times 28-1%" H \times 22-3%" D)	\$4,399	\$5,849



HELDEN[™] VANITIES

robern.com/craft-series

CREATE A LIGHT AND AIRY COASTAL AESTHETIC WITH HELDEN'S SOFT CURVES, CARVED DRAWER PULLS, AND MINIMALIST FLOATING INSTALLATION.





Scan here to see the full Helden collection

VANITY DIMENSIONS (W × H × D):

Dimensions (W X H):

• 35" x 19-¼" x 22-½" (888 mm x 488 mm x 571 mm)

Net Weight: 127 lbs

• 59" x 19-¼" x 22-½" (1498 mm x 488 mm x 571 mm)

Net Weight: 187 lbs

CONFIGURABLE OPTIONS

Colors & Finishes:

Rustic Oak

FEATURES & BENEFITS

- Vanity top and bottom drawers are plumbing drawers
- Drawers include removable glass dividers for enhanced storage features
- · Rounded vanity frame with decorative parting line details
- Minimalist floating installation with carved, integrated drawer pulls
- Easy cleaning and space saving design
- Complements the sophisticated design elements of the Craft Series medicine cabinets and mirrors

CONSTRUCTION

- Solid wood and veneer construction
- Full plywood back panel, no cutout
- Dovetailed drawers
- Adjustable Blum slow-close full-extension drawer slides
- · Durable, moisture resistant polyurethane finish
- Solid steel mounting brackets

- This installation may require more than one person
- · Vanity Tops with sink sold separately



MAGNIFICATION MIRRORS



robern.com/craft-series

HELDEN[™] VANITIES

MODEL	DESCRIPTION / UPGRADE OPTIONS	PRICE USD	PRICE CAD
	36"W × 34-1/8"H × 23"D, Single Vanity		
	Rustic Oak		
CVHE36204D	Vanity Base Only (35"W × 19-¼"H × 22-½"D)	\$4,149	\$5,529
	60" W × 20-3/6" H × 23" D, Double Vanity		
	Rustic Oak		
CVHE60204D	Vanity Base Only (59" W \times 19- $\frac{1}{4}$ " H \times 22- $\frac{1}{2}$ " D)	\$6,699	\$8,899



ISLAMORADA" VANITIES AND LINEN CABINETS





CREATE AN ELEVATED PERSONAL RETREAT WITH STATEMENT-MAKING STORAGE INSPIRED BY ART DECO DESIGN.



Scan here to see the full Islamorada collection

DIMENSIONS & WEIGHT

Vanity Dimensions ($W \times H \times D$):

- 24" × 32-1/8" × 21-1/2" (610 mm × 835 mm × 546 mm)
- 30" × 32-1/2" × 21-1/2" (762 mm × 835 mm × 546 mm)
- 36" × 32-1/8" × 21-1/2" (915 mm × 835 mm × 546 mm)
- 48" × 32-7₈" × 21-1₂" (1219 mm × 835 mm × 546 mm)

Linen Cabinet Dimensions $(W \times H \times D)$:

• 20" × 80" × 16" (508 mm × 2032 mm × 406 mm)

Net Weight: 72 - 127 lbs

CONFIGURABLE OPTIONS

Colors & Finishes:

Sand with Aged Brass,
 Nori with Aged Brass

FEATURES & BENEFITS

- Vanity interior storage includes adjustable shelving with plumbing clearance
- Linen cabinet features three shelves for open storage and an interior adjustable shelf
- Distinct stepped design accents on handles and legs
- Complements the sophisticated design elements of the Craft Series medicine cabinets and mirrors

CONSTRUCTION

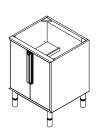
- Engineered wood and plywood construction
- Full plywood back panel, no cutout
- Pre-installed corrosion resistant decorative hardware
- Adjustable Blum soft-close hinges with 110-degree opening
- Adjustable leveling feet

- This installation may require more than one person
- Vanity Tops with sink sold separately

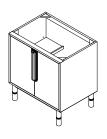


ISLAMORADA™ VANITIES AND LINEN CABINETS

robern.com/craft-series



MODEL DESCRIPTION / UPGRADE OPTIONS		PRICE USD	PRICE CAD
	24"W × 34"H × 23"D, Single Vanity		
	Sand with Aged Brass		
CVSM2422087	24" W x 32-1/8" H x 21-1/2" D, Vanity Base Only	\$2,979	\$3,949
	Nori with Aged Brass		
CVSM2422187	24" W x 32-1/8" H x 21-1/2" D, Vanity Base Only	\$2,979	\$3,949



	30" W × 34" H × 23" D, Single Vanity		
	Sand with Aged Brass		
CVSM3022087	30" W x 32-1/8" H x 21-1/2" D, Vanity Base Only	\$3,079	\$4,099
	Nori with Aged Brass		
CVSM3022187	30" W x 32- $\frac{7}{8}$ " H x 21- $\frac{1}{2}$ " D, Vanity Base Only	\$3,079	\$4,099

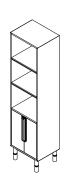


	Sand with Aged Brass		
CVSM3622087	36" W x 32- $\frac{7}{6}$ " H x 21- $\frac{1}{2}$ " D, Vanity Base Only	\$3,329	\$4,429
	Nori with Aged Brass		
CVSM3622187	36" W x 32- $\frac{7}{8}$ " H x 21- $\frac{1}{2}$ " D, Vanity Base Only	\$3,229	\$4,429

 $36"W \times 34"H \times 23"D$, Single Vanity



4	8" W × 34" H × 23" D, Single Vanity		
S	and with Aged Brass		
18 /	· · · · · · · · · · · · · · · · · · ·	\$5,149	\$6,849
N	ori with Aged Brass		
8 /	· · · · · · · · · · · · · · · · · · ·	\$5,149	\$6,849
	087 4 V N	Vanity Base Only Nori with Aged Brass 48" W x 32-7/6" H x 21-7/6" D	48" W x 32-½" H x 21-½" D, Vanity Base Only Nori with Aged Brass 48" W x 32-½" H x 21-½" D, \$5,149



	20"W × 80"H × 16"D		
CSSM208022087	Sand with Aged Brass	\$3,999	\$5,479
CSSM208022187	Nori with Aged Brass	\$3,999	\$5,479

SINCA™ VANITIES AND LINEN CABINETS





VERTICAL LOUVERS AND RICH WOOD FINISHES ADD WARMTH, TEXTURE, AND THE TIMELESS APPEAL OF MIDCENTURY DESIGN.



Scan here to see the full Sinca™ collection

DIMENSIONS & WEIGHT

Vanity Dimensions (W x H x D):

- 24-1/4" x 32-1/8" x 21-1/2" (616 mm x 835 mm x 546 mm)
- 30" x 32-1/8" x 21-1/2" (762 mm x 835 mm x 546 mm)
- 36" x 32-1/2" x 21-1/2" (915 mm x 835 mm x 546 mm)
- 48" x 32-1/8" x 21-1/2" (1219 mm x 835 mm x 546 mm)
- 60" x 32-1/8" x 21-1/2" (1524 mm x 835 mm x 546 mm)

Linen Cabinet Dimensions $(W \times H \times D)$:

20" x 80" x 16" (508 mm x 2032 mm x 406 mm)

CONFIGURABLE OPTIONS

Net Weight: 72 - 127 lbs

Colors & Finishes:

• White Oak, Walnut

FEATURES & BENEFITS

- · Vanity interior storage includes adjustable shelving with plumbing clearance
- · Linen cabinet features three shelves for open storage and an interior adjustable shelf
- · Distinct louvered door front details
- Taper legs with stretcher support for increased strength
- · Complements the sophisticated design elements of the Craft Series medicine cabinets and mirrors

CONSTRUCTION

- · Solid wood and veneer construction
- · Full plywood back panel, no cutout
- · Adjustable Blum soft-close hinges with 92-degree opening
- · Adjustable leveling feet

- This installation may require more than one person
- Vanity Tops with sink sold separately



SINCA™™ VANITIES AND LINEN CABINETS

	MODEL	DESCRIPTION / UPGRADE OPTIONS	PRICE USD	PRICE CAD
		24"W × 34"H × 23"D, Single Vanity		
		White Oak		
	CVSN24217	24" W x 32-7/8" H x 21-1/2" D, Vanity Base Only	\$2,879	\$3,949
		Walnut		
	CVSN24218	24" W x 32- $\frac{7}{8}$ " H x 21- $\frac{7}{2}$ " D, Vanity Base Only	\$2,979	\$3,949
		30"W × 34"H × 23"D, Single Vanity		
		White Oak		
	CVSN30217	30" W x 32-7/8" H x 21-1/2" D, Vanity Base Only	\$3,079	\$4,099
		Walnut		
	CVSN30218	30" W x 32- $\frac{1}{2}$ " H x 21- $\frac{1}{2}$ " D, Vanity Base Only	\$3,079	\$4,099
		36"W × 34"H × 23"D, Single Vanity		
		White Oak		
	CVSN36217	36" W x 32-1/8" H x 21-1/2" D, Vanity Base Only	\$3,329	\$4,429
		Walnut		
	CVSN36218	36" W x 32- $\frac{7}{8}$ " H x 21- $\frac{1}{2}$ " D, Vanity Base Only	\$3,329	\$4,429
		48" W × 34" H × 23" D, Single Vanity		
		White Oak		
	01/01/40047	48" W x 32-1/8" H x 21-1/2" D,	4	44.44
	CVSN48217	Vanity Base Only	\$5,149	\$6,849
		Walnut		
	CVSN48218	48" W x 32- $\frac{7}{8}$ " H x 21- $\frac{1}{2}$ " D, Vanity Base Only	\$5,149	\$6,849
V				
		60"W × 34"H × 23"D, Double Vanity		
		White Oak		
	CVSN60217	60" W x 32-1/8" H x 21-1/2" D, Vanity Base Only	\$5,799	\$7,699
		Walnut		
	CVSN60218	60" W x 32- $\frac{1}{2}$ " H x 21- $\frac{1}{2}$ " D, Vanity Base Only	\$5,799	\$7,699
V				
		20"W × 80"H × 16"D		
	CSSN2080217	White Oak	\$3,999	\$5,479
	CSSN2080218	Walnut	\$3,999	\$5,479



robern.com/craft-series

MODEL	DESCRIPTION / UPGRADE OPTIONS	PRICE USD	PRICE CAD
	For Sendai		
Center Sink	24" W × 1-1/8" H × 23" D		
TA24UCO93-8CS1	White Zeus Extreme Vanity Top	\$1,799	\$2,399
TA24UCO96-8CS1	Pietra Vanity Top	\$1,949	\$2,599
TA24UCO97-8CS1	Calypso Vanity Top	\$2,029	\$2,699
TA24UCO100-8CS1	Eternal Calacatta Gold Vanity Top	\$2,029	\$2,699
TA24UCO95-8CS1	Eternal Marquina Vanity Top	\$2,279	\$3,029
	For Skaarsgard		
Center Sink	24"W × 1-1/8"H × 23"D		
TA24MCO102-8CS8	Matte White Integrated Basin	\$1,979	\$2,629
	For Sinca™ and Islamorada		
Center Sink	25" W × 22" D × 3/4" Thick		
TB25UCO90-1	Lava Black, Single-Hole	\$1,879	\$2,499
TB25UCO90-8	Lava Black, Three-Hole	\$1,879	\$2,499
TB25UCO91-1	Stone Gray, Single-Hole	\$1,879	\$2,499
TB25UCO91-8	Stone Gray, Three-Hole	\$1,879	\$2,499
TB25UCO92-1	Quartz White, Single-Hole	\$1,999	\$2,649
TB25UCO92-8	Quartz White, Three-Hole	\$1,999	\$2,649
TB25UCO93-1	White Zeus Extreme, Single-Hole	\$2,399	\$3,199
TB25UCO93-8	White Zeus Extreme, Three-Hole	\$2,399	\$3,199
TB25UCO94-1	Lyra, Single-Hole	\$2,399	\$3,199
TB25UCO94-8	Lyra, Three-Hole	\$2,399	\$3,199
Center Sink	31" W × 22" D × ³ / ₄ " Thick		
TB31UCO90-1	Lava Black, Single-Hole	\$1,999	\$2,649
TB31UCO90-8	Lava Black, Three-Hole	\$1,999	\$2,649
TB31UCO91-1	Stone Gray, Single-Hole	\$1,999	\$2,649
TB31UCO91-8	Stone Gray, Three-Hole	\$1,999	\$2,649
TB31UCO92-1	Quartz White, Single-Hole	\$2,099	\$2,799
TB31UCO92-8	Quartz White, Three-Hole	\$2,099	\$2,799
TB31UCO93-1	White Zeus Extreme, Single-Hole	\$2,549	\$3,399
TB31UCO93-8	White Zeus Extreme, Three-Hole	\$2,549	\$3,399
TB31UCO94-1	Lyra, Single-Hole	\$2,549	\$3,399
TB31UCO94-8	Lyra, Three-Hole	\$2,549	\$3,399
	For Skaarsgard		
Center Sink	30"W × 6"H × 23"D		
TA30MCO102-8CS8	Matte White Integrated Basin	\$2,099	\$2,799

continued on next page »

robern.com/craft-series

	MODEL	DESCRIPTION / UPGRADE OPTIONS	PRICE USD	PRICE CAD
		For Sendai		
	Center Sink	30"W × 1-1/8"H × 23"D		
	TA30UCO93-8CS1	White Zeus Extreme Vanity Top	\$2,349	\$3,129
	TA30UCO95-8CS1	Eternal Marquina Vanity Top	\$2,899	\$3,849
	TA30UCO96-8CS1	Pietra Vanity Top	\$2,549	\$3,399
	TA30UCO97-8CS1	Calypso Vanity Top	\$2,649	\$3,529
	TA30UCO100-8CS1	Eternal Calacatta Gold Vanity Top	\$2,729	\$3,629
		For Sendai, Bergman		
^	Center Sink	36"W × 1-1/8"H × 23"D		
	TA36UCO93-8CS2	White Zeus Extreme Vanity Top	\$2,479	\$3,299
	TA36UCO96-8CS2	Pietra Vanity Top	\$2,699	\$3,599
	TA36UCO97-8CS2	Calypso Vanity Top	\$2,849	\$3,799
	TA36UCO100-8CS2	Eternal Calacatta Gold Vanity Top	\$2,849	\$3,799
	TA36UCO95-8CS2	Eternal Marquina Vanity Top	\$3,129	\$4,149
		For Skaarsgard and Bodo		
	Center Sink	36"W × 6"H × 23"D		
	TA36MCO102-8CS8	Matte White Integrated Basin	\$2,199	\$2,929
		For Rosebrook		
	Center Sink	36"W × 1-1/8"H × 23"D		
	TA36UCO93-8CR1	Top, Rosebrook 36, White Zeus Extreme	\$2,529	\$3,349
	TA36UCO95-8CR1	Top, Rosebrook 36, Eternal Marquina	\$3,179	\$4,229
	TA36UCO96-8CR1	Top, Rosebrook 36, Pietra	\$2,829	\$3,749
	TA36UCO97-8CR1	Top, Rosebrook 36, Calypso	\$3,029	\$4,029
	TA36UCO100-8CR1	Top, Rosebrook 36, Eternal Calactta Gold	\$3,029	\$4,029
		For Sinca™ [™] and Islamorada		
	Center Sink	37" W × 22" D × ¾" Thick		
	TB37UCO90-1	Lava Black, Single-Hole	\$2,099	\$2,799
	TB37UCO90-8	Lava Black, Three-Hole	\$2,099	\$2,799
	TB37UCO91-1	Stone Gray, Single-Hole	\$2,099	\$2,799
	TB37UCO91-8	Stone Gray, Three-Hole	\$2,099	\$2,799
	TB37UCO92-1	Quartz White, Single-Hole	\$2,279	\$3,029
	TB37UCO92-8	Quartz White, Three-Hole	\$2,279	\$3,029
	TB37UCO93-1	White Zeus Extreme, Single-Hole	\$2,679	\$3,549
	TB37UCO93-8	White Zeus Extreme, Three-Hole	\$2,679	\$3,549
	TB37UCO94-1	Lyra, Single-Hole	\$2,679	\$3,549
	TB37UCO94-8	Lyra, Three-Hole	\$2,679	\$3,549
			-	-

continued on next page »





robern.com/craft-series

MODEL	DESCRIPTION / UPGRADE OPTIONS	PRICE USD	PRICE CAD
Center Sink	49"W × 22"D × ¾" Thick		
TB49UCO90-1	Lava Black, Single-Hole	\$2,549	\$3,399
TB49UCO90-8	Lava Black, Three-Hole	\$2,549	\$3,399
TB49UCO91-1	Stone Gray, Single-Hole	\$2,549	\$3,399
TB49UCO91-8	Stone Gray, Three-Hole	\$2,549	\$3,399
TB49UCO92-1	Quartz White, Single-Hole	\$2,679	\$3,549
TB49UCO92-8	Quartz White, Three-Hole	\$2,679	\$3,549
TB49UCO93-1	White Zeus Extreme, Single-Hole	\$3,249	\$4,329
TB49UCO93-8	White Zeus Extreme, Three-Hole	\$3,249	\$4,329
TB49UCO94-1	Lyra, Single-Hole	\$3,249	\$4,329
 TB49UCO94-8	Lyra, Three-Hole	\$3,249	\$4,329
	For For Skaarsgard		
Center Sink	48"W × 6"H × 23"D		
TA48MCO102-8CS8	Matte White Integrated Basin	\$2,549	\$3,399
	For For Sendai		
Center Sink	48"W × 1-1/8"H × 23"D		
TA48UCO93-8CS2	White Zeus Extreme Vanity Top	\$3,329	\$4,429
TA48UCO95-8CS2	Eternal Marquina Vanity Top	\$3,879	\$5,149
TA48UCO96-8CS2	Pietra Vanity Top	\$3,529	\$4,699
TA48UCO97-8CS2	Calypso Vanity Top	\$3,729	\$4,949
TA48UCO100-8CS2	Eternal Calacatta Gold Vanity Top	\$3,629	\$4,829
	For Rosebrook		
Center Sink	56"W × 1-1/8"H × 23"D		
TA56UCO93-8CR1	White Zeus Extreme Vanity Top	\$4,399	\$5,849
TA56UCO95-8CR1	Eternal Marquina Vanity Top	\$5,399	\$7,199
TA56UCO96-8CR1	Pietra Vanity Top	\$4,699	\$6,249
TA56UCO97-8CR1	Calypso Vanity Top	\$5,099	\$6,779
TA56UCO100-8CR1	Eternal Calacatta Gold Vanity Top	\$5,099	\$6,779
	For Allisal		
Center Sink	56" W × 1-½" H × 23" D		
TA56UCO93-8CS2	White Zeus Extreme Vanity Top	\$4,079	\$5,429
TA56UCO95-8CS2	Eternal Marquina Vanity Top	\$5,299	\$7,049
TA56UCO96-8CS2	Pietra Vanity Top	\$4,479	\$5,949
TA56UCO97-8CS2	Calypso Vanity Top	\$4,729	\$6,279

TA56UCO100-8CS2

continued on next page »

\$4,879

\$6,499

Eternal Calacatta Gold Vanity Top

robern.com/craft-series

	MODEL	DESCRIPTION / UPGRADE OPTIONS	PRICE USD	PRICE CAD
		For Sendai		
	Double Sink	60"W × 1-1/8"H × 23"D		
	TA60UDO93-8CS3	White Zeus Extreme Vanity Top	\$4,049	\$5,379
	TA60UDO96-8CS3	Pietra Vanity Top	\$4,429	\$5,899
	TA60UDO97-8CS3	Calypso Vanity Top	\$4,629	\$6,149
	TA60UD0100-8CS3	Eternal Calacatta Gold Vanity Top	\$4,679	\$6,229
	TA60UD095-8CS3	Eternal Marquina Vanity Top	\$5,129	\$6,829
		For Helden		
	Double Sink	60"W × 1-1/8"H × 23"D		
	TA60UDO93-8CS7	White Zeus Extreme Vanity Top	\$4,049	\$5,379
	TA60UDO96-8CS7	Pietra Vanity Top	\$4,429	\$5,899
	TA60UD097-8CS7	Calypso Vanity Top	\$4,629	\$6,149
	TA60UD0100-8CS7	Eternal Calacatta Gold Vanity Top	\$4,679	\$6,229
	TA60UDO95-8CS7	Eternal Marquina Vanity Top	\$5,129	\$6,829
		For Skaarsgard and Bodo		
	Double Sink	60"W × 6"H × 23"D		
	TA60MD0102-8CS9	Matte White Integrated Basin	\$2,979	\$3,949
	>			
\rightarrow				
		For Sinca™ and Islamorada		
	Double Sink	61" W × 22" D × ¾" Thick		
	TD 011 ID 000 1D0		4	44

		For Sinca™ and Islamorada		
	Double Sink	61" W × 22" D × 3/4" Thick		
	TB61UDO90-1D2	Lava Black, Single-Hole	\$3,299	\$4,379
	TB61UDO90-8D2	Lava Black, Three-Hole	\$3,299	\$4,379
	TB61UDO91-1D2	Stone Gray, Single-Hole	\$3,299	\$4,379
	TB61UDO91-8D2	Stone Gray, Three-Hole	\$3,299	\$4,379
	TB61UDO92-1D2	Quartz White, Single-Hole	\$3,679	\$4,899
	TB61UDO92-8D2	Quartz White, Three-Hole	\$3,679	\$4,899
	TB61UDO93-1D2	White Zeus Extreme, Single-Hole	\$4,229	\$5,629
	TB61UDO93-8D2	White Zeus Extreme, Three-Hole	\$4,229	\$5,629
	TB61UDO94-1D2	Lyra, Single-Hole	\$4,229	\$5,629
	TB61UDO94-8D2	Lyra, Three-Hole	\$4,229	\$5,629
		For Willowmere		
	Double Sink	72" W × 1-1/8" H × 23" D		
	TA72UDO93-8WM1	White Zeus Extreme Vanity Top	\$4,929	\$6,549
	TA72UDO95-8WM1	Eternal Marquina Vanity Top	\$6,199	\$8,249
	TA72UDO96-8WM1	Pietra Vanity Top	\$5,399	\$7,179
	TA72UDO97-8WM1	Calypso Vanity Top	\$5,699	\$7,579
•	TA72UDO100-8WM1	Eternal Calacatta Gold Vanity Top	\$5,879	\$7,829



	For Wyndale		
Double Sink	72"W × 1-1/8"H × 23"D		
TA72UDO93-8WD1	White Zeus Extreme Vanity Top	\$4,929	\$6,549
TA72UDO95-8WD1	Eternal Marquina Vanity Top	\$6,199	\$8,249
TA72UDO96-8WD1	Pietra Vanity Top	\$5,399	\$7,179
TA72UDO97-8WD1	Calypso Vanity Top	\$5,699	\$7,579
TA72UDO100-8WD1	Eternal Calacatta Gold Vanity Top	\$5,699	\$7,579

VANITY AND LINEN CABINET ACCESSORIES

MODEL	DESCRIPTION / UPGRADE OPTIONS	PRICE USD	PRICE CAD
	Glass Bins For all Vanities and Linen Cabinets		
GLASSBIN5.25	3-1/4" W × 5-1/4" H × 2-1/8" D	\$54	\$69
GLASSBIN6.38	4-1/8" W × 6-3/8" H × 2-1/8" D	\$54	\$69
GLASSBIN8.5	3-¼″W × 8-½″H × 2-⅓″D	\$54	\$69
	Undercounter Sink for Custom Craft Series Tops Includes Mounting Brackets		
LAV2UM-101	17-1/4" × 13" L × 5" D, White	\$529	\$729



CRAFT SERIES MEDICINE CABINETS WORKSHEET

С C 2030 SC Example Model: **D4** ND 34 **Product Line** C = Craft Series Category **C** = Cabinet **Dimensions 2030** = 20" W × 30" H (Thin Framed and Industrial Metal Cabinet only) 2034 = 20" W × 34" H (Round Corner Metal Cabinet only) 2440 = 24" W × 40" H (Thin Framed and Industrial Metal Cabinet only) **2444** = 24" W × 44" H (Round Corner Metal Cabinet only) D4 = 4"Depth Collection **ND** = Industrial Metal Cabinet **RC** = Round Corner Metal Cabinet TF = Thin Framed Metal Cabinet **34** = Iron Black with Brushed Pewter (Industrial Metal Cabinet only) Metal Finish **35** = Bronze with Aged Brass (Industrial Metal Cabinet only) 68 = Iron Black (Thin Framed Metal Cabinet only) 69 = Brushed Pewter (Thin Framed Metal Cabinet only) 83 = Matte Black (Round Corner Metal Cabinet only) 84 = Polished Stainless Steel (Round Corner Metal Cabinet only) 87 = Aged Brass (Round Corner and Thin Framed Metal Cabinet only)

SC = Standard Offering (Slow-Close Hinges)

TU = Electric Upgrade (Magnetic Strip, Interior Lighting, USB Charging Ports, Electrical Outlets, Phone Holder)



Upgrade Options

ROUND CORNER METAL MEDICINE CABINETS





SOFT CORNERS AND BRUSHED METAL FINISHES EVOKE A SENSE OF WARMTH AND BALANCE IN YOUR BATHROOM DESIGN.



Scan here to see the full Craft Series collection

DIMENSIONS

Dimensions:

- 19-¼" x 34-¼" (489 mm x 870 mm)
- 23-1/4" x 43-5/8" (591 mm x 1108 mm)

Depth: 4-3/4" (121 mm) - recessed cabinet depth

CONFIGURABLE OPTIONS

Upgrade Options:

- Standard: Slow-Close Hinges
- Electric Upgrade: Magnetic Strip, Interior Lighting, USB Charging Ports, Electrical Outlets, Phone Holder

Colors & Finishes:

 Polished Stainless Steel, Aged Brass, Matte Black

FEATURES & BENEFITS

- Soft corners and brushed metal finishes evoke a sense of warmth and balance in your bathroom design
- Cantilever Shelves feature hidden adjustment holes for a clean and custom-built appearance
- Slow-close hinges prevent

slamming, reduce wear and tear on your cabinet, and ensure a soft closure every time

- Electric Upgrade:
 - Electric Upgrade accessories designed in a complementary color to match interior and coordinates together for optimal storage and functionality solutions
 - Power when and where you need it most with PORTRAY Electric
 Upgrade, featuring two USB charging ports (total output 4.2 A, 5V)
 and one 15A, 120VAC tamper resistant outlet (2 plugs), to provide
 power for items such as electric razors and curling irons. Location of
 USB charging ports and outlet is customer configurable (left or right
 side of accessory)
 - Interior cabinet light turns on when the door is open and off when it
 is closed, making it easy to find items even when your room is dark.
 The sensor controlled, low wattage interior LED light is available with
 the PORTRAY Electric Upgrade and features a warm white (3000K)
 for a relaxing tone
 - Phone holder is available on the front of the PORTRAY Electric
 Upgrade by providing a shelf to house the phone while plugged into
 the USB charging port
 - Magnetic Storage area on the PORTRAY Electric Upgrade allows for convenient access to small metal implements and to simplify your daily routine with quick access. Location of magnetic storage is customer configurable (left or right side of accessory)
- Constructed to operate in high humidity or damp spaces. PORTRAY Electric Upgrade is ETL Certified for damp locations to UL 1598, CSA Standard C22.2, No. 68

CONSTRUCTION

- Durable rust-free anodized aluminum and glass construction resists intense moisture, ensuring long-lasting beauty
- · Satin anodized aluminum body with a subtle gray interior



robern.com/craft-series



ROUND CORNER METAL MEDICINE CABINETS

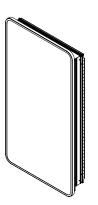
- Three-mirror design provides a mirror on the inside rear of the cabinet and both sides of the door simplifying the daily routine by providing access to personal items with the use of the mirror at the same time
- Door opening angle 155 degrees: Blum 3-way adjustable slow-close concealed hinges with a built-in feature to ease the door closed silently
- · Configure the interior of your cabinet to accommodate essential items of varying heights, from electric toothbrushes to your favorite fragrance with 1/4" clear glass adjustable shelving at 1" (51 mm) increments: 3 shelves for 34" H and 4 shelves for 44" H
- Salt Spray Testing (ASTM Standard) for 300 hours to ensure durability
- Cass Testing copper test (simulate whole life of product) accelerated age testing

INSTALLATION

- This installation may require more than one person
- Recessed installation only hardware included
- Recessed cabinets project 1" from wall must be recessed no less than 3-3/4"
- All cabinets are reversible, allowing the customer to choose orientation for hinges



MODEL	DESCRIPTION / UPGRADE OPTIONS 20" W × 34" H × 4" D	PRICE USD	PRICE CAD
CC2034D4RC83SC	$(19-\frac{1}{4}\text{"W} \times 34-\frac{1}{4}\text{"H} \times 4-\frac{3}{4}\text{"D})$ Matte Black. Slow-Close	\$1.579	\$2,099
CC2034D4RC83TU	Matte Black, Slow-Close Matte Black, Electric	\$1,899	\$2,099
CC2034D4RC84SC	Polished Stainless Steel, Slow-Close	\$1,579	\$2,099
CC2034D4RC84TU	Polished Stainless Steel, Electric	\$1,899	\$2,529
CC2034D4RC87SC	Aged Brass, Slow-Close	\$1,579	\$2,099
CC2034D4RC87TU	Aged Brass, Electric	\$1,899	\$2,529



	24"W × 44"H × 4"D (23-1/4"W × 43-5%"H × 4-3/4"D)		
CC2444D4RC83SC	Matte Black, Slow-Close	\$1,899	\$2,529
CC2444D4RC83TU	Matte Black, Electric	\$2,229	\$2,979
CC2444D4RC84SC	Polished Stainless Steel, Slow-Close	\$1,899	\$2,529
CC2444D4RC84TU	Polished Stainless Steel, Electric	\$2,229	\$2,979
CC2444D4RC87SC	Aged Brass, Slow-Close	\$1,899	\$2,529
CC2444D4RC87TU	Aged Brass, Electric	\$2,229	\$2,979

FEATURES

Standard Offering: Slow-Close Hinges

Electric Upgrade: Magnetic Strip, Interior Lighting, USB Charging Ports, Electrical Outlets, Phone Holder



THIN FRAMED METAL MEDICINE CABINETS





STAINLESS STEEL FRAMING IS HAND-WELDED AS A SINGLE, SOLID PIECE FOR A SIMPLE SILHOUETTE THAT COMPLEMENTS ANY AESTHETIC.



Scan here to see the full Craft Series collection

DIMENSIONS

Dimensions:

- 19-1/4" x 30" (489 mm x 762 mm)
- 23-1/4" x 39-3/8" (591 mm x 1000 mm)

Depth: $4-\sqrt[3]{4}$ " (121 mm) - recessed cabinet depth

CONFIGURABLE OPTIONS

Upgrade Options:

- Standard: Slow-Close Hinges
- Electric Upgrade: Magnetic Strip, Interior Lighting, USB Charging Ports, Electrical Outlets, Phone Holder

Colors & Finishes:

 Brushed Pewter, Aged Brass, Iron Black

FEATURES & BENEFITS

- Streamlined, understated metal framing complements a wide range of design styles
- Cantilever Shelves feature hidden adjustment holes for a clean and custom-built appearance
- Slow-close hinges prevent slamming, reduce wear and tear

won your cabinet, and ensure a soft closure every time

- Electric Upgrade:
 - Electric Upgrade accessories designed in a complementary color to match interior and coordinates together for optimal storage and functionality solutions
 - Power when and where you need it most with PORTRAY Electric Upgrade, featuring two USB charging ports (total output 4.2 A, 5V) and one 15A, 120VAC tamper resistant outlet (2 plugs), to provide power for items such as electric razors and curling irons. Location of USB charging ports and outlet is customer configurable (left or right side of accessory)
 - Interior cabinet light turns on when the door is open and off when it
 is closed, making it easy to find items even when your room is dark.
 The sensor controlled, low wattage interior LED light is available with
 the PORTRAY Electric Upgrade and features a warm white (3000K)
 for a relaxing tone
 - Phone holder is available on the front of the PORTRAY Electric Upgrade by providing a shelf to house the phone while plugged into the USB charging port
 - Magnetic Storage area on the PORTRAY Electric Upgrade allows for convenient access to small metal implements and to simplify your daily routine with quick access. Location of magnetic storage is customer configurable (left or right side of accessory)
- Constructed to operate in high humidity or damp spaces. PORTRAY Electric Upgrade is ETL Certified for damp locations to UL 1598, CSA Standard C22.2, No. 68

CONSTRUCTION

- Durable rust-free anodized aluminum and glass construction resists intense moisture, ensuring long-lasting beauty
- Satin anodized aluminum body with a subtle gray interior

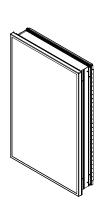


THIN FRAMED METAL MEDICINE CABINETS

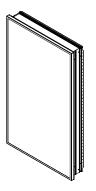
- Three-mirror design provides a mirror on the inside rear of the cabinet and both sides of the door simplifying the daily routine by providing access to personal items with the use of the mirror at the same time
- Door opening angle 155 degrees: Blum 3-way adjustable slow-close concealed hinges with a built-in feature to ease the door closed silently
- Configure the interior of your cabinet to accommodate essential items of varying heights, from electric toothbrushes to your favorite fragrance with 1/4" clear glass adjustable shelving at 1" (51 mm) increments: 3 shelves for 34" H and 4 shelves for 44" H
- Salt Spray Testing (ASTM Standard) for 300 hours to ensure durability
- · Cass Testing copper test (simulate whole life of product) accelerated age testing

INSTALLATION

- This installation may require more than one person
- Recessed installation only hardware included
- Recessed cabinets project 1" from wall must be recessed no less than 3-3/4"
- · All cabinets are reversible, allowing the customer to choose orientation for hinges



MODEL	DESCRIPTION / UPGRADE OPTIONS	PRICE USD	PRICE CAD
	20"W × 30"H × 4"D (19-¼"W × 30"H × 4-¾"D)		
CC2030D4TF68SC	Iron Black, Slow-Close	\$1,549	\$2,049
CC2030D4TF68TU	Iron Black, Electric	\$1,849	\$2,449
CC2030D4TF69SC	Brushed Pewter, Slow-Close	\$1,549	\$2,049
CC2030D4TF69TU	Brushed Pewter, Electric	\$1,849	\$2,449
CC2030D4TF87SC	Aged Brass, Slow-Close	\$1,549	\$2,049
CC2030D4TF87TU	Aged Brass, Electric	\$1,849	\$2,449



	24"W × 40"H × 4"D (23-1/4"W × 39-3/6"H × 4-3/4"D)		
CC2440D4TF68SC	Iron Black, Slow-Close	\$1,879	\$2,499
CC2440D4TF68TU	Iron Black, Electric	\$2,179	\$2,899
CC2440D4TF69SC	Brushed Pewter, Slow-Close	\$1,879	\$2,499
CC2440D4TF69TU	Brushed Pewter, Electric	\$2,179	\$2,899
CC2440D4TF87SC	Aged Brass, Slow-Close	\$1,879	\$2,499
CC2440D4TF87TU	Aged Brass, Electric	\$2,179	\$2,899

FEATURES

Standard Offering: Slow-Close Hinges

Electric Upgrade: Magnetic Strip, Interior Lighting, USB Charging Ports, Electrical Outlets, Phone Holder



INDUSTRIAL METAL MEDICINE CABINETS





BOLD CORNER ACCENTS IN CONTRASTING METAL FINISHES ADD TIMELESS. RUSTIC BEAUTY TO YOUR SPACE.



Scan here to see the full Craft Series collection

DIMENSIONS

Dimensions:

- 19-¼" x 30" (489 mm x 762 mm)
- 23-1/4" x 39-3/4" (591 mm x 1000 mm)

Depth: $4-\frac{3}{4}$ " (121 mm) - recessed cabinet depth

CONFIGURABLE OPTIONS

Upgrade Options:

- Standard: Slow-Close Hinges
- Electric Upgrade: Magnetic Strip, Interior Lighting, USB Charging Ports, Electrical Outlets, Phone Holder

Colors & Finishes:

Bronze with Aged Brass, Iron
 Black with Brushed Pewter

FEATURES & BENEFITS

- Metal framing with decorative corner bracket details
- Cantilever Shelves feature hidden adjustment holes for a clean and custom-built appearance
- Slow-close hinges prevent slamming, reduce wear and tear on your cabinet, and ensure a soft closure every time

Electric Upgrade:

- Electric Upgrade accessories designed in a complementary color to match interior and coordinates together for optimal storage and functionality solutions
- Power when and where you need it most with PORTRAY Electric Upgrade, featuring two USB charging ports (total output 4.2 A, 5V) and one 15A, 120VAC tamper resistant outlet (2 plugs), to provide power for items such as electric razors and curling irons. Location of USB charging ports and outlet is customer configurable (left or right side of accessory)
- Interior cabinet light turns on when the door is open and off when it
 is closed, making it easy to find items even when your room is dark.
 The sensor controlled, low wattage interior LED light is available with
 the PORTRAY Electric Upgrade and features a warm white (3000K)
 for a relaxing tone
- Phone holder is available on the front of the PORTRAY Electric
 Upgrade by providing a shelf to house the phone while plugged into
 the USB charging port
- Magnetic Storage area on the PORTRAY Electric Upgrade allows for convenient access to small metal implements and to simplify your daily routine with quick access. Location of magnetic storage is customer configurable (left or right side of accessory)
- Constructed to operate in high humidity or damp spaces. PORTRAY Electric Upgrade is ETL Certified for damp locations to UL 1598, CSA Standard C22.2, No. 68

CONSTRUCTION

- Durable rust-free anodized aluminum and glass construction resists intense moisture, ensuring long-lasting beauty
- · Satin anodized aluminum body with a subtle gray interior
- Three-mirror design provides a mirror on the inside rear of the cabinet and both sides of the door - simplifying the daily routine by providing access to personal items with the use of the mirror at the same time





robern.com/craft-series

INDUSTRIAL METAL MEDICINE CABINETS

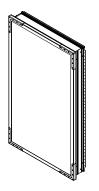
- Door opening angle 155 degrees: Blum 3-way adjustable slow-close concealed hinges with a built-in feature to ease the door closed silently
- Configure the interior of your cabinet to accommodate essential items of varying heights, from electric toothbrushes to your favorite fragrance with 1/4" clear glass adjustable shelving at 1" (51 mm) increments: 3 shelves for 34" H and 4 shelves for 44" H
- Salt Spray Testing (ASTM Standard) for 300 hours to ensure durability
- Cass Testing copper test (simulate whole life of product) accelerated age testing

INSTALLATION

- This installation may require more than one person
- Recessed installation only hardware included
- Recessed cabinets project 1" from wall must be recessed no less than 3-3/4"
- All cabinets are reversible, allowing the customer to choose orientation for hinges



MODEL	DESCRIPTION / UPGRADE OPTIONS	PRICE USD	PRICE CAD
	20"W × 30"H × 4"D (19-¼"W × 30"H × 4-¾"D)		
CC2030D4ND34SC	Iron Black with Brushed Pewter, Slow-Close	\$1,749	\$2,329
CC2030D4ND34TU	Iron Black with Brushed Pewter, Electric	\$2,079	\$2,779
CC2030D4ND35SC	Bronze with Aged Brass, Slow-Close	\$1,749	\$2,329
CC2030D4ND35TU	Bronze with Aged Brass, Electric	\$2,079	\$2,779



	24"W × 44"H × 4"D (23-¼"W × 39-¾"H × 4-¾"D)		
CC2440D4ND34SC	Iron Black with Brushed Pewter, Slow-Close	\$2,099	\$2,799
CC2440D4ND34TU	Iron Black with Brushed Pewter, Electric	\$2,399	\$3,199
CC2440D4ND35SC	Bronze with Aged Brass, Slow-Close	\$2,099	\$2,799
CC2440D4ND35TU	Bronze with Aged Brass, Electric	\$2,399	\$3,199

FEATURES

Standard Offering: Slow-Close Hinges

Electric Upgrade: Magnetic Strip, Interior Lighting, USB Charging Ports, Electrical Outlets, Phone Holder





MEDICINE CABINET ACCESSORIES

robern.com/craft-series

	MODEL	DESCRIPTION / UPGRADE OPTIONS	PRICE USD	PRICE CAD
		Accessories		
		PORTRAY [™] Electric Upgrade		
	P2ELECTRIC	3-½"W × 4-15/16"H × 3-11/16"D	\$450	\$599
		Glass Bins for all Cabinets		
	GLASSBIN5.25	3-1/4" W × 5-1/4" H × 2-1/8" D	\$54	\$69
	GLASSBIN8.5	3-1/4" W × 8-1/2" H × 2-1/8" D	\$54	\$69
		Push-to-Open Kit		
5	MPUSHKIT	³ ⁄ ₄ " W × ⁵ ⁄ ₈ " H × 3- ³ ∕ ₈ " D	\$149	\$199
		Surface-Mount Kits for 30" H Cabinets		
	MSMK30D4P	4" D	\$149	\$199
\triangleright		Surface-Mount Kits for 40"H Cabinets		
	MSMK40D4P	4" D	\$349	\$449



CRAFT SERIES MIRRORS WORKSHEET

Example Model:

C M 2040 PL 86

C M

Product Line C = Craft Series

Category M = Mirror

Dimensions 0030 = 30" Diameter (Pound Metal Mirror only)

Category	M = Mirror
Dimensions	0030 = 30" Diameter (Round Metal Mirror only)
	2030 = 20" W × 30" H (Thin Framed and Industrial
	Metal Mirrors only)
	2033 = 20" W x 33" H (Arch Framed only)
	2034 = 20" W × 34" H (Round Corner Metal Mirror only)
	2040 = 20" W x 40" H (Pill Metal only)
	2436 = 24" W × 36" H (Pivot Metal Mirror only)
	2440 = 24" W × 40" H (Thin Framed Metal, Industrial Metal
	Mixed Metal, Arch Metal, and Contour Metal Mirrors only)
	2444 = 24" W × 44" H (Round Corner Metal Mirror only)
	4740 = 47" W × 40" H (Triptych Metal Mirrors only)
Collection	A = Arch Metal Mirror
	AR = Arch Framed Mirror
	C = Round Metal Mirror
	H = Pivot Metal Mirror
	L = Contour Metal Mirror
	M = Mixed Metal Mirror
	ND = Industrial Metal Mirror
	PL = Pill Metal
	RC = Rounded Corner Metal Mirror
	T = Triptych Metal Mirror
	TF = Thin Framed Metal and Wood Mirror

Metal Finish

34 = Iron Black with Brushed Pewter (Industrial Metal Mirror only)

35 = Bronze with Aged Brass (Industrial Metal Mirror only)

68 = Iron Black (Thin Framed Metal)

69 = Brushed Pewter, Arch Metal, Triptych Metal and Contour Metal Mirrors only)

83 = Matte Black (Rounded Corner Metal Mirror, Arch Framed Mirror and Pill Metal Mirror only)

and Pili Metal Mirror only,

84 = Polished Stainless Steel (Round Corner Metal Mirror and Thin Framed Metal* Mirror)

86 = Brass (Round Metal Mirror, Arch Framed Mirror and Pill Metal Mirror only)

87 = Aged Brass (Arch Metal Mirror, Rounded Corner Metal Mirror,

Thin Framed Metal Mirror and Triptych Metal Mirrors only)

88 = Antique Bronze (Pivot Metal Mirrors only)

6968 = Brushed Pewter with Iron Black (Mixed Metal Mirror only)

8788 = Aged Brass with Antique Bronze (Mixed Metal Mirror only)





ROUND CORNER METAL MIRRORS

robern.com/craft-series



ADD SOPHISTICATION TO ANY SPACE WITH DECORATIVE METAL FRAMING AND A TIMELESS MINIMALIST SILHOUETTE.



Scan here to see the full Craft Series collection

DIMENSIONS & WEIGHT

Dimensions (W X H X D):

- 19-¼" x 34-¼" x 1-¾" (489 mm x 870 mm x 44 mm)
- 23-¼" x 43-5%" (591 mm x 1108 mm)

Net Weight: 18 lbs

CONFIGURABLE OPTIONS

Colors & Finishes:

 Polished Stainless Steel, Aged Brass, Matte Black

FEATURES & BENEFITS

- High-quality stainless steel frame that is hand finished and hand-welded with rounded corners
- Complements the sophisticated design elements of the Craft Series vanities and linen cabinets

CONSTRUCTION

- Durable rust-free stainless steel and glass construction resists intense moisture, ensuring long-lasting beauty
- Stainless steel frame
- Salt Spray Testing (ASTM Standard) for 300 hours to ensure durability
- Cass Testing copper test (simulate whole life of product) accelerated age testing

- Orientation: Portrait and Landscape
- This installation may require more than one person
- Includes all required mounting hardware
- · French Cleat installation



VANITIES



\$1,449

\$1,449

\$1,449

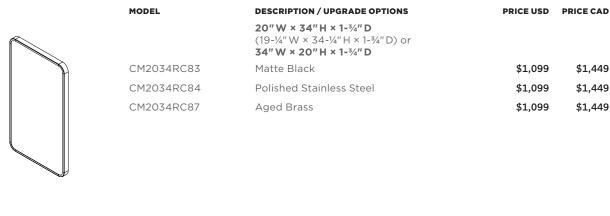
ROUND CORNER METAL MIRRORS

robern.com/craft-series

\$1,099

\$1,099

\$1,099



CM2444RC83 CM2444RC84 CM2444RC87



24"W × 44"H × 1-3/4"D $(23-\frac{1}{4}" W \times 44-\frac{1}{4}" H \times 1-\frac{3}{4}" D)$ or 44"W × 24"H × 1-3/4"D

Matte Black	\$1,549	\$2,049
Polished Stainless Steel	\$1,549	\$2,049
Aged Brass	\$1,549	\$2,049

THIN FRAMED METAL MIRRORS



STREAMLINED, UNDERSTATED METAL FRAMING COMPLEMENTS A WIDE RANGE OF DESIGN STYLES.



Scan here to see the full Craft Series collection

DIMENSIONS & WEIGHT

Dimensions:

- 19-1/4" x 30" x 1-3/4" (489 mm x 762 mm x 44 mm)
- 23-1/4" x 39-3/8" x 1-3/4" (591 mm x 1000 mm x 44 mm)

Net Weight: 25 lbs

CONFIGURABLE OPTIONS

Colors & Finishes:

· Brushed Pewter, Aged Brass, Iron Black

FEATURES & BENEFITS

- Stainless steel frame is a high-quality, hand-welded single solid piece
- Complements the sophisticated design elements of the Craft Series vanities and linen cabinets

CONSTRUCTION

- Durable rust-free stainless steel and glass construction resists intense moisture, ensuring long-lasting beauty
- Stainless steel frame
- Salt Spray Testing (ASTM Standard) for 300 hours to ensure durability
- Cass Testing copper test (simulate whole life of product) accelerated age testing

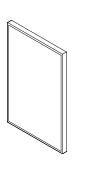
- · Orientation: Portrait and Landscape
- This installation may require more than one person
- Includes all required mounting hardware
- French Cleat installation



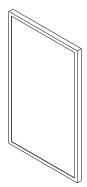
MAGNIFICATION MIRRORS

THIN FRAMED METAL MIRRORS

robern.com/craft-series



MODEL	DESCRIPTION / UPGRADE OPTIONS	PRICE USD	PRICE CAD
	20"W × 30"H × 1-¾"D (19-¼"W × 30"H × 1-¾"D) or 30"W × 20"H × 1-¾"D		
CM2030TF68	Iron Black	\$1,079	\$1,429
CM2030TF69	Brushed Pewter	\$1,079	\$1,429
CM2030TF87	Aged Brass	\$1,079	\$1,429



CM2440TF68 CM2440TF69 CM2440TF87 24" W × 40" H × 1- $\frac{3}{4}$ " D (23- $\frac{1}{4}$ " W × 39- $\frac{3}{8}$ " H × 1- $\frac{3}{4}$ " D) or 40" W × 24" H × 1- $\frac{3}{4}$ " D

Iron Black	\$1,529	\$2,029
Brushed Pewter	\$1,529	\$2,029
Aged Brass	\$1,529	\$2,029

INDUSTRIAL METAL MIRRORS



BOLD CORNER ACCENTS IN CONTRASTING METAL FINISHES ADD TIMELESS, RUSTIC BEAUTY TO YOUR SPACE.



Scan here to see the full Craft Series collection

DIMENSIONS & WEIGHT

Dimensions:

- 19-1/4" x 30" (489 mm x 762 mm)
- 23-1/4" x 39-3/8" (591 mm x 1000 mm)

Depth: 1-3/4" (44 mm) Net Weight: 22 lbs

CONFIGURABLE OPTIONS

Colors & Finishes:

• Bronze with Aged Black, Iron Black with Brushed Pewter

FEATURES & BENEFITS

- Stainless steel framing is hand-welded as a single, solid piece with decorative corner bracket details
- Complements the sophisticated design elements of the Craft Series vanities and linen cabinets

CONSTRUCTION

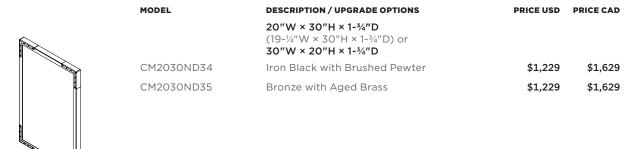
- · Durable rust-free stainless steel and glass construction resists intense moisture, ensuring long-lasting beauty
- Stainless steel frame
- Salt Spray Testing (ASTM Standard) for 300 hours to ensure durability
- · Cass Testing copper test (simulate whole life of product) accelerated age testing

- Orientation: Portrait and Landscape
- This installation may require more than one person
- Includes all required mounting hardware
- French Cleat installation



robern.com/craft-series

INDUSTRIAL METAL MIRRORS





	24"W × 40"H × 1-¾"D (23-¼"W × 39-¾"H × 1-¾"D) or 40"W × 24"H × 1-¾"D		
CM2440ND34	Iron Black with Brushed Pewter	\$1,579	\$2,099
CM2440ND35	Bronze with Aged Brass	\$1,579	\$2,099







MIXED METALS AND FLUTED CORNER METALWORK LEND UNEXPECTED ELEGANCE TO THIS FACTORY-INSPIRED DESIGN.



Scan here to see the full Craft Series collection

DIMENSIONS & WEIGHT

Dimensions:

• 24" x 40" (610 mm x 1016 mm)

Depth: 1-1/16" (27 mm) Net Weight: 82 lbs

CONFIGURABLE OPTIONS

Colors & Finishes:

 Brushed Pewter with Iron Black, Aged Brass with Antique Bronze

FEATURES & BENEFITS

- High-quality metal frame that is hand finished with handcrafted fluted corner detailing
- Complements the sophisticated design elements of the Craft Series vanities and linen cabinets

CONSTRUCTION


- Metal frame with stainless steel accents
- Structural MDF backing
- Salt Spray Testing (ASTM Standard) for 300 hours to ensure durability
- Cass Testing copper test (simulate whole life of product) accelerated age testing

- Orientation: Portrait and Landscape
- This installation may require more than one person
- Includes all required mounting hardware
- French Cleat installation

MODEL	DESCRIPTION / UPGRADE OPTIONS	PRICE USD	PRICE CAD
	24" W × 40" H × 1-1/16" D or 40" W × 24" H × 1-1/16" D		
CM2440M6968	Brushed Pewter with Iron Black	\$1,949	\$2,599
CM2440M8788	Aged Brass with Antique Bronze	\$1,949	\$2,599



ARCH FRAMED MIRRORS



ELEGANT ARCH SHAPED MIRROR WITH METAL FRAMED DETAIL ADDS SOFT LINES AND VISUAL INTEREST TO ANY ROOM IN THE HOME.



Scan here to see the full Craft Series collection

DIMENSIONS & WEIGHT

Dimensions:

• 19-1/4" x 33" (489 mm x 838 mm)

Depth: 1-3/4" (44 mm) Net Weight: 17 lbs

CONFIGURABLE OPTIONS

Colors & Finishes:

 Matte Black, Polished Stainless Steel, Brass

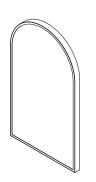
FEATURES & BENEFITS

- High-quality stainless steel frame that is hand finished and hand-welded
- Complements the sophisticated design elements of the Craft Series vanities and linen cabinets
- Three versatile finishes to choose from d metal frame
- Can be mounted in four different orientations

CONSTRUCTION

- · Stainless steel frame
- Structural MDF backing
- Salt Spray Testing (ASTM Standard) for 300 hours to ensure durability
- Cass Testing copper test (simulate whole life of product) accelerated age testing

- · Flexible installation with ability to mount in all four orientations
- Includes all required mounting hardware
- French Cleat installation




MODEL	DESCRIPTION / UPGRADE OPTIONS	PRICE USD	PRICE CAD
	$24"W \times 33"H \times 1-\frac{3}{4}"D$ or $33"W \times 24"H \times 1-\frac{3}{4}"D$		
CM2033AR83	Matte Black	\$829	\$1,099
CM2033AR84	Polished Stainless Steel	\$829	\$1,099
CM2033AR86	Brass	\$829	\$1,099



PILL METAL MIRRORS





MODERN PILL SHAPED MIRROR WITH GENTLE CONTOURS AND VERSATILE FINISHES TO BEAUTIFULLY INCORPORATE INTO ANY DESIGN.



Scan here to see the full Craft Series collection

DIMENSIONS & WEIGHT

Dimensions:

• 19-1/4" x 39-3/8" (489mm x 1000 mm)

Depth: 1-3/4" (44 mm) Net Weight: 19 lbs

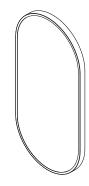
FEATURES & BENEFITS

- Pill shaped mirror with a hand finished metal frame
- · Available in Matte Black, Polished Stainless Steel, and Brass finishes
- · Can be mounted in portrait or landscape orientation

CONSTRUCTION

- · Stainless steel frame
- Salt Spray Testing (ASTM Standard) for 300 hours to ensure durability

- · Orientation: Portrait and Landscape
- Includes all required mounting hardware
- French Cleat installation



MODEL	DESCRIPTION / UPGRADE OPTIONS	PRICE USD	PRICE CAD
	20"W × 40"H × 1- ³ / ₄ "D or 40"W × 20"H × 1- ³ / ₄ "D		
CM2040PL83	Matte Black	\$1,029	\$1,379
CM2040PL84	Polished Stainless Steel	\$1,029	\$1,379
CM2040PL86	Brass	\$1,029	\$1,379



robern.com/craft-series



ROUND METAL MIRRORS



THIN BRASS FRAMING AND AN ELEGANT ROUND SILHOUETTE COMPLEMENTS ANY DESIGN STYLE, FROM CLASSIC TO INDUSTRIAL.



Scan here to see the full Craft Series collection

DIMENSIONS & WEIGHT

Diameter:

• 30" (762 mm)

Depth: 1-7/16" (37 mm)

Net Weight: 26 lbs

FEATURES & BENEFITS

- · High-quality stainless steel frame that is hand finished and hand-welded
- Available in a Brass finish
- Complements the sophisticated design elements of the Craft Series vanities and linen cabinets

CONSTRUCTION

- Stainless steel frame
- · Structural MDF backing
- Salt Spray Testing (ASTM Standard) for 300 hours to ensure durability
- Cass Testing copper test (simulate whole life of product) accelerated age testing

- This installation may require more than one person
- Includes all required mounting hardware
- French Cleat installation




MODEL	DESCRIPTION / UPGRADE OPTIONS	PRICE USD	PRICE CAD
	30" Diameter × 1- ⁷ /16" D		
CM0030C86	Brass	\$1.949	\$2.599





robern.com/craft-series

ARCH METAL MIRRORS



A THIN METAL FRAME ON THE GENTLY ROUNDED ARCH CREATES A STREAMLINED ELEGANCE.



Scan here to see the full Craft Series collection

DIMENSIONS & WEIGHT

Dimensions:

• 24" x 40" (610 mm x 1016 mm)

Depth: 1-3/16" (30 mm)

Net Weight: 66 lbs

CONFIGURABLE OPTIONS

Colors & Finishes:

• Brushed Pewter, Aged Brass

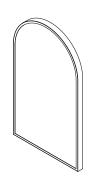
FEATURES & BENEFITS

- · High-quality stainless steel frame that is hand finished and hand-welded
- Complements the sophisticated design elements of the Craft Series vanities and linen cabinets

CONSTRUCTION

- · Stainless steel frame
- Structural MDF backing
- Salt Spray Testing (ASTM Standard) for 300 hours to ensure durability
- Cass Testing copper test (simulate whole life of product) accelerated age testing

- Orientation: Portrait
- This installation may require more than one person
- Includes all required mounting hardware
- French Cleat installation



MODEL	DESCRIPTION / UPGRADE OPTIONS	PRICE USD	PRICE CAD
	24" W × 40" H × 1-3/16" D		
CM2440A69	Brushed Pewter	\$2,049	\$2,729
CM2440A87	Aged Brass	\$2,049	\$2,729



TRIPTYCH METAL MIRRORS





DECORATIVE THREE-PANEL MIRROR DESIGN CREATES A STUNNING FOCAL POINT WITH ADJUSTABLE SIDE PANELS.



Scan here to see the full Craft Series collection

DIMENSIONS & WEIGHT

Dimensions:

• 47-7/16" x 40" (1205 mm x 1016 mm)

Depth: 1-1/16" (27 mm) Net Weight: 97 lbs

CONFIGURABLE OPTIONS

Colors & Finishes:

Brushed Pewter, Aged Brass

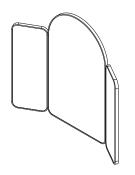
FEATURES & BENEFITS

- High-quality stainless steel frame that is hand finished and hand-welded
- Decorative piano hinges allow for side mirrors to adjust to reflect both sides of the user
- Complements the sophisticated design elements of the Craft Series vanities and linen cabinets

CONSTRUCTION

- Stainless steel frame
- Structural MDF backing
- Salt Spray Testing (ASTM Standard) for 300 hours to ensure durability
- Cass Testing copper test (simulate whole life of product) accelerated age testing

- Orientation: Portrait
- This installation may require more than one person
- Includes all required mounting hardware
- French Cleat installation



MODEL	DESCRIPTION / UPGRADE OPTIONS	PRICE USD	PRICE CAD
	47" W × 40" H × 1-1/16" D		
CM4740T69	Brushed Pewter	\$4,349	\$5,779
CM4740T87	Aged Brass	\$4,349	\$5,779

PIVOT METAL MIRRORS





ELEVATE YOUR SPACE WITH ELEGANT METAL FRAMING AND A PIVOTING DESIGN FOR THE PERFECT ANGLE.



Scan here to see the full Craft Series collection

DIMENSIONS & WEIGHT

Dimensions:

• 26-%" x 36" (683 mm x 914 mm)

Depth: 2-11/16" (68 mm) Net Weight: 26 lbs

CONFIGURABLE OPTIONS

Colors & Finishes:

 Polished Stainless Steel, Antique Bronze

FEATURES & BENEFITS

- · High-quality stainless steel frame that is hand finished and hand-welded
- · Functional pivot accommodates adjustability for different heights
- Complements the sophisticated design elements of the Craft Series vanities and linen cabinets

CONSTRUCTION

- · Stainless steel frame and pivots
- Structural MDF backing
- Salt Spray Testing (ASTM Standard) for 300 hours to ensure durability
- · Cass Testing copper test (simulate whole life of product) accelerated age testing

- · Orientation: Portrait
- This installation may require more than one person
- Includes all required mounting hardware
- French Cleat installation



MODEL	DESCRIPTION / UPGRADE OPTIONS	PRICE USD	PRICE CAD
	24" W × 36" H × 2-11/16" D		
CM2436H84	Polished Stainless Steel	\$2,049	\$2,729
CM2436H88	Antique Bronze	\$2,049	\$2,729



CONTOUR METAL MIRRORS





ADD A TOUCH OF ART DECO STYLE TO YOUR DESIGN WITH BOLD METAL FRAMING IN AN EYE-CATCHING TAPERED SILHOUETTE.



Scan here to see the full Craft Series collection

DIMENSIONS & WEIGHT

Dimensions:

• 24" x 40" (610 mm x 1016 mm)

Depth: 11/16" (17 mm) Net Weight: 43 lbs

CONFIGURABLE OPTIONS

Colors & Finishes:

· Polished Stainless Steel, **Aged Brass**

FEATURES & BENEFITS

- · High-quality stainless steel frame that is hand finished and hand-welded
- Complements the sophisticated design elements of the Craft Series vanities and linen cabinets

CONSTRUCTION

- · Stainless steel frame
- Structural plywood backing
- Salt Spray Testing (ASTM Standard) for 300 hours to ensure durability
- · Cass Testing copper test (simulate whole life of product) accelerated age testing

INSTALLATION

- · Orientation: Portrait
- This installation may require more than one person
- · Includes all required mounting hardware
- French Cleat installation



PRICE USD	PRICE CAD
\$3,099	\$4,129
\$3,099	\$4,129
	\$3,099



2 TEAD

MAGNIFICATION MIRRORS



ADD FLAWLESS FUNCTIONALITY TO YOUR STYLING SPACE AND BRING FINE-TUNING TASKS LIKE TWEEZING AND SKIN CARE INTO PERFECT FOCUS. CHOOSE FROM A VARIETY OF STYLES, FINISHES, AND FRAMING OPTIONS TO COORDINATE PERFECTLY WITH YOUR BATHROOM DESIGN — BECAUSE FINISHING TOUCHES MAKE ALL THE DIFFERENCE.



Scan here to see the full Magnification Mirrors collection

DIMENSIONS AND WEIGHT

Dimensions (W x H x D):

- Freestanding Lighted Magnification Mirror:
 - 7-7/8" x 13-7/16" x 1-1/4" (200 mm x 341 mm x 32 mm)
- Wall-Mount Lighted Magnification Mirror:
 - 10" x 8-5/8" x 4"
 (254 mm x 219 mm x 102 mm)
 - 15-7/16" (392 mm) when
 fully extended
- Freestanding Magnification Mirror:
 - 7-7/8" x 12-5/16" x 1-3/4" (200 mm x 313 mm x 45 mm)
- Wall-Mount Magnification Mirror:
 - 10-1/2" x 12-9/16" x 1-3/16"
 (268 mm x 319 mm x 30 mm)
 12-1/2" (318 mm) when fully extended

CONFIGURABLE OPTIONS

- Styles: Freestanding, Wall-Mount
- · Options: Lit, Unlit
- Metal Frame Finishes: Chrome, Satin Nickel, Light Brushed Bronze, Matte Black

FEATURES & BENEFITS

- Capacitive touch control allows the user to easily turn the light on and off and select the light color temperature (warm white 3000K or bright white 5000K) that is best suited for the task at hand
- Remarkably accurate color rendering, with a CRI value of 90+, ensures the truest reflection
- Mirror tilts up and down to allow for preferred placement
- Freestanding and lit wall-mount designs are 5x magnification to help with those up-close details; unlit wall-mount design is 1x/7x magnification to help with those up-close details
- Wall-mount mirror features a two-point extension and a pivoting mirror face for effortless positioning
- Freestanding mirror with adjustable positioning of mirror: up/down tilt of 180+ degrees
- Wall-mount mirror rotates 180 degrees to allow for the perfect angle
- Unlit wall-mount mirror features a two-point extension and a pivoting mirror face for effortless positioning
- Match or coordinate fixtures in your styling space with four popular metal frame finishes for the unlit freestanding design: Chrome, Polished Nickel, Matte Gold, Matte Black; other designs available in chrome only

INSTALLATION

- Lit freestanding mirror features a power cord so you can take on the go
- · Lit wall-mount features hardwired installation



MAGNIFICATION MIRRORS







5M0008FUUN70
5M0008FUUN76
5M0008FUUN83
5M0008FUUN85
5M0008FLUT76

MODEL

DESCRIPTION / UPGRADE OPTIONS	PRICE USD	PRICE CAD
Freestanding, Lit, 5×, Chrome, Selectable		
Framed, 5×, Satin Nickel	\$279	\$379
Framed, 5×, Chrome	\$279	\$379
Framed, 5×, Matte Black	\$279	\$379
Framed, 5×, Light Brushed Bronze	\$279	\$379
Lit, 5×, Chrome, Selectable	\$349	\$479



7M0008WUFN765
5M0008WLUT76

MODEL

DESCRIPTION / UPGRADE OPTIONS	PRICE USD	PRICE CAD
Wall-Mount, Lit, 5×, Chrome, Selectable		
Framed, Swivel, 1× and 7×, Chrome	\$199	\$279
Lit 5x Chrome Selectable	\$200	\$520

UPGRADE OPTIONS

Selectable: Light control to change between Warm White (3000K) and Bright White (5000K)



ACCESSORIES

ACCESSORIES



FOR MEDICINE CABINETS

see pgs.363-370



 $\begin{array}{c} \mathsf{PORTRAY}_{^\mathsf{TM}} \\ \mathsf{Electric} \ \mathsf{Upgrade} \end{array}$



PORTRAY Quick Caddy



Glass Bins



Accessory Trays





Installation Kits (Ganging Kit)



Magnification Mirrors



Handle Options



Installation Kits (Side Kits and Ganging Kits)

FOR LIGHTING see pg. 371



SWAY™ Control







Scan here to see the full Accessories collection



ACCESSORIES



FOR VANITIES

see pgs. 372 - 375





Installation Kits (Side Kits, Alcove Kits, and Ganging Kits)







Scan here to see the full Accessories collection





^	MODEL	DESCRIPTION / UPGRADE OPTIONS	PRICE USD	PRICE CAD
	P2ELECTRIC	PORTRAY™ Electric Upgrade For PL PORTRAY®, Murray Hill™, Craft Series and Main Line Cabinets 3-1/2″ W4-15/16″ H3-11/16″ D	\$450	\$599
	QUICKCADDY	PORTRAY Quick Caddy For PL PORTRAY and Murray Hill Cabinets 2-%6" W3-1/2" H4-5%6" D	\$80	\$100
	HT-STORAGETRAY	Storage Tray For M Series Reserve, AIO Reserve, and Presence Cabinets 6" W1/4" H3" D	\$49	\$69
OF THE PROPERTY OF THE PROPERT	VT-WIREORG	Wire Organizer For M Series Reserve, AIO Reserve, and Presence Cabinets 2-1/4" W2-1/2" H1-3/8" D	\$49	\$69
needon	HT-MAGORG	Magnetic Storage For M Series Reserve, AIO Reserve, and Presence Cabinets 3-3/8" W 13/16" H3/16" D	\$49	\$69
	HT-ORGKIT	Organization Kit (2 Storage Bins and Storage Tray) For M Series Reserve, AIO Reserve, and Presence Cabinets Included: Storage Tray, Bin 1 and Bin 2 Storage Tray: 6" W 1/4" H3" D Bin 1: 2-1/2" W 3-5%" H2-1/6" D Bin 2: 5" W1-13/16" H2-1/8" D	\$109	\$149
	0	Glass Bins for all Cabinets	4	4
	GLASSBIN5.25 GLASSBIN6.38	3-¼" W5-¼" H2-½" D 4-%" W6-¾" H2-½" D, For 6" D Cabinets	\$54 \$54	\$69 \$69
	GLASSBIN8.5	3-1/4" W8-1/2" H2-1/8" D	\$54	\$69
		Accessory Trays For AiO*, M Series, Profiles* and Vitality* Cabinets		
	MA-TRAY2.5	2-1/2" W3" H1-1/2" D, Razor/Phone Holder	\$32	\$39
	MA-TRAY3	3" W4- ¹ / ₁₆ " H1- ¹ / ₂ " D	\$32	\$39
	MA-TRAY5	5" W4-1½" D	\$32	\$39



	MODEL	DESCRIPTION / UPGRADE OPTIONS	PRICE USD	PRICE CAD
	VT-SPOMM	Magnification Mirror, 5x For M Series Reserve, AIO Reserve and Presence Cabinets $7^{-5}/_{16}$ " W × $3^{-3}/_{8}$ " H × $2^{-1}/_{8}$ " D or $13^{-9}/_{16}$ " fully extended	\$349	\$479
	VT-SPOMM-L	Lighted Magnification Mirror, Pull Out, Sliding	\$449	\$599
	РОММ	Pull-Out Magnification Mirror For all Cabinets except Uplift* Tech, AiO 30"W and 36"W, M Series Reserve, PL PORTRAY, Murray Hill, Craft Series, Main Line and R3* Series 8"W5-1/6"H 2-1/2"D, 3X	\$379	\$499
	CAMM	Compact Adjustable Magnification Mirror For AiO and M Series Cabinets 3-1/2" Diameter 3/4" D	\$56	\$69
5	MPUSHKIT	Push-to-Open Kit For AiO, M Series, Profiles, Vitality and PL Series 3⁄4" W × 5⁄8" H × 3-3⁄8" D	\$149	\$199
5	P2PUSHKIT	Push-to-Open Kit For PL PORTRAY and Craft Series Cabinets ¾"W %"H 3-%"D	\$229	\$299
	VT-PUSHKIT	Push-to-Open Kit For M Series Reserve Electric and Electric+, AIO Reserve, and Presence Cabinets 5%" W 11/16" H 3-1/16" D	\$119	\$149
	MHANDLEKIT	Handle Kit For AiO, M Series, Vitality and PL Series Cabinets 3/4"W × 2-9/16"H × 2"D, Chrome	\$279	\$379
	EDGEPULL-84	Handle Kit For M Series Reserve, PL PORTRAY and Murray Hill Cabinets 3/4" W × 2-1/2" H × 5/8" D, Polished Stainless Steel	\$199	\$279



	MODEL	DESCRIPTION / UPGRADE OPTIONS	PRICE USD	PRICE CAD
		Handle Kit For Uplift Tech Cabinets		
	UHANDLE3076	30" W × 1" H × 1-3/4" D, Chrome	\$699	\$929
T	UHANDLE3077	$30"W \times 1"H \times 1-\frac{3}{4}"D$, Polished Nickel	\$699	\$929
	UHANDLE3082	30"W × 1"H × 1-3/4"D, Matte Gold	\$699	\$929
	UHANDLE3083	30"W × 1"H × 1-3/4"D, Matte Black	\$699	\$929
	UHANDLE3676	36"W × 1"H × 1-3/4"D, Chrome	\$749	\$999
	UHANDLE3677	$36"W \times 1"H \times 1-\frac{3}{4}"D$, Polished Nickel	\$749	\$999
	UHANDLE3682	36" W × 1" H × 1-3/4" D, Matte Gold	\$779	\$1,029
	UHANDLE3683	$36"W \times 1"H \times 1-\frac{3}{4}"D$, Matte Black	\$779	\$1,029
	UHANDLE4876	$48" \text{ W} \times 1" \text{ H} \times 1^{-3} /\!\!\!/ ^{"} \text{ D, Chrome}$	\$829	\$1,099
Par .	UHANDLE4877	$48" \text{W} \times 1" \text{H} \times 1^{-3} /\!\!\!/^{\text{"}} \text{D}$, Polished Nickel	\$829	\$1,099
	UHANDLE4882	$48" \text{W} \times 1" \text{H} \times 1^{-3} \! / \! ^{4} \text{D}$, Matte Gold	\$879	\$1,179
	UHANDLE4883	$48"\mathrm{W}\times1"\mathrm{H}\times1^{-3}\!\!/\!\!4"\mathrm{D},\mathrm{Matte}\mathrm{Black}$	\$879	\$1,179
		Surface-Mount Installation Options		
		Surface-Mount Kits for 20"H Cabinets		
	P2SMKIT20D4P	4″D (PL PORTRAY™)	\$149	\$199
	RSMK20D4P	4"D (R3 Series)	\$199	\$279
		Surface-Mount Kits for 26"H Cabinets		
~ \	P2SMKIT26D4P	4"D (PL PORTRAY)	\$149	\$199
	RSMK26D4P	4"D (R3 Series Cabinets)	\$199	\$279
		Surface-Mount Kits for 27"H Cabinets		
	USMK27D6P	6"D (Uplift [*] Tech Cabinets)	\$299	\$399
		Surface-Mount Kits for 30"H Cabinets		
	MSMK30D4P	4"D (AiO*, M Series, Profiles®, Vitality*, Main Line)	\$149	\$199
	P2SMKIT30D4P	4"D (M Series Reserve, AIO Reserve, Presence, PL PORTRAY	\$149	\$199
	PLSMK30D4P	4"D (PL Series)	\$199	\$279
	MSMK30D6P	6"D (M Series, Profiles and Main Line)	\$279	\$379
	P2SMKIT30D6P	6" D (M Series Reserve)	\$279	\$379
		Surface-Mount Kits for 36"H Cabinets		
	P2SMKIT36D4P	4"D (M Series Reserve, AIO Reserve, Presence, and PL PORTRAY)	\$349	\$449
	RSMK36D4P	4"D (R3 Series)	\$199	\$279
	P2SMKIT36D6P	6" D (M Series Reserve)	\$429	\$579
	PLSMK30D4P	4"D (PL Series)	\$199	\$279
	MSMK30D6P	6"D (M Series, Profiles and Main Line)	\$279	\$379
	P2SMKIT30D6P	6" D (M Series Reserve)	\$279	\$379
		Surface-Mount Kits for 36" H Cabinets		
	P2SMKIT36D4P	4"D (M Series Reserve, AIO Reserve, Presence, and PL PORTRAY)	\$349	\$449
	RSMK36D4P	4" D (R3 Series)	\$199	\$279
	P2SMKIT36D6P	6" D (M Series Reserve)	\$429	\$579



PRICE CAD

\$449

\$449

\$449

\$629

\$579

\$629

\$579

\$649

\$829

\$1,179

\$929

\$929

\$449

\$449

\$449

\$349

\$349

\$349

\$479

\$429

\$479

\$429

\$499

\$629

\$879

\$699

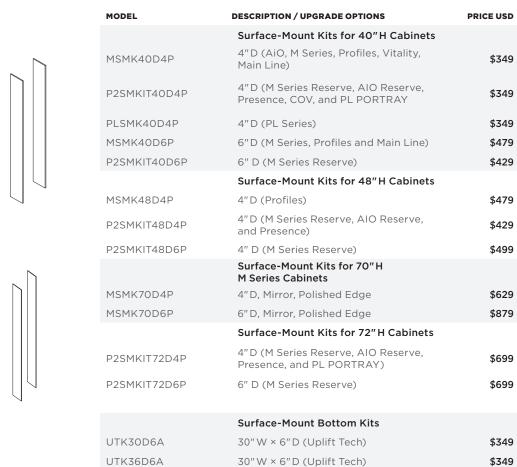
\$699

\$349

\$349

\$349

MEDICINE CABINET ACCESSORIES



30" W × 6" D (Uplift Tech)

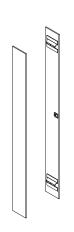
UTK48D6A





	MODEL	DESCRIPTION / UPGRADE OPTIONS	PRICE USD	PRICE CAD
		Semi-Recessed Installation Options		
		Semi-Recessed Kits for 27" H Cabinets		
	USMK27D6SRP	6"D (Uplift Tech)	\$299	\$399
		Semi-Recessed Kits for 30"H Cabinets		
	MSMK30D6SRP	6"D (M Series, Profiles and Main Line)	\$149	\$199
	P2SMKIT30D6SRP	6"D (M Series Reserve)	\$279	\$379
		Semi-Recessed Kits for 36"H Cabinets		
	P2SMKIT36D6SRP	6"D (M Series Reserve)	\$429	\$579
		Semi-Recessed Kits for 40"H Cabinets		
	MSMK40D6SRP	6"D (M Series, Profiles and Main Line)	\$349	\$449
	P2SMKIT40D6SRP	6"D (M Series Reserve)	\$429	\$579
		Semi-Recessed Kits for 48"H Cabinets		
	P2SMKIT48D6SRP	6"D (M Series Reserve)	\$499	\$649
		Semi-Recessed Kits for 70"H M Series Cabinets		
7	MSMK70D6SRP	6" D, Mirror, Polished Edge	\$629	\$829
		Semi-Recessed Kits for 72"H Cabinets		
	P2SMKIT72D6SRP	6"D (M Series Reserve)	\$699	\$929
		Profiles and Main Line		
	UTK30D6ASR	30"W × 6"D (Uplift Tech)	\$349	\$449
	UTK36D6ASR	36"W × 6"D (Uplift Tech)	\$349	\$449
	UTK48D6ASR	48"W × 6"D (Uplift Tech)	\$349	\$449

	MODEL	DESCRIPTION / UPGRADE OPTIONS	PRICE USD	PRICE CAD
		Ganging Installation Options		
		Ganging Kits		
	UGKIT	For Uplift Tech Cabinets	\$299	\$399
	MGKIT	For M Series, AiO*, Vitality*, Profiles* 30" and 40" H Cabinets and InLine, Profiles and Vesper* Lighting	\$87	\$129
	MGKIT70	For M Series 70" H Cabinets	\$149	\$199
	P2RMGKIT	For M Series Reserve [™] AIO Reserve, Presence, COV, and PL PORTRAY [™] 20", 26", 30", 36", 40" and 48" H Cabinets	\$87	\$129
	P2RMGKITFL	For M Series Reserve and PL PORTRAY 72" H Cabinets	\$149	\$199
	P2SMEXTENDKIT	For M Series Reserve, AIO Reserve, Presence and PL PORTRAY Cabinets	\$149	\$199
	PLGKIT	For PL Series Cabinets	\$87	\$129



	Multiple Cabinet Surface-Mount and Ganging Kit		
P2SM-GKIT20D4P	20" H × 4" D, For PL PORTRAY Cabinets	\$329	\$429
P2SM-GKIT26D4P	26" H × 4" D, For PL PORTRAY Cabinets	\$329	\$429
P2SM-GKIT30D4P	30"H × 4"D, For M Series Reserve, AIO Reserve, Presence, and PL PORTRAY Cabinets	\$329	\$429
P2SM-GKIT30D6P	30" H × 6" D, For M Series Reserve Cabinets	\$379	\$479
P2SM-GKIT36D4P	36" H × 4" D, For M Series Reserve, AIO Reserve, Presence and PL PORTRAY Cabinets	\$449	\$599
P2SM-GKIT36D6P	36" H × 6" D, For M Series Reserve Cabinets	\$499	\$649
P2SM-GKIT40D4P	40"H × 4"D, For M Series Reserve, AIO Reserve, COV, Presence and PL PORTRAY Cabinets	\$449	\$599
P2SM-GKIT40D6P	40"H × 6"D, For M Series Reserve Cabinets	\$499	\$649
P2SM-GKIT48D4P	$48"\text{H} \times 4"\text{D}$, For M Series Reserve, AIO Reserve, and Presence Cabinets	\$529	\$699
P2SM-GKIT48D6P	48" H × 6" D, For M Series Reserve Cabinets	\$599	\$799
P2SM-GKIT72D4P	72"H × 4"D, For M Series Reserve and PL PORTRAY Cabinets	\$879	\$1,179
P2SM-GKIT72D6P	72" H × 6"D, For M Series Reserve Cabinets	\$899	\$1,199
	Multiple Cabinet Semi-Recessed and Ganging Kit		
P2SM-GKIT30D6SR	30" H × 6" D, For M Series Reserve Cabinets	\$379	\$499
P2SM-GKIT36D6SR	36"H × 6"D, For M Series Reserve Cabinets	\$499	\$649
P2SM-GKIT40D6SR	$40"\mathrm{H}\times6"\mathrm{D}$, For M Series Reserve Cabinets	\$499	\$649
P2SM-GKIT48D6SR	$48"\mathrm{H} \times 6"\mathrm{D}$, For M Series Reserve Cabinets	\$599	\$799
P2SM-GKIT72D6SR	72" H × 6"D, For M Series Reserve Cabinets	\$899	\$1,199



MIRROR ACCESSORIES



MODEL	DESCRIPTION / UPGRADE OPTIONS	PRICE USD	PRICE CAD
	Ganging Kits For Profiles _® Mirrors		
PMGKIT2430	For 24" W × 30" H Mirrors	\$549	\$729
PMGKIT2440	For 24" W × 40" H Mirrors	\$549	\$729
PMGKIT3030	For 30" W × 30" H Mirrors	\$599	\$799
PMGKIT3040	For 30" W × 40" H Mirrors	\$599	\$799
PMGKIT3630	For 36"W × 30"H Mirrors	\$649	\$849
PMGKIT3640	For 36" W × 40" H Mirrors	\$649	\$849

LIGHTING ACCESSORIES



MODEL	DESCRIPTION / UPGRADE OPTIONS	PRICE USD	PRICE CAD
SWAY™	Wall Control SWAY Control for InLine 2.0 and Tenor™ Tunable Lighting (wall plate not included)	\$189	\$249

VANITY ACCESSORIES

	MODEL	DESCRIPTION / UPGRADE OPTIONS	PRICE USD	PRICE CAD
		Electric Accessory		
	VAELECTRIC18*	For Profiles _® and Cartesian _® Vanities For 15"H × 18"D Drawers	\$699	\$929
	VAELECTRIC21	For 15" H × 21" D Drawers	\$699	\$929
	***************************************	Night Lights, Selectable 2700K/4000K	4000	70-0
		For Profiles and Cartesian Vanities		
	SLEDS12	For 12" W Drawers	\$429	\$579
	SLEDS24*	For 24"W Drawers	\$479	\$629
	SLEDS30	For 30" W Drawers	\$579	\$779
•	SLEDS36	For 36"W Drawers	\$699	\$929
		Glass Bins For all Vanities and Linen Cabinets		
	GLASSBIN5.25	3-1/4" W5-1/4" H2-1/8" D	\$54	\$69
	GLASSBIN6.38	4-78" W6-38" H2-18" D	\$54	\$69
* * *	GLASSBIN8.5	3-1/4" W8-1/2" H2-1/8" D	\$54	\$69
		Full Drawer Inserts For Profiles and Cartesian Vanities		
	VADRAWER12X	For 12" W × 15" H Drawers	\$799	\$1,049
	VADRAWER24X*	For 24"W × 15"H Drawers	\$999	\$1,329
	VADRAWER30X	For 30" W × 15" H Drawers	\$1,099	\$1,449
$\boldsymbol{\mathcal{V}}$	VADRAWER36X	For 36" W × 15" H Drawers	\$1,249	\$1,649
		Plumbing Drawer Inserts For Profiles and Cartesian Vanities		
	VADRAWER24P*	For 24" W × 15" H Drawers	\$999	\$1,329
	VADRAWER30P	For 30" W × 15" H Drawers	\$1,099	\$1,449
	VADRAWER36P	For 36" W × 15" H Drawers	\$1,249	\$1,649
		Undercounter Sink for Custom Profiles and Cartesian Tops Includes Mounting Brackets		
	LAV1UM-101	17-¼" × 13" L × 5" D, White	\$549	\$729
		Undercounter Sink for Custom Craft Series Tops Includes Mounting Brackets		
	LAV2UM-101	17-¼" × 13" L × 5" D, White	\$529	\$729



 $^{^{*}}$ shown

^{**} while supplies last

VANITY ACCESSORIES

	MODEL	DESCRIPTION / UPGRADE OPTIONS	PRICE USD	PRICE CAD
		Installation Kits		
		Single Side Kits For Profiles and Cartesian Vanities		
	VM1SKH1D18	For 7- $\frac{1}{2}$ " H × 18" D Vanities, Essentials Palette	\$329	\$429
_	VM1SKH1D18	For 7- $\frac{1}{2}$ " H × 18" D Vanities, Classic Palette	\$429	\$579
	VM1SKH1D18	For $7-\frac{1}{2}$ " H × 18" D Vanities, Inspire Palette	\$479	\$629
	VM1SKH1D21	For 7- $\frac{1}{2}$ " H × 21" D Vanities, Essentials Palette	\$329	\$429
4	VM1SKH1D21	For 7- $\frac{1}{2}$ " H × 21" D Vanities, Classic Palette	\$429	\$579
	VM1SKH1D21	For 7-1/2" H × 21" D Vanities, Inspire Palette	\$479	\$629
	VM1SKH2D18	For 15" H × 18" D Vanities, Essentials Palette	\$429	\$579
	VM1SKH2D18	For 15" H × 18" D Vanities, Classic Palette	\$479	\$629
	VM1SKH2D18	For 15" H × 18" D Vanities, Inspire Palette	\$629	\$829
	VM1SKH2D21	For 15" H × 21" D Vanities, Essentials Palette	\$429	\$579
1	VM1SKH2D21	For 15" H × 21" D Vanities, Classic Palette	\$479	\$629
	VM1SKH2D21	For 15" H × 21" D Vanities, Inspire Palette	\$629	\$829
	VM1SKH3D18	For 22- $\frac{1}{2}$ " H × 18" D Vanities, Essentials Palette	\$479	\$629
	VM1SKH3D18	For 22- $\frac{1}{2}$ " H × 18" D Vanities, Classic Palette	\$629	\$829
	VM1SKH3D18	For 22-1/2" H × 18" D Vanities, Inspire Palette	\$699	\$929
	VM1SKH3D21	For 22- $\frac{1}{2}$ " H × 21" D Vanities, Essentials Palette	\$479	\$629
	VM1SKH3D21	For 22- $\frac{1}{2}$ " H × 21" D Vanities, Classic Palette	\$629	\$829
7	VM1SKH3D21	For 22-1/2" H × 21" D Vanities, Inspire Palette	\$699	\$929
	VM1SKH4D18	For 30" H × 18" D Vanities, Essentials Palette	\$629	\$829
	VM1SKH4D18	For 30" H × 18" D Vanities, Classic Palette	\$699	\$929
	VM1SKH4D18	For 30" H × 18" D Vanities, Inspire Palette	\$799	\$1,049
	VM1SKH4D21	For 30" H × 21" D Vanities, Essentials Palette	\$629	\$829
	VM1SKH4D21	For 30" H × 21" D Vanities, Classic Palette	\$699	\$929
1	VM1SKH4D21	For 30" H × 21" D Vanities, Inspire Palette	\$799	\$1,049

COLOR OPTIONS

White

Select a glass color f	or					
Side Kits by inserting the						
color code into the m	nodel number ():					
Essentials Palette:						
Tinted Gray Mirror	11					

Classic Palette:	
Matte Sand (21"D only)	16
Matte Slate (21"D only)	17
Matte White	26
Matte Gray	27
Matte Black	28
Inspire Palette:	
Satin Bronze	12
Satin White	19

VANITIES

VANITY ACCESSORIES

	MODEL	DESCRIPTION / UPGRADE OPTIONS	PRICE USD	PRICE CAD
		Installation Kits		
		Pair of Side Kits For Profiles® and Cartesian® Vanities		
	VM2SKH1D18	For 7-½" H × 18" D Vanities, Essentials Palette	\$479	\$629
_	VM2SKH1D18	For 7-1/2" H × 18" D Vanities, Classic Palette	\$699	\$929
	VM2SKH1D18	For 7- $\frac{1}{2}$ 1" H × 18" D Vanities, Inspire Palette	\$879	\$1,179
	VM2SKH1D21	For 7-½" H × 21" D Vanities, Essentials Palette	\$479	\$629
4	VM2SKH1D21	For 7-½" H × 21" D Vanities, Classic Palette	\$699	\$929
	VM2SKH1D21	For 7-½" H \times 21" D Vanities, Inspire Palette	\$879	\$1,179
	VM2SKH2D18	For 15" H × 18" D Vanities, Essentials Palette	\$629	\$829
	VM2SKH2D18	For 15" H × 18" D Vanities, Classic Palette	\$799	\$1,049
	VM2SKH2D18	For 15" H × 18" D Vanities, Inspire Palette	\$999	\$1,329
	VM2SKH2D21	For 15" H × 21" D Vanities, Essentials Palette	\$629	\$829
	VM2SKH2D21	For 15" H × 21" D Vanities, Classic Palette	\$799	\$1,049
	VM2SKH2D21	For 15" H × 21" D Vanities, Inspire Palette	\$999	\$1,329
	VM2SKH3D18	For 22-1/2" H \times 18" D Vanities, Essentials Palette	\$879	\$1,179
	VM2SKH3D18	For 22-1/2" H × 18" D Vanities, Classic Palette	\$1,049	\$1,399
	VM2SKH3D18	For 22-1/2" H × 18" D Vanities, Inspire Palette	\$1,249	\$1,649
	VM2SKH3D21	For 22-1/2" H × 21" D Vanities, Essentials Palette	\$879	\$1,179
	VM2SKH3D21	For 22-1/2" H × 21" D Vanities, Classic Palette	\$1,049	\$1,399
7	VM2SKH3D21	For 22-1/2" H × 21" D Vanities, Inspire Palette	\$1,249	\$1,649
	VM2SKH4D18	For 30" H × 18" D Vanities, Essentials Palette	\$1,049	\$1,399
	VM2SKH4D18	For 30" H × 18" D Vanities, Classic Palette	\$1,249	\$1,649
	VM2SKH4D18	For 30" H × 18" D Vanities, Inspire Palette	\$1,379	\$1,829
	VM2SKH4D21	For 30" H × 21" D Vanities, Essentials Palette	\$1,049	\$1,399
	VM2SKH4D21	For 30" H x 21" D Vanities, Classic Palette	\$1,249	\$1,649
	VM2SKH4D21	For 30" H x 21" D Vanities, Inspire Palette	\$1,379	\$1,829

COLOR OPTIONS

Select a glass color	for	Classic Palette:	
Side Kits by inserting	g the	Matte Sand (21"D only)	16
color code into the model number ():		Matte Slate (21"D only)	17
Essentials Palette:		Matte White	26
Tinted Gray Mirror	11	Matte Gray	27
White	21	Matte Black	28
		Inspire Palette:	
		Satin Bronze	12
		Satin White	19



VANITY ACCESSORIES



MODEL	DESCRIPTION / UPGRADE OPTIONS	PRICE USD	PRICE CAD
	Ganging Kits For Profiles and Cartesian* Vanities		
VMGKITH1	For 7-½" H Vanities	\$149	\$199
VMGKITH2	For 15" H Vanities	\$149	\$199
VMGKITH3	For 22-1/2" H Vanities	\$329	\$429
VMGKITH4	For 30" H Vanities	\$329	\$429



	Alcove Kits For Profiles and Cartesian' Vanities		
VMAKITH1	For 7-1/2" H Vanities	\$149	\$199
VMAKITH2	For 15" H Vanities	\$149	\$199
VMAKITH3	For 22-½" H Vanities	\$329	\$429
VMAKITH4	For 30" H Vanities	\$329	\$429



NOTES		



SAMPLES



Loose Samples available to order now

Finalize your design now. Order material samples directly from our team of experts and work with our in house concierge service to answer any questions.

- Submit your request via robern.com/samples
- A Robern concierge will be in touch about your order
- 3 4 day delivery for standard sample orders (larger sample orders may experience 5 7 day delivery)

Contact customerservice@robern.com to place an order.

Variations between online images, samples, and the final product may occur.





		AMPLES										
Metal Variations		s h en online images, sample:	5,		Uplift Tech Handle		=	ies Metal	ies etal	Craft Series Thin Framed Metal		
		duct may occur.		000	olift Tec	Profiles	Murray Hill	Craft Series Industrial Metal	Craft Series Round Metal	aft Seri iin Fran	Main Line	Side Kits
MODEL	COLO	R / FINISH	SIZE	ŭ	5	Ā	Σ	ϋΞ	ΩÃ	ΰÈ	Σ	Si
M-074*		Brushed Black	1-½" × 2"								•	
M-075*		Brushed Bronze	1-1/2" × 2"								•	
M-063		Matte White	2" × 2"	•								
M-068		Iron Black	2" × 2"					•		•		
M-069		Brushed Pewter	2" × 2"					•		•		
M-076		Chrome	2" × 2"	•	•	•	•				•	
M-077		Polished Nickel	2" × 2"		•	•					•	
M-082		Matte Gold	2" × 2"		•							
M-083		Matte Black	2" × 2"	•	•	•	•		•			
M-084		Polished Stainless Steel	2" × 2"				•		•			
M-087		Aged Brass	2" × 2"					•	•	•		

^{*} Available while supplies last.

Glass Color				Handle			etal	_	i Metal			
Variations between or and the final product i			>	Tech	ofiles	Murray Hill	aft Series dustrial M	ft Series ınd Meta	ft Series η Framed	n Line	e Kits	
MODEL COLOR/FIN	пѕн	SIZE	00	Uplift	Pro	Σ	Craft	Craft	Craft Thin I	Main	Side	
G-010 Mir	ror	4" × 4"									•	



Robern J	anuar	y 2025 Price Guide										
CABIN	ET S	AMPLES										
Frame	Pro	file			landle			etal	_	Metal		
		en online images, samples duct may occur.	5,		Uplift Tech Handle	Profiles	Murray Hill	Craft Series Industrial Metal	Craft Series Round Metal	Craft Series Thin Framed Metal	Main Line	Side Kits
MODEL	COLO	R / FINISH	SIZE	COV	Upl	Pro	Μur	Cra	Cra	Cra	Μai	Side
BM-066		Nickel, Bryn Mawr	4" L								•	
ME-066		Nickel, Merion	4" L								•	
RM-066		Nickel, Rosemont	4" L								•	
BM-067		Vintage Brass, Bryn Mawr	4" L								•	
ME-067		Vintage Brass, Merion	4" L								•	
RM-067		Vintage Brass, Rosemont	4" L								•	
BM-074		Brushed Black, Bryn Mawr	4" L								•	
ME-074		Brushed Black, Merion	4" L								•	
RM-074		Brushed Black, Rosemont	4" L								•	
BM-075		Brushed Bronze, Bryn Mawr	4" L								•	
ME-075		Brushed Bronze, Merion	4" L								•	
RM-075		Brushed Bronze, Rosemont	4" L								•	
BM-076		Chrome, Bryn Mawr	4" L								•	
ME-076		Chrome, Merion	4" L								•	
RM-076		Chrome, Rosemont	4" L								•	
BM-077		Polished Nickel, Bryn Mawr	4" L								•	
ME-077		Polished Nickel, Merion	4" L								•	
RM-077		Polished Nickel, Rosemont	4" L								•	
PC-076		Chrome	5" L			•						
PC-077		Polished Nickel	5" L			•						

Matte Black



PC-083



		y 2025 Price Guide	SAMPLES														G
	s betwe	s h en online images, sam duct may occur.	ples,	Cartesian	Profiles	Bergman	Alisal	Rosebrook	Wyndale	Sendai *	Willowmere	Skaarsgard *	Bodo	Helden	Islamorada *	Sinca *	
MODEL	COLOR	2 / FINISH	SIZE	CARTESIAN	PROFILES					CRA	FT SE	RIES					
M-068		Iron Black	2" × 2"								•						
M-069		Brushed Pewter	2" × 2"			•	•	•	•	•		•					
M-076		Chrome	2" × 2"		•												
M-077		Polished Nickel	2" × 2"		•												
M-082		Matte Gold	2" × 2"		•												
M-083		Matte Black	2" × 2"		•												
M-087		Aged Brass	2" × 2"			•			•	•					•		
M-088		Antique Bronze	2" × 2"				•				•						

^{*} Linen Cabinets available for these Collections.





VANITY & LINEN CABINET SAMPLES

Wood Finish

		en online images, samples, duct may occur.		Cartesia	Profiles	Bergma	Alisal	Rosebro	Wyndal	Sendai	Willowr	Skaarsg	Bodo	Helden	Islamor	Sinca *
MODEL	COLOR	/ FINISH	SIZE	CARTESIAN	PROFILES					CRA	FT SE	RIES				
W-201		Natural Gray	4" × 4"			•				•						
W-202		Greige Oak	4" × 4"				•									
W-203		Light Gray Oak	4" × 4"										•			
W-204		Rustic Oak	4" × 4"									•		•		
W-205		Gray Oak	4" × 4"					•								
W-206		Light Burnt Oak	4" × 4"										•			
W-207		Honey Oak	4" × 4"						•							
W-208		Light Oak	4" × 4"					•								
W-209		Weathered Oak	4" × 4"				•									
W-210	2	Weathered Oak Drift	4" × 4"								•					
W-212		Dark Burnt Oak	4" × 4"						•							
W-213	D) (3	Drifted Matte Brown	4" × 4"								•					
W-215		Matte Black Oak	4" × 4"			•				•						
W-217	-	White Oak	4" × 4"													•
W-218		Walnut	4" × 4"													•
W-220		Sand	4" × 4"												•	
W-221		Nori	4" × 4"												•	

^{*} Linen Cabinets available for these Collections.





VANITY & LINEN CABINET SAMPLES

Glass Color

Variations	Glass Color Variations between online images, samples, and the final product may occur.			Cartesian	Profiles	Bergman	Alisal	Rosebrook	Wyndale	Sendai *	Willowmere	Skaarsgard *	Bodo	Helden	Islamorada *	Sinca *
MODEL	COLOR	/ FINISH	SIZE	CARTESIAN	PROFILES					CRA	FT SEI	RIES				
G-011		Tinted Gray Mirror	4" × 4"	•	•											
G-012		Satin Bronze	4" × 4"	•	•											
G-016		Matte Sand	4" × 4"	•												
G-017		Matte Slate	4" × 4"	•												
G-019		Satin White	4" × 4"	•	•											
G-021		White	4" × 4"	•	•											
G-026		Matte White	4" × 4"	•	•											
G-027		Matte Gray	4" × 4"	•	•											
G-028		Matte Black	4" × 4"	•	•											

^{*} Linen Cabinets available for these Collections.





VANITY & LINEN CABINET SAMPLES

Vanity Top

Variations between online images, samples,

	nd the final product may occur.			Carte	Profi	Berg	Alisa	Rose	Wync	Send	Willo	Skaa	Bodo	Held	Islam	Since
MODEL	COLOR	/ FINISH	SIZE	CARTESIAN	PROFILES					CRA	FT SE	RIES				
T-021		Glass, White	4" × 4"	•	•											
T-090		Quartz, Lava Black	4" × 4"	•	•										•	•
T-091		Quartz, Stone Gray	4" × 4"	•	•										•	•
T-092		Quartz, Quartz White	4" × 4"	•	•										•	•
T-093		Quartz, White Zeus Extreme	4" × 4"	•	•	•				•				•	•	•
T-094	N. T.	Quartz, Lyra	4" × 4"	•	•										•	•
T-096	***	Quartz, Pietra	4" × 4"			•				•				•		
T-097		Quartz, Calypso	4" × 4"			•				•				•		
T-102		Mineral Cast, Matte White	4" × 4"									•	•			
T-095	1)	Quartz, Eternal Marquina	4" × 8"			•				•				•		
T-100		Quartz, Eternal Calacatta Gold	4" × 8"			•				•				•		
T-093 T-094 T-096 T-097 T-102 T-095		Quartz, White Zeus Extreme Quartz, Lyra Quartz, Pietra Quartz, Calypso Mineral Cast, Matte White Quartz, Eternal Marquina Quartz, Eternal	4" × 4" 4" × 4" 4" × 4" 4" × 4" 4" × 4"	•	•	•				•		•	•	•	•	

^{*} Linen Cabinets available for these Collections.





Robern J	anuar	y 2025 Price Guide													
MIRRO	R SA	MPLES													
											tal				
Metal	Finis	sh		etal	etal			=	a	1etal	d Me				
		en online images, samples duct may occur.	· ,	Triptych Metal	Contour Metal	Arch Metal	Pivot Metal	Mixed Metal	Round Metal	Industrial Metal	Thin Framed Metal	Sculpt	Murray Hill	Profiles	Main Line
MODEL	COLO	R / FINISH	SIZE	Ē	ပိ	Arc	Pi	ΞÊ	Ro	Ind	Η	Scı	Ψ	Pro	Σ
M-074*		Brushed Black	1-1/2" × 2"												•
M-075*		Brushed Bronze	1-½" × 2"												•
M-068		Iron Black	2" × 2"					•		•	•				
M-069		Brushed Pewter	2" × 2"	•	•	•		•		•	•				
M-076		Chrome	2" × 2"									•	•	•	•
M-077		Polished Nickel	2" × 2"									•		•	•
M-082		Matte Gold	2" × 2"									•			
M-083		Matte Black	2" × 2"									•	•	•	
M-084		Polished Stainless Steel	2" × 2"			•	•				•				
M-086		Brass	2" × 2"						•						
M-087		Aged Brass	2" × 2"	•	•			•		•	•				
M-088		Antique Bronze	2" × 2"				•	•							

^{*} Available while supplies last.



4	7	
ľ	b	ď
		_

Robern J															
MIRRO	R SA	MPLES													
											tal				
Frame	Pro	file		etal	etal	_	_	a	tal	Metal	ed Me		_		
		en online images, samples, duct may occur.		Triptych Metal	Contour Metal	Arch Metal	Pivot Metal	Mixed Metal	Round Metal	Industrial Metal	Thin Framed Metal	pt	Murray Hill	Profiles	Main Line
MODEL	COLO	R / FINISH	SIZE	Trip	Con	Arch	Pivo	Mixe	Rou	Indu	Thin	Sculpt	Muri	Prof	Mair
BM-066		Nickel, Bryn Mawr	4" L												•
ME-066		Nickel, Merion	4" L												•
RM-066		Nickel, Rosemont	4" L												•
BM-067		Vintage Brass, Bryn Mawr	4" L												•
ME-067		Vintage Brass, Merion	4" L												•
RM-067		Vintage Brass, Rosemont	4" L												•
BM-074		Brushed Black, Bryn Mawr	4″ L												•
ME-074		Brushed Black, Merion	4″ L												•
RM-074		Brushed Black, Rosemont	4″ L												•
BM-075		Brushed Bronze, Bryn Mawr	4" L												•
ME-075		Brushed Bronze, Merion	4" L												•
RM-075		Brushed Bronze, Rosemont	4" L												•
BM-076		Chrome, Bryn Mawr	4" L												•
ME-076		Chrome, Merion	4" L												•
RM-076		Chrome, Rosemont	4" L												•
BM-077		Polished Nickel, Bryn Mawr	4" L												•
ME-077		Polished Nickel, Merion	4" L												•
RM-077		Polished Nickel, Rosemont	4" L												•
PC-076		Chrome	5" L											•	
PC-077		Polished Nickel	5" L											•	
PC-083		Matte Black	5" L											•	
CM-082		Matte Gold, Sculpt Chamfer	5" L									•			
SM-083		Matte Black, Sculpt Slim	5" L									•			



Robern .	January 2025 Price Guide				
LIGHT	ING SAMPLES				
Metal	Finish		lular	e 22	odular
	s between online images, sam nal product may occur.	ples,	Tenor Modular	Tenor Sconce	Profiles Modular
MODEL	COLOR / FINISH	SIZE	ř	ř	<u>ā</u>
M-076	Chrome	2" × 2"	•	•	•
M-077	Polished Nickel	2" × 2"	•	•	•
M-083	Matte Black	2" × 2"	•	•	•

2" × 2"

Variations	Profile between online images, samples, nal product may occur.		Tenor Modular	Tenor Sconce	Profiles Modular
MODEL	COLOR / FINISH	SIZE	p	T _e	9
PC-076	Chrome	5″ L			•
PC-077	Polished Nickel	5" L			•
PC-083	Matte Black	5″ L			•

For printed versions, reference page 420 for color and finish images.



M-086

Brass

FREIGHT POLICY

DISTRIBUTORS

- \$10,000 net minimum order for freight paid by Robern
- Under \$10,000 net minimum will incur a handling and freight charge as follows:

Zone 1 - \$700

Zone 2 - \$750

Zone 3 - \$800

Zone 4 - \$800

ZONES

Zone 1: CT, DE, FL, GA, MA, MD, ME, NC, NH, NJ, NY, PA, RI, SC, VA, VT, Ontario, Quebec

Zone 2: AL, AR, IA, IL, IN, KS, KY, LA, MI, MN, MS, MO, NE, OH, OK, SD, ND, TN, TX, WI, WV, Manitoba, Saskatchewan

Zone 3: AZ, CO, ID, MT, NM, NV, OR, UT, WA, WY, Alberta, British Columbia

Zone 4: CA

DEALERS

- \$2,000 net minimum for freight paid by Robern
- Under \$2,000 net minimum will incur a freight charge as follows:

Zone 1 - \$170

Zone 2 - \$190

Zone 3 - \$210

Zone 4 - \$220

 Under \$1,000 net minimum will incur a freight charge as follows:

Zone 1 - \$155

Zone 2 - \$175

Zone 3 - \$195

Zone 4 - \$205

 Under \$500 net minimum will incur a freight charge as follows:

Zone 1 - \$90

Zone 2 - \$95

Zone 3 - \$100

Zone 4 - \$105

OVERSEAS AND SHIPMENTS OUTSIDE CONTIGUOUS UNITED STATES

 All overseas shipments and shipments outside the contiguous United States will be rate quoted and the customer will pay actual freight costs

QUICK SHIP PROGRAM

- Robern Quick Ship Program is intended for use by Robern's dealers only
- Robern Quick Ship orders must be placed on a separate P.O. Begin your Quick Ship P.O. Please clearly mark the order "Quick Ship".
- Maximum order value for Quick Ship order \$10,000 net
- Net order must exceed \$2,000 to get freight pre-paid by Robern. If order does not exceed \$2,000, shipping charges will apply
- All Robern sales and shipping conditions apply
- · Orders will ship within 72 hours of receipt of order
- Quick Ship orders are non-cancelable
- The model numbers listed in bold throughout the price book are the only models available on the Quick Ship Program

Freight Policy is subject to change.



6

RETURN POLICY

RETURN POLICY

- Prior written approval in the form of an RGA (Return Goods Authorization) must be obtained from Robern Customer Service Team
- All common carrier instructions on packaging should be followed, for example: Do Not Stack or Do Not Lay Flat
- Product must be returned in the same manner Robern originally shipped the product
- · Vanities should not be stacked
- Products on pallets should not be laid flat and should remain palletized and not stacked, for example, Uplift® Tech Medicine Cabinets
- Product must be available in the current price book and not be discontinued or available as limited quantities
- 90 days return window from invoice date
- · Buyer will incur a 25% restocking fee
- · All products must be returned freight paid by customer
- Product must be received within 14 days of RGA issue date
- · Robern reserves the right to approve or deny all returns

SAFE ARRIVAL POLICY

Robern takes every reasonable precaution against breakage or other damage in transit.

It is the Buyer's responsibility to inspect products upon delivery for transit damage and/or shortage.

If damage or shortage is detected, it should be duly noted on the bill of lading prior to signing for the merchandise.

Buyer must then contact Robern to determine if the product can be repaired with replacement parts or returned to Robern in exchange for a new unit.

Please do not refuse delivery of damaged product.

INELIGIBLE PRODUCT

- Vitality Lighted Mirrors
- Murray Hill[™] Mirrors and Cabinets
- · Hanging Mirrors
- Statuesque Mirror
- · Instinct Lit Mirrors
- · All Vanities and Linen Towers
- · All Lighting
- · All Accessories
- · COV niche
- Engineered Stone Countertops
- · All Replacement Doors
- · Previously installed product
- · All product marked for discontinuation

HOW TO MAKE A RETURN

Email a note requesting an RGA to your Customer Service Team at Robern with the following:

- Model and serial number of the product
- Copy of the invoice to verify date and purchase price of the product

Email — see pg.2

Return product along with a copy of the RGA and RGA # written on the carton. Product must be received in original packaging.

All common carrier instructions on packaging should be followed, for example: Do Not Stack or Do Not Lay Flat.

Once received at Robern, the product will be inspected and credit issued. The product must arrive at Robern in A-1 condition to receive credit.





WARRANTY/TERMS AND CONDITIONS/CARE AND CLEANING

LIMITED WARRANTY, ONE-YEAR TERM

Robern warrants to the original purchaser that it will, at its election, repair, replace, or make appropriate adjustment to products made by this company shown to have significant defects in material or workmanship which are reported to Robern in writing within one (1) year from the date of delivery. Robern is not responsible for installation costs.

The warranty time period for operating components including door hinges and opening devices to the original owner extends beyond the one-year term.

The warranty is void in the event the product is damaged in transit, or if damage or failure is caused by abuse, misuse, abnormal usage, faulty installation, damage in an accident, improper maintenance, or any repairs other than those authorized by Robern. At the expiration of the one-year warranty period, Robern shall be under no further obligation under any warranty, expressed or implied, including the implied warranty of merchantability.

Robern shall not be liable for any consequential damages arising out of or in connection with the use or performance of its products. Some states do not allow limitations on how long an implied warranty lasts or do not allow the exclusion or limitation of incidental or consequential damages, so the above limitation or exclusion may not apply to you.

Any liability against Robern under any implied warranty, including the warranty of merchantability, is expressly limited to the terms of this warranty.

Permission to return any merchandise under this warranty must be authorized by Robern and returned prepaid by the purchaser.

Claims under this warranty should be sent directly to your dealer.

TERMS AND CONDITIONS

Conditions of Purchase

Robern products are built to order. Products shipped and received in accordance with customers' accepted orders are non-refundable. Purchase orders cannot be adjusted after 48 hours. Certain products are non-cancelable once orders are received:

- Classic and Inspire Palettes
- Profiles Vanities (Essentials, Classic, and Inspire Palettes)
- Engineered Stone Tops

Payment Terms

- Payment Terms: Net 30 days.
- Free Freight Allowed on Dealer orders greater than \$2,000 net.
- Free Freight Allowed on Distributor orders greater than \$10,000 net.

CARE AND CLEANING

For best results, keep the following in mind when caring for your Robern product:

Aluminum and Glass

- Blot spills immediately with a soft, damp cloth.
- Test cleaners in a discrete location first, such as the inside of a door, to ensure that there is no adverse reaction.
- Ammonia or vinegar-based cleaners can damage mirrors. Do not use abrasive cleansers.
- A 50/50 solution of water and isopropyl alcohol is recommended for cleaning medicine cabinets and mirrors.
- When cleaning, spray the cloth, not the mirror or surround surfaces.

Wood

- Do not expose wood furniture to direct sunlight, drying heat sources, or dampness.
- Protect wood surfaces by using felt, leather or cork under accessories. Never slide objects across wood surfaces.
- Dust frequently with a soft cloth in the direction of the grain.
- Use only products specifically made for cleaning wood. Avoid using oily polishes or waxes, or products containing silicone.
- Every six months, remove soil buildup by rubbing with a soft cloth dampened in a 50/50 solution of warm water and an ammonia-free detergent. Wipe clean with a cloth dampened in warm water. Wipe dry.
- Paint pens and touch-up markers may be available to conceal scratches on the wood surface. These products may be purchased from a Robern distributor or call 1-800-877-2376 for ordering information.





WARRANTY REQUEST FORM

ROBERN CUSTOMER SERVICE

701 North Wilson Avenue, Bristol, PA, 19007 Email: reference pg.2 Phone: 800-877-2376

Registered Robern Dealers and Distributors may request service parts for damaged or defective product using this warranty request form.

- Forms received after 5PM (EST) will be processed on the following business day.
- Warranty parts generally ship within 7 days of order entry.
- · Robern Customer Service will email an order confirmation when the order is entered.

We appreciate your business and apologize for any inconvenience this situation may have caused.

DEALER INFORMATION
Date:
Company Name:
Contact Name:
Phone Number:
Email:
PRODUCT INFORMATION
Please include as much information about the product as possible. Items with an asterisk (*) are required. If required information is missing, this form will be rejected and returned to the sender.
*Model Number:
*Robern's PO Number:
*Invoice Number:
*Description of missing or damaged part:
*Serial Number:
SHIP-TO INFORMATION
If the ship-to address for the warranty parts order is different than that of the original order, please provide the information below.
Complete Name:
Street Address:
City, State, Zip Code:
Contact Phone Number:
Contact Email Address:
CONFIRMATION INFORMATION
Robern Customer Service will provide an order confirmation to the contact information listed below.
Email:





Model	Price USD	Price CAD	Page	Model	Price USD	Price CAD	Page
5M0008FLUT76	\$349	\$479	362	AM2440RFPAW	\$3,299	\$4,379	194
5M0008FUUN70	\$279	\$379	362	AM2440RFPW	\$2,599	\$3,449	194
5M0008FUUN76	\$279	\$379	362	AM2470RFP	\$4,779	\$6,349	194
5M0008FUUN83	\$279	\$379	362	AM3030RFP	\$2,449	\$3,249	194
5M0008FUUN85	\$279	\$379	362	AM3030RFPA	\$3,099	\$4,129	194
5M0008WLUT76	\$399	\$529	362	AM3030RFPAW	\$3,099	\$4,129	194
7M0008WUFN76S	\$199	\$279	362	AM3030RFPW	\$2,449	\$3,249	194
AC2430D4P1L	\$2,979	\$3,949	47	AM3040RFP	\$2,779	\$3,699	194
AC2430D4P1LA	\$3,799	\$5,049	47	AM3040RFPA	\$3,499	\$4,649	194
AC2430D4P1LAW	\$3,799	\$5,049	47	AM3040RFPAW	\$3,499	\$4,649	194
AC2430D4P1LW	\$2,979	\$3,949	47	AM3040RFPW	\$2,779	\$3,699	194
AC2430D4P1R	\$2,979	\$3,949	47	AM3070RFP	\$5,129	\$6,829	194
AC2430D4P1RA	\$3,799	\$5,049	47	AM3630RFP	\$2,699	\$3,599	195
AC2430D4P1RAW	\$3,799	\$5,049	47	AM3630RFPA	\$3,399	\$4,529	195
AC2430D4P1RW	\$2,979	\$3,949	47	AM3630RFPAW	\$3,399	\$4,529	195
AC2440D4P1L	\$3,679	\$4,899	47	AM3630RFPW	\$2,699	\$3,599	195
AC2440D4P1LA	\$4,499	\$5,979	47	AM3640RFP	\$3,099	\$4,129	195
AC2440D4P1LAW	\$4,499	\$5,979	47	AM3640RFPA	\$3,849	\$5,129	195
AC2440D4P1LW	\$3,679	\$4,899	47	AM3640RFPAW	\$3,849	\$5,129	195
AC2440D4P1R	\$3,679	\$4,899	47	AM3640RFPW	\$3,099	\$4,129	195
AC2440D4P1RA	\$4,499	\$5,979	47	AM3670RFP	\$5,399	\$7,179	195
AC2440D4P1RAW	\$4,499	\$5,979	47	AR2030D4FP1LE	\$2,679	\$3,579	27
AC2440D4P1RW	\$3,679	\$4,899	47	AR2030D4FP1LP	\$2,779	\$3,699	27
AC3030D4P2L	\$3,549	\$4,729	47	AR2030D4FP1RE	\$2,679	\$3,579	27
AC3030D4P2LA	\$4,379	\$5,829	47	AR2030D4FP1RP	\$2,779	\$3,699	27
AC3030D4P2LAW	\$4,379	\$5,829	47	AR2040D4FP1LE	\$3,299	\$4,379	27
AC3030D4P2LW	\$3,549	\$4,729	47	AR2040D4FP1LP	\$3,399	\$4,499	27
AC3040D4P2L	\$4,229	\$5,629	47	AR2040D4FP1RE	\$3,299	\$4,379	27
AC3040D4P2LA	\$5,029	\$6,699	47	AR2040D4FP1RP	\$3,399	\$4,499	27
AC3040D4P2LAW	\$5,029	\$6,699	47	AR2048D4FP1LE	\$3,949	\$5,279	27
AC3040D4P2LW	\$4,229	\$5,629	47	AR2048D4FP1LP	\$4,079	\$5,399	27
AC3630D4P2L	\$4,029	\$5,349	47	AR2048D4FP1RE	\$3,949	\$5,279	27
AC3630D4P2LA	\$4,879	\$6,499	47	AR2048D4FP1RP	\$4,079	\$5,399	27
AC3630D4P2LAW	\$4,879	\$6,499	47	AR2430D4FP1LE	\$3,229	\$4,279	28
AC3630D4P2LW	\$4,029	\$5,349	47	AR2430D4FP1LP	\$3,329	\$4,429	28
AC3640D4P2LW	\$4,629	\$6,149	48	AR2430D4FP1RE	\$3,229	\$4,279	28
AC3640D4P2L	\$4,629	\$6,149	48	AR2430D4FP1RP	\$3,329	\$4,429	28
AC3640D4P2LAW	\$5,549	\$7,379	48	AR2440D4FP1LE	\$3,949	\$5,279	28
AC3640D4P2LA	\$5,549	\$7,379	48	AR2440D4FP1LP	\$4,079	\$5,399	28
AM2430RFP	\$2,249	\$2,999	194	AR2440D4FP1RE	\$3,949	\$5,279	28
AM2430RFPA	\$2,779	\$3,699	194	AR2440D4FP1RP	\$4,079	\$5,399	28
AM2430RFPAW	\$2,779	\$3,699	194	AR2448D4FP1LE	\$4,429	\$5,899	28
AM2430RFPW	\$2,249	\$2,999	194	AR2448D4FP1LP	\$4,549	\$6,049	28
AM2440RFP	\$2,599	\$3,449	194	AR2448D4FP1RE	\$4,429	\$5,899	28
AM2440RFPA	\$3,299	\$4,379	194	AR2448D4FP1RP	\$4,549	\$6,049	28





Model	Price USD	Price CAD	Page	Model	Price USD	Price CAD	Page
AR3030D4FP2LE	\$4,099	\$5,449	29	CM2030ND35	\$1,229	\$1,629	352
AR3030D4FP2LP	\$4,199	\$5,599	29	CM2030TF68	\$1,079	\$1,429	350
AR3040D4FP2LE	\$4,779	\$6,349	29	CM2030TF69	\$1,079	\$1,429	350
AR3040D4FP2LP	\$4,899	\$6,499	29	CM2030TF87	\$1,079	\$1,429	350
AR3048D4FP2LP	\$5,499	\$7,299	29	CM2033AR83	\$799	\$1,049	354
AR3630D4FP2LE	\$4,299	\$5,699	29	CM2033AR84	\$799	\$1,049	354
AR3630D4FP2LP	\$4,399	\$5,849	29	CM2033AR86	\$799	\$1,049	354
AR3640D4FP2LE	\$5,329	\$7,079	29	CM2034RC83	\$1,099	\$1,449	348
AR3640D4FP2LP	\$5,499	\$7,299	29	CM2034RC84	\$1,099	\$1,449	348
AR3648D4FP2LP	\$6,579	\$8,749	29	CM2034RC87	\$1,099	\$1,449	348
CAMM	\$56	\$69	366	CM2040PL83	\$999	\$1,329	355
CC2030D4ND34SC	\$1,749	\$2,329	344	CM2040PL84	\$999	\$1,329	355
CC2030D4ND34TU	\$2,079	\$2,779	344	CM2040PL86	\$999	\$1,329	355
CC2030D4ND35SC	\$1,749	\$2,329	344	CM2436H84	\$2,049	\$2,729	359
CC2030D4ND35TU	\$2,079	\$2,779	344	CM2436H88	\$2,049	\$2,729	359
CC2030D4TF68SC	\$1,549	\$2,049	342	CM2440A69	\$3,099	\$4,129	357
CC2030D4TF68TU	\$1,849	\$2,449	342	CM2440A87	\$3,099	\$4,129	357
CC2030D4TF69SC	\$1,549	\$2,049	342	CM2440L69	\$1,949	\$2,599	360
CC2030D4TF69TU	\$1,849	\$2,449	342	CM2440L87	\$1,949	\$2,599	360
CC2030D4TF87SC	\$1,549	\$2,049	342	CM2440M6968	\$1,579	\$2,099	353
CC2030D4TF87TU	\$1,849	\$2,449	342	CM2440M8788	\$1,579	\$2,099	353
CC2034D4RC83SC	\$1,579	\$2,099	340	CM2440ND34	\$1,529	\$2,099	352
CC2034D4RC83TU	\$1,899	\$2,529	340	CM2440ND35	\$1,529	\$2,099	352
CC2034D4RC84SC	\$1,579	\$2,099	340	CM2440TF68	\$1,529	\$2,029	350
CC2034D4RC84TU	\$1,899	\$2,529	340	CM2440TF69	\$1,529	\$2,029	350
CC2034D4RC87SC	\$1,579	\$2,099	340	CM2440TF87	\$1,529	\$2,029	350
CC2034D4RC87TU	\$1,899	\$2,529	340	CM2444RC83	\$1,549	\$2,049	348
CC2440D4ND34SC	\$2,099	\$2,799	344	CM2444RC84	\$1,549	\$2,049	348
CC2440D4ND34TU	\$2,399	\$3,199	344	CM2444RC87	\$1,549	\$2,049	348
CC2440D4ND35SC	\$2,099	\$2,799	344	CM4740T69	\$4,349	\$5,779	358
CC2440D4ND35TU	\$2,399	\$3,199	344	CM4740T87	\$4,349		358
CC2440D4TF68SC	\$1,879	\$2,499	342	CM8644RPFPN3JU	\$5,299	\$7,049	180
CC2440D4TF68TU	\$2,179	\$2,899	342	COV2410D4E2-63	\$1,229	\$1,629	133
CC2440D4TF69SC	\$1,879	\$2,499	342	COV2410D4E2-76	\$1,229	\$1,629	133
CC2440D4TF69TU	\$2,179	\$2,899	342	COV2410D4E2-83	\$1,229	\$1,629	133
CC2440D4TF87SC	\$1,879	\$2,499	342	COV2410D4E4-63	\$1,499	\$1,999	133
CC2440D4TF87TU	\$2,179	\$2,899	342	COV2410D4E4-76	\$1,499		133
CC2444D4RC83SC	\$1,899	\$2,529	340	COV2410D4E4-83	\$1,499		133
CC2444D4RC83TU	\$2,229	\$2,979	340	CSSE208020169	\$6,079		320
CC2444D4RC84SC	\$1,899	\$2,529	340	CSSE208021587	\$6,079		320
CC2444D4RC84TU	\$2,229	\$2,979	340	CSSK208020469	\$5,099		324
CC2444D4RC87SC	\$1,899	\$2,529	340	CSSM208022087	\$3,999		330
CC2444D4RC87TU	\$2,229	\$2,979	340	CSSM208022187	\$3,999		330
CM0030C86	\$1,949	\$2,599	356	CSSN2080217	\$3,999		332
CM2030ND34	\$1,229	\$1,629	352	CSSN2080218	\$3,999	\$5,479	332





Model	Price USD	Price CAD	Page	Model	Price USD	Price CAD	Page
CVAL3620269	\$5,229	\$6,949	314	CVSN60217	\$5,799	\$7,699	332
CVAL3620988	\$5,229	\$6,949	314	CVSN60218	\$5,799	\$7,699	332
CVAL5620269	\$7,529	\$9,999	314	CVWI3621088	\$3,999	\$5,329	322
CVAL5620988	\$7,529	\$9,999	314	CVWI3621368	\$3,999	\$5,329	322
CVBE3620169	\$7,029	\$9,349	312	CVWI7221088	\$6,279	\$8,349	322
CVBE3621587	\$7,029	\$9,349	312	CVWI7221368	\$6,279	\$8,349	322
CVBO36203	\$3,629	\$4,829	326	CVWY3620787	\$4,449	\$5,929	318
CVBO36206	\$3,629	\$4,829	326	CVWY3621269	\$4,449	\$5,929	318
CVBO60203	\$4,399	\$5,849	326	CVWY7220787	\$8,599	\$11,429	318
CVBO60206	\$4,399	\$5,849	326	CVWY7221269	\$8,599	\$11,429	318
CVHE36204D	\$4,149	\$5,529	328	D2C1630D466SC	\$1,149	\$1,529	116
CVHE60204D	\$6,699	\$8,649	328	D2C1630D466TM	\$1,549	\$2,049	116
CVRO3620569	\$4,529	\$6,029	316	D2C1630D474SC	\$1,149	\$1,529	116
CVRO3620887	\$4,529	\$6,029	316	D2C1630D474TM	\$1,549	\$2,049	116
CVRO5620569	\$6,729	\$8,949	316	D2C1630D475SC	\$1,149	\$1,529	116
CVRO5620887	\$6,729	\$8,949	316	D2C1630D475TM	\$1,549	\$2,049	116
CVSE2420169D	\$5,029	\$6,699	320	D2C1630D476SC	\$1,479	\$1,979	116
CVSE2421587D	\$5,029	\$6,699	320	D2C1630D476TM	\$1,849	\$2,449	116
CVSE3021587D	\$5,149	\$6,849	320	D2C1630D477SC	\$1,479	\$1,979	116
CVSE3620169D	\$5,929	\$7,879	320	D2C1630D477TM	\$1,849	\$2,449	116
CVSE3621587D	\$5,929	\$7,879	320	D2C1640D466SC	\$1,479	\$1,979	116
CVSE4821587D	\$7,079	\$9,429	320	D2C1640D466TM	\$1,849	\$2,449	116
CVSE6020169D	\$8,349	\$11,099	320	D2C1640D474SC	\$1,479	\$1,979	116
CVSE6021587D	\$8,349	\$11,099	320	D2C1640D474TM	\$1,849	\$2,449	116
CVSK2420469	\$3,349	\$4,449	324	D2C1640D475SC	\$1,479	\$1,979	116
CVSK3020469	\$3,449	\$4,579	324	D2C1640D475TM	\$1,849	\$2,449	116
CVSK3620469	\$3,629	\$4,829	324	D2C1640D476TM	\$2,149	\$2,849	116
CVSK4820469	\$4,929	\$6,549	324	D2C1640D476SC	\$1,779		116
CVSK6020469	\$6,429	\$8,549	324	D2C1640D477SC	\$1,779		116
CVSM2422087	\$2,979	\$3,949	330	D2C1640D477TM	\$2,149		116
CVSM2422187	\$2,979		330	D2C2030D466SC	\$1,279		117
CVSM3022087	\$3,079		330	D2C2030D466TM	\$1,679		117
CVSM3022187	\$3,079		330	D2C2030D474SC	\$1,279		117
CVSM3622087	\$3,329		330	D2C2030D474TM	\$1,679		117
CVSM3622187	\$3,329	\$4,429	330	D2C2030D475SC	\$1,279		117
CVSM4822087	\$5,149		330	D2C2030D475TM	\$1,679		117
CVSM4822187	\$5,149	\$6,849	330	D2C2030D476SC	\$1,599		117
CVSN24217	\$2,979		332	D2C2030D476TM	\$1,979		117
CVSN24218	\$2,979		332	D2C2030D477SC	\$1,599		117
CVSN30217	\$3,079	\$4,099	332	D2C2030D477TM	\$1,979		117
CVSN30218	\$3,079		332	D2C2040D466SC	\$1,599		117
CVSN36217	\$3,329		332	D2C2040D466TM	\$1,979		117
CVSN36218	\$3,329 \$5,149		332	D2C2040D474SC	\$1,599 \$1,070		117
CVSN48217	\$5,149 \$5,149		332	D2C2040D474TM	\$1,979. \$1,500		117
CVSN48218	\$5,149	\$6,849	332	D2C2040D475SC	\$1,599	\$2,129	117





				l			
Model	Price USD	Price CAD	Page	Model	Price USD	Price CAD	Page
D2C2040D475TM	\$1,979	\$2,629	117	DM164074	\$1,279	\$1,699	211
D2C2040D476SC	\$1,899	\$2,529	117	DM164075	\$1,279	\$1,699	211
D2C2040D476TM	\$2,279	\$3,029	117	DM164076	\$1,599	\$2,129	211
D2C2040D477SC	\$1,899	\$2,529	117	DM164077	\$1,599	\$2,129	211
D2C2040D477TM	\$2,279	\$3,029	117	DM203066	\$1,049	\$1,399	211
D2C2O4OD4MA83SP	\$1,749	\$2,329	106	DM203074	\$1,149	\$1,529	211
D2C2O4OD4MA83TP	\$2,229	\$2,979	106	DM203075	\$1,149	\$1,529	211
D2C2040D4MA84SP	\$1,999	\$2,649	106	DM203076	\$1,479	\$1,979	211
D2C2O4OD4MA84TP	\$2,249	\$2,999	106	DM203077	\$1,479	\$1,979	211
D2C2O50D4MP83SP	\$1,999	\$2,649	106	DM204066	\$1,379	\$1,829	211
D2C2O50D4MP83TP	\$2,479	\$3,299	106	DM204074	\$1,479	\$1,979	211
D2C2O50D4MP84SP	\$2,249	\$2,999	106	DM204075	\$1,479	\$1,979	211
D2C2050D4MP84TP	\$2,699	\$3,599	106	DM204076	\$1,829	\$2,429	211
D2C2430D466SC	\$1,479	\$1,979	118	DM204077	\$1,829	\$2,429	211
D2C2430D466TM	\$1,849	\$2,449	118	DM243066	\$1,179	\$1,579	211
D2C2430D474SC	\$1,479	\$1,979	118	DM243074	\$1,279	\$1,699	211
D2C2430D474TM	\$1,849	\$2,449	118	DM243075	\$1,279	\$1,699	211
D2C2430D475SC	\$1,479	\$1,979	118	DM243076	\$1,599	\$2,129	211
D2C2430D475TM	\$1,849	\$2,449	118	DM243077	\$1,599	\$2,129	211
D2C2430D476SC	\$1,779	\$2,379	118	DM244066	\$1,479	\$1,979	211
D2C2430D476TM	\$2,149	\$2,849	118	DM244074	\$1,599	\$2,129	211
D2C2430D477SC	\$1,779	\$2,379	118	DM244075	\$1,599	\$2,129	211
D2C2430D477TM	\$2,149	\$2,849	118	DM244076	\$1,979	\$2,629	211
D2C2440D466SC	\$1,779	\$2,379	118	DM244077	\$1,979	\$2,629	211
D2C2440D466TM	\$2,149	\$2,849	118	EDGEPULL-84	\$199	\$279	366
D2C2440D474SC	\$1,779	\$2,379	118	GLA30ELPS3D	\$929	\$1,229	165
D2C2440D474TM	\$2,149	\$2,849	118	GLA36ELPS3D	\$1,049	\$1,399	165
D2C2440D475SC	\$1,779	\$2,379	118	GLA40ELPS3D	\$1,179	\$1,579	165
D2C2440D475TM	\$2,149	\$2,849	118	GLASSBIN5.25	\$54	\$69	365
D2C2440D476SC	\$2,049	\$2,729	118	GLASSBIN6.38	\$54	\$69	365
D2C2440D476TM	\$2,429	\$3,229	118	GLASSBIN8.5	\$54	\$69	365
D2C2440D477SC	\$2,049	\$2,729	118	GLB30MLSS3D	\$499	\$649	165
D2C2440D477TM	\$2,429	\$3,229	118	GLB30ULSS3D	\$599	\$799	165
D2C2441D4MF76SP	\$3,899	\$5,179	106	GLB36MLSS3D	\$599	\$799	165
D2C2441D4MF76TP	\$4,199	\$5,579	106	GLB36ULSS3D	\$649	\$849	165
D2C2441D4MF83SP	\$3,899	\$5,179	106	GLB40MLSS3D	\$649	\$849	165
D2C2441D4MF83TP	\$4,199	\$5,579	106	GLB40ULSS3D	\$699	\$929	165
D2M2441MF76	\$1,729	\$2,379	202	GR2030D4FP1N	\$2,779	\$3,699	35
D2M2441MF83	\$1,729	\$2,379	202	GR2034D4RP1N	\$3,049	\$4,049	35
DM163066	\$949	\$1,249	211	GR2040D4AP1L	\$3,599	\$4,799	35
DM163074	\$1,029	\$1,379	211	GR2040D4AP1R	\$3,599	\$4,799	35
DM163075	\$1,029	\$1,379	211	GR2067D4CP1N	\$6,029	\$7,999	35
DM163076	\$1,279	\$1,699	211	GR2440D4FP1N	\$4,079	\$5,399	35
DM163077	\$1,279	\$1,699	211	GR2444D4RP1N	\$4,779	\$6,379	35
DM164066	\$1,179	\$1,579	211	HT-MAGORG	\$49	\$69	365





Model	Price USD	Price CAD	Page	Model	Price USD	Price CAD	Page
HT-ORGKIT	\$109	\$149	365	JLA30FKSC3D86K	\$829	\$1,099	160
HT-STORAGETRAY	\$49	\$69	365	JLA30FKSCVC76	\$1,398	\$1,929	156
IM0030CPFPDT	\$1,529	\$2,029	185	JLA30FKSCVC76K	\$1,149	\$1,529	160
IM0040CPFPDT	\$1,779	\$2,379	185	JLA30FKSCVC77	\$1,528	\$2,099	156
IM2030RPFPDT	\$1,099	\$1,449	185	JLA30FKSCVC77K	\$1,249	\$1,649	160
IM2030RSFPDT	\$999	\$1,329	185	JLA30FKSCVC83	\$1,528	\$2,099	156
IM2430RPFPDT	\$1,329	\$1,749	185	JLA30FKSCVC83K	\$1,249	\$1,649	160
IM2430RSFPDT	\$1,229	\$1,629	185	JLA30FKSCVC86	\$1,528	\$2,099	156
IM2440RPFPDT	\$1,429	\$1,899	185	JLA30FKSCVC86K	\$1,249	\$1,649	160
IM2440RSFPDT	\$1,329	\$1,749	185	JLA30RKSC3D76	\$849	\$1,149	157
IM3040RPFPDT	\$1,649	\$2,199	185	JLA30RKSC3D76K	\$729	\$979	161
IM3040RSFPDT	\$1,549	\$2,049	185	JLA30RKSC3D77	\$979	\$1,349	157
IM3048RPFPDT	\$1,779	\$2,379	185	JLA30RKSC3D77K	\$829	\$1,099	161
IM3048RSFPDT	\$1,679	\$2,229	185	JLA30RKSC3D83	\$979	\$1,349	157
IM3072RPFPDT	\$2,199	\$2,929	186	JLA30RKSC3D83K	\$829	\$1,099	161
IM3072RSFPDT	\$2,099	\$2,799	186	JLA30RKSC3D86	\$979	\$1,349	157
IM3640RPFPDT	\$1,779	\$2,379	186	JLA30RKSC3D86K	\$829	\$1,099	175
IM3640RSFPDT	\$1,679	\$2,229	186	JLA30RKSCVC76	\$1,398	\$1,929	157
IM3648RPFPDT	\$1,979	\$2,629	186	JLA30RKSCVC76K	\$1,149	\$1,529	161
IM3648RSFPDT	\$1,879	\$2,499	186	JLA30RKSCVC77	\$1,528	\$2,099	175
IM4836RPFPDT	\$1,979	\$2,629	186	JLA30RKSCVC77K	\$1,249	\$1,649	161
IM6036RPFPDT	\$2,199	\$2,929	186	JLA30RKSCVC83	\$1,528	\$2,099	157
JLA30DKSC3D76	\$849	\$1,149	155	JLA30RKSCVC83K	\$1,249	\$1,649	161
JLA30DKSC3D76K	\$729	\$979	159	JLA30RKSCVC86	\$1,528	\$2,099	157
JLA30DKSC3D77	\$979	\$1,349	155	JLA30RKSCVC86K	\$1,249	\$1,649	161
JLA30DKSC3D77K	\$829	\$1,099	159	JLA36DKSC3D76	\$949	\$1,299	155
JLA30DKSC3D83	\$979	\$1,349	155	JLA36DKSC3D76K	\$799	\$1,049	159
JLA30DKSC3D83K	\$829	\$1,099	159	JLA36DKSC3D77	\$1,079	\$1,479	155
JLA30DKSC3D86	\$979	\$1,349	155	JLA36DKSC3D77K	\$899	\$1,199	159
JLA30DKSC3D86K	\$829	\$1,099	159	JLA36DKSC3D83	\$1,079	\$1,479	155
JLA30DKSCVC76	\$1,398	\$1,929	155	JLA36DKSC3D83K	\$899	\$1,199	159
JLA30DKSCVC76K	\$1,149	\$1,529	159	JLA36DKSC3D86	\$1,079	\$1,479	155
JLA30DKSCVC77	\$1,528	\$2,099	159	JLA36DKSC3D86K	\$899	\$1,199	159
JLA30DKSCVC77K	\$1,249	\$1,649	159	JLA36DKSCVC76	\$1,498	\$2,049	155
JLA30DKSCVC83	\$1,528	\$2,099	155	JLA36DKSCVC76K	\$1,229	\$1,629	159
JLA30DKSCVC83K	\$1,249	\$1,649	159	JLA36DKSCVC77	\$1,628	\$2,229	155
JLA30DKSCVC86	\$1,528	\$2,099	155	JLA36DKSCVC77K	\$1,329	\$1,779	159
JLA30DKSCVC86K	\$1,249	\$1,649	159	JLA36DKSCVC83	\$1,628	\$2,229	155
JLA30FKSC3D76	\$849	\$1,149	156	JLA36DKSCVC83K	\$1,329	\$1,779	159
JLA30FKSC3D76K	\$729	\$979	159	JLA36DKSCVC86	\$1,628	\$2,229	155
JLA30FKSC3D77	\$979	\$1,349	156	JLA36DKSCVC86K	\$1,329	\$1,779	159
JLA30FKSC3D77K	\$829	\$1,099	159	JLA36FKSC3D76	\$949	\$1,299	156
JLA30FKSC3D83	\$979	\$1,349	156	JLA36FKSC3D76K	\$799	\$1,049	160
JLA30FKSC3D83K	\$829	\$1,099	159	JLA36FKSC3D77	\$1,079	\$1,479	156
JLA30FKSC3D86	\$979	\$1,349	156	JLA36FKSC3D77K	\$899	\$1,199	160





Model	Dries USD	Price CAD	Dage	Model	Dries USD	Price CAD	Dama
JLA36FKSC3D83	\$1,079	\$1,479	Page 156	JLA40FKSC3D76K	\$879	\$1,179	Page 160
JLA36FKSC3D83K	\$899	\$1,199	160	JLA40FKSC3D77	\$1,179	\$1,629	156
JLA36FKSC3D86	\$1.079		156	JLA40FKSC3D77K	\$979		160
JLA36FKSC3D86K	\$899	. ,	160	JLA40FKSC3D83	\$1,179	\$1,629	156
JLA36FKSCVC76	\$1,498	\$2,049	156	JLA40FKSC3D83K	\$979	\$1,299	160
JLA36FKSCVC76K	\$1,229	\$1,629	160	JLA40FKSC3D86	\$1,179	\$1,629	156
JLA36FKSCVC77	\$1,628	\$2,229	156	JLA40FKSC3D86K	\$979	\$1,299	160
JLA36FKSCVC77K	\$1,329	\$1,779	160	JLA40FKSCVC76	\$1,598	\$2,199	156
JLA36FKSCVC83	\$1,628	\$2,229	156	JLA40FKSCVC76K	\$1,299	\$1,729	160
JLA36FKSCVC83K	\$1,329	\$1,779	160	JLA40FKSCVC77	\$1,728	\$2,379	156
JLA36FKSCVC86	\$1,628	\$2,229	156	JLA40FKSCVC77K	\$1,399	\$1,849	160
JLA36FKSCVC86K	\$1,329	\$1,779	160	JLA40FKSCVC83	\$1,728	\$2,379	156
JLA36RKSC3D76	\$949	\$1,299	157	JLA40FKSCVC83K	\$1,399	\$1,849	160
JLA36RKSC3D76K	\$799	\$1,049	161	JLA40FKSCVC86	\$1,728	\$2,379	156
JLA36RKSC3D77	\$1,079	\$1,479	157	JLA40FKSCVC86K	\$1,399	\$1,849	160
JLA36RKSC3D77K	\$899	\$1,199	161	JLA40RKSC3D76	\$1,049	\$1,429	157
JLA36RKSC3D83	\$1,079	\$1,479	157	JLA40RKSC3D76K	\$879	\$1,179	161
JLA36RKSC3D83K	\$899	\$1,199	161	JLA40RKSC3D77	\$1,179	\$1,629	157
JLA36RKSC3D86	\$1,079	\$1,479	157	JLA40RKSC3D77K	\$979	\$1,299	161
JLA36RKSC3D86K	\$899	\$1,199	161	JLA40RKSC3D83	\$1,179	\$1,629	157
JLA36RKSCVC76	\$1,498	\$2,049	157	JLA40RKSC3D83K	\$979	\$1,299	161
JLA36RKSCVC76K	\$1,229	\$1,629	161	JLA40RKSC3D86	\$1,179	\$1,629	157
JLA36RKSCVC77	\$1,628	\$2,229	157	JLA40RKSC3D86K	\$979	\$1,299	161
JLA36RKSCVC77K	\$1,329	\$1,779	161	JLA40RKSCVC76	\$1,598	\$2,199	157
JLA36RKSCVC83	\$1,628	\$2,229	157	JLA40RKSCVC76K	\$1,299	\$1,729	161
JLA36RKSCVC83K	\$1,329	\$1,779	161	JLA40RKSCVC77	\$1,728	\$2,379	157
JLA36RKSCVC86	\$1,628	\$2,229	157	JLA40RKSCVC77K	\$1,399	\$1,849	161
JLA36RKSCVC86K	\$1,329	\$1,779	161	JLA40RKSCVC83	\$1,728	\$2,379	157
JLA40DKSC3D76	\$1,049		155	JLA40RKSCVC83K	\$1,399	\$1,849	161
JLA40DKSC3D76K	\$879		159	JLA40RKSCVC86	\$1,728	\$2,379	157
JLA40DKSC3D77	\$1,179		155	JLA40RKSCVC86K	\$1,399	\$1,849	161
JLA40DKSC3D77K	\$979		159	LAV1UM-101	\$549	\$729	266
JLA40DKSC3D83	\$1,179		155	LAV2UM-101	\$529	\$729	337
JLA40DKSC3D83K	\$979		159	MA-TRAY2.5	\$32		365
JLA40DKSC3D86	\$1,179		155	MA-TRAY3	\$32		365
JLA40DKSC3D86K	\$979		159	MA-TRAY5	\$32		365
JLA40DKSCVC76	\$1,598		155	MC1230D4FBL	\$1,299		69
JLA40DKSCVC76K	\$1,299		159	MC1230D4FBLE2	\$1,899		69
JLA40DKSCVC77	\$1,728		155	MC1230D4FBR	\$1,299		69
JLA40DKSCVC77K	\$1,399		159	MC1230D4FBRE2	\$1,899		69
JLA40DKSCVC83	\$1,728		155	MC1230D4FPL	\$1,299		69
JLA40DKSCVC83K JLA40DKSCVC86	\$1,399 \$1,728		159 155	MC1230D4FPLE2	\$1,899		69
JLA40DKSCVC86K	\$1,728 \$1,399		155 159	MC1230D4FPR	\$1,299		69
JLA40FKSC3D76	\$1,049		156	MC1230D4FPRE2	\$1,899	\$2,529	69
JEATO: N303D/0	Ψ1,049	Ψ1,≒∠3	130	l			





Model	Price USD	Price CAD	Page	Model	Price USD	Price CAD	Page
MC1230D6FBL	\$1,699	\$2,249	69	MC1630D6FPR	\$1,799	\$2,399	70
MC1230D6FBLE2	\$2,379	\$3,149	69	MC1630D6FPRE2	\$2,549	\$3,399	70
MC1230D6FBR	\$1,699	\$2,249	69	MC1630D6FPRE4	\$3,099	\$4,129	70
MC1230D6FBRE2	\$2,379	\$3,149	69	MC1640D4FBL	\$1,899	\$2,529	71
MC1230D6FPL	\$1,699	\$2,249	69	MC1640D4FBLE2	\$2,629	\$3,499	71
MC1230D6FPLE2	\$2,379	\$3,149	69	MC1640D4FBLE4	\$3,149	\$4,179	71
MC1230D6FPR	\$1,699	\$2,249	69	MC1640D4FBR	\$1,899	\$2,529	71
MC1230D6FPRE2	\$2,379	\$3,149	69	MC1640D4FBRE2	\$2,629	\$3,499	71
MC1240D4FBL	\$1,749	\$2,329	69	MC1640D4FBRE4	\$3,149	\$4,179	71
MC1240D4FBLE2	\$2,429	\$3,229	69	MC1640D4FPL	\$1,899	\$2,529	71
MC1240D4FBR	\$1,749	\$2,329	69	MC1640D4FPLE2	\$2,629	\$3,499	71
MC1240D4FBRE2	\$2,429	\$3,229	69	MC1640D4FPLE4	\$3,149	\$4,179	71
MC1240D4FPL	\$1,749	\$2,329	69	MC1640D4FPR	\$1,899	\$2,529	71
MC1240D4FPLE2	\$2,429	\$3,229	69	MC1640D4FPRE2	\$2,629	\$3,499	71
MC1240D4FPR	\$1,749	\$2,329	69	MC1640D4FPRE4	\$3,149	\$4,179	71
MC1240D4FPRE2	\$2,429	\$3,229	69	MC1640D6FBL	\$2,379	\$3,149	71
MC1240D6FBL	\$2,199	\$2,929	69	MC1640D6FBLE2	\$3,099	\$4,129	71
MC1240D6FBLE2	\$2,829	\$3,749	69	MC1640D6FBLE4	\$3,549	\$4,729	71
MC1240D6FBR	\$2,199	\$2,929	69	MC1640D6FBR	\$2,379	\$3,149	71
MC1240D6FBRE2	\$2,829	\$3,749	69	MC1640D6FBRE2	\$3,099	\$4,129	71
MC1240D6FPL	\$2,199	\$2,929	69	MC1640D6FBRE4	\$3,549	\$4,729	71
MC1240D6FPLE2	\$2,829	\$3,749	69	MC1640D6FPL	\$2,379	\$3,149	71
MC1240D6FPR	\$2,199	\$2,929	69	MC1640D6FPLE2	\$3,099	\$4,129	71
MC1240D6FPRE2	\$2,829	\$3,749	69	MC1640D6FPLE4	\$3,549	\$4,729	71
MC1630D4FBL	\$1,399	\$1,849	70	MC1640D6FPR	\$2,379	\$3,149	71
MC1630D4FBLE2	\$2,149	\$2,849	70	MC1640D6FPRE2	\$3,099	\$4,129	71
MC1630D4FBLE4	\$2,629	\$3,499	70	MC1640D6FPRE4	\$3,549	\$4,729	71
MC1630D4FBR	\$1,399	\$1,849	70	MC1670D4FBL	\$3,829	\$5,099	72
MC1630D4FBRE2	\$2,149	\$2,849	70	MC1670D4FBLE2	\$4,529	\$6,029	72
MC1630D4FBRE4	\$2,629	\$3,499	70	MC1670D4FBR	\$3,829	\$5,099	72
MC1630D4FPL	\$1,399	\$1,849	70	MC1670D4FBRE2	\$4,529	\$6,029	72
MC1630D4FPLE2	\$2,149	\$2,849	70	MC1670D4FPL	\$3,829	\$5,099	72
MC1630D4FPLE4	\$2,629	\$3,499	70	MC1670D4FPLE2	\$4,529	\$6,029	72
MC1630D4FPR	\$1,399	\$1,849	70	MC1670D4FPR	\$3,829	\$5,099	72
MC1630D4FPRE2	\$2,149	\$2,849	70	MC1670D4FPRE2	\$4,529	\$6,029	72
MC1630D4FPRE4	\$2,629	\$3,499	70	MC1670D6FBL	\$4,199	\$5,579	73
MC1630D6FBL	\$1,799	\$2,399	70	MC1670D6FBLE2	\$4,949	\$6,579	73
MC1630D6FBLE2	\$2,549	\$3,399	70	MC1670D6FBR	\$4,199	\$5,579	73
MC1630D6FBLE4	\$3,099	\$4,129	70	MC1670D6FBRE2	\$4,949	\$6,579	73
MC1630D6FBR	\$1,799	\$2,399	70	MC1670D6FPL	\$4,199	\$5,579	73
MC1630D6FBRE2	\$2,549	\$3,399	70	MC1670D6FPLE2	\$4,949	\$6,579	73
MC1630D6FBRE4	\$3,099	\$4,129	70	MC1670D6FPR	\$4,199	\$5,579	73
MC1630D6FPL	\$1,799	\$2,399	70	MC1670D6FPRE2	\$4,949	\$6,579	73
MC1630D6FPLE2	\$2,549	\$3,399	70	MC2030D4FBL	\$1,699	\$2,249	74
MC1630D6FPLE4	\$3,099	\$4,129	70	MC2030D4FBLE2	\$2,379	\$3,149	74





Model	D.1	D. C. CAD		l Martin	D 1	D.1	
Model MC2030D4FBLE4	\$2,829	Price CAD	Page 74	Model MC2040D6FPRE4	\$3,699	Price CAD	Page 75
MC2030D4FBLE4	\$1,699	\$3,749 \$2,249	74	MC2070D4FBL	\$4,199	\$4,929 \$5,579	75 76
MC2030D4FBRE2	\$1,099		74	MC2070D4FBLE2	\$4,949	\$6,579	76
MC2030D4FBRE4	\$2,379		74	MC2070D4FBR	\$4,199	\$5,579	76
MC2030D4FBRE4	\$1,699		74	MC2070D4FBRE2	\$4,949	\$6,579	76
MC2030D4FPLE2	\$2,379		74	MC2070D4FPL	\$4,199	\$5,579	76
MC2030D4FPLE4	\$2,829		74	MC2070D4FPLE2	\$4,949	\$6,579	76
MC2030D4FPR	\$1,699		74	MC2070D4FPR	\$4,199	\$5,579	76
MC2030D4FPRE2	\$2,379		74	MC2070D4FPRE2	\$4,949	\$6,579	76
MC2030D4FPRE4	\$2,829		74	MC2070D6FBL	\$4,629	\$6,149	77
MC2030D6FBL	\$2,149	\$2,849	74	MC2070D6FBLE2	\$5,349	\$7,099	77
MC2030D6FBLE2	\$2,779	\$3,699	74	MC2070D6FBR	\$4,629	\$6,149	77
MC2030D6FBLE4	\$3,329	\$4,429	74	MC2070D6FBRE2	\$5,349	\$7,099	77
MC2030D6FBR	\$2,149	\$2,849	74	MC2070D6FPL	\$4,629	\$6,149	77
MC2030D6FBRE2	\$2,779	\$3,699	74	MC2070D6FPLE2	\$5,349	\$7,099	77
MC2030D6FBRE4	\$3,329	\$4,429	74	MC2070D6FPR	\$4,629	\$6,149	77
MC2030D6FPL	\$2,149	\$2,849	74	MC2070D6FPRE2	\$5,349	\$7,099	77
MC2030D6FPLE2	\$2,779	\$3,699	74	MC2430D4FBL	\$1,749	\$2,329	78
MC2030D6FPLE4	\$3,329	\$4,429	74	MC2430D4FBLE2	\$2,429	\$3,229	78
MC2030D6FPR	\$2,149	\$2,849	74	MC2430D4FBLE4	\$2,979	\$3,949	78
MC2030D6FPRE2	\$2,779	\$3,699	74	MC2430D4FBR	\$1,749	\$2,329	78
MC2030D6FPRE4	\$3,329	\$4,429	74	MC2430D4FBRE2	\$2,429	\$3,229	78
MC2040D4FBL	\$2,149	\$2,849	75	MC2430D4FBRE4	\$2,979	\$3,949	78
MC2040D4FBLE2	\$2,779	\$3,699	75	MC2430D4FPL	\$1,749	\$2,329	78
MC2040D4FBLE4	\$3,329	\$4,429	75	MC2430D4FPLE2	\$2,429	\$3,229	78
MC2040D4FBR	\$2,149	\$2,849	75	MC2430D4FPLE4	\$2,979	\$3,949	78
MC2040D4FBRE2	\$2,779	\$3,699	75	MC2430D4FPR	\$1,749	\$2,329	78
MC2040D4FBRE4	\$3,329	\$4,429	75	MC2430D4FPRE2	\$2,429	\$3,229	78
MC2040D4FPL	\$2,149		75	MC2430D4FPRE4	\$2,979	\$3,949	78
MC2040D4FPLE2	\$2,779		75	MC2430D6FBL	\$2,199		78
MC2040D4FPLE4	\$3,329		75	MC2430D6FBLE2	\$2,829		78
MC2040D4FPR	\$2,149		75	MC2430D6FBLE4	\$3,429		78
MC2040D4FPRE2	\$2,779		75 75	MC2430D6FBR	\$2,199		78
MC2040D4FPRE4 MC2040D6FBL	\$3,329		75 75	MC2430D6FBRE2	\$2,829		78
MC2040D6FBLE2	\$2,549 \$3,249		75 75	MC2430D6FBRE4 MC2430D6FPL	\$3,429 \$2,199		78 78
MC2040D6FBLE4	\$3,249		75 75	MC2430D6FPLE2	\$2,199		78
MC2040D6FBR	\$2,549		75 75	MC2430D6FPLE4	\$3,429		78
MC2040D6FBRE2	\$3,249		75	MC2430D6FPR	\$2,199		78
MC2040D6FBRE4	\$3,249		75 75	MC2430D6FPRE2	\$2,829		78
MC2040D6FPL	\$2,549		75 75	MC2430D6FPRE4	\$3,429		78
MC2040D6FPLE2	\$3,249		75	MC2440D4FBL	\$2,199		79
MC2040D6FPLE4	\$3,699		75	MC2440D4FBLE2	\$2,829		79
MC2040D6FPR	\$2,549		75	MC2440D4FBLE4	\$3,429		79
MC2040D6FPRE2	\$3,249		75	MC2440D4FBR	\$2,199		79
				I control of the cont			





Model	Price USD	Price CAD	Page	Model	Price USD	Price CAD	Page
MC2440D4FBRE2	\$2,829	\$3,749	79	MODM1630FB	\$579	\$779	214
MC2440D4FBRE4	\$3,429	\$4,549	79	MODM1630FP	\$579	\$779	214
MC2440D4FPL	\$2,199	\$2,929	79	MODM1636FB	\$599	\$799	214
MC2440D4FPLE2	\$2,829	\$3,749	79	MODM1636FP	\$599	\$799	214
MC2440D4FPLE4	\$3,429	\$4,549	79	MODM1640FB	\$649	\$849	214
MC2440D4FPR	\$2,199	\$2,929	79	MODM1640FP	\$649	\$849	214
MC2440D4FPRE2	\$2,829	\$3,749	79	MODM2030FB	\$599	\$799	214
MC2440D4FPRE4	\$3,429	\$4,549	79	MODM2030FP	\$599	\$799	214
MC2440D6FBL	\$2,629	\$3,499	79	MODM2036FB	\$649	\$849	214
MC2440D6FBLE2	\$3,329	\$4,429	79	MODM2036FP	\$649	\$849	214
MC2440D6FBLE4	\$3,829	\$5,099	79	MODM2040FB	\$649	\$849	214
MC2440D6FBR	\$2,629	\$3,499	79	MODM2040FP	\$649	\$849	214
MC2440D6FBRE2	\$3,329	\$4,429	79	MODM2430FB	\$649	\$849	214
MC2440D6FBRE4	\$3,829	\$5,099	79	MODM2430FP	\$649	\$849	214
MC2440D6FPL	\$2,629	\$3,499	79	MODM2436FB	\$649	\$849	214
MC2440D6FPLE2	\$3,329	\$4,429	79	MODM2436FP	\$649	\$849	214
MC2440D6FPLE4	\$3,829	\$5,099	79	MODM2440FB	\$699	\$929	214
MC2440D6FPR	\$2,629	\$3,499	79	MODM2440FP	\$699	\$929	214
MC2440D6FPRE2	\$3,329	\$4,429	79	MPUSHKIT	\$149	\$199	345
MC2440D6FPRE4	\$3,829	\$5,099	79	MR1630D4FBE0	\$1,249	\$1,699	53
MGKIT	\$87	\$129	370	MR1630D4FBE2	\$1,899	\$2,599	53
MGKIT70	\$149	\$199	370	MR1630D4FBE4L	\$2,979	\$4,079	53
MHANDLEKIT	\$279	\$379	366	MR1630D4FBE4R	\$2,979	\$4,079	53
MLC30IKSS3D	\$1,179	\$1,579	143	MR1630D4FPE0	\$1,249	\$1,699	53
MLC30IKSS3DK	\$1,029	\$1,379	146	MR1630D4FPE2	\$1,899	\$2,599	53
MLC30IKSSVC	\$1,349	\$1,799	143	MR1630D4FPE4L	\$2,979	\$4,079	53
MLC30IKSSVCK	\$1,079	\$1,429	146	MR1630D4FPE4R	\$2,979	\$4,079	53
MLC36IKSS3D	\$1,249	\$1,649	143	MR1630D6FBE0	\$1,549	\$2,129	53
MLC36IKSS3DK	\$1,079	\$1,429	146	MR1630D6FBE2	\$2,199	\$2,999	53
MLC36IKSSVC	\$1,449	\$1,929	143	MR1630D6FBE4L	\$3,329	\$4,549	53
MLC36IKSSVCK	\$1,049	\$1,399	146	MR1630D6FBE4R	\$3,329	\$4,549	53
MLC40IKSS3D	\$1,299	\$1,729	143	MR1630D6FPE0	\$1,549	\$2,129	53
MLC40IKSS3DK	\$1,079	\$1,429	146	MR1630D6FPE2	\$2,199	\$2,999	53
MLC40IKSSVC	\$1,599	\$2,129	143	MR1630D6FPE4L	\$3,329	\$4,549	53
MLC40IKSSVCK	\$1,249	\$1,649	146	MR1630D6FPE4R	\$3,329	\$4,549	53
MLC48IKSS3D	\$1,379	\$1,829	143	MR1636D4FBE0	\$1,399	\$1,929	53
MLC48IKSS3DK	\$1,129	\$1,499	146	MR1636D4FBE2	\$2,049	\$2,799	53
MLC48IKSSVC	\$1,849	\$2,449	143	MR1636D4FBE4L	\$3,149	\$4,299	53
MLC48IKSSVCK	\$1,499	\$1,999	146	MR1636D4FBE4R	\$3,149	\$4,299	53
MODM1230FB	\$499	\$649	214	MR1636D4FPE0	\$1,399	\$1,929	53
MODM1230FP	\$499	\$649	214	MR1636D4FPE2	\$2,049	\$2,799	53
MODM1236FB	\$579	\$779	214	MR1636D4FPE4L	\$3,149	\$4,299	53
MODM1236FP	\$579	\$779	214	MR1636D4FPE4R	\$3,149	\$4,299	53
MODM1240FB	\$599	\$799	214	MR1636D6FBE0	\$1,699	\$2,329	53
MODM1240FP	\$599	\$799	214	MR1636D6FBE2	\$2,349	\$3,229	53





Model	Price USD	Price CAD	Page	Model	Price USD	Price CAD	Page
MR1636D6FBE4L	\$3,499	\$4,799	53	MR1672D6FBE2	\$4,479	\$6,129	55
MR1636D6FBE4R	\$3,499	\$4,799	53	MR1672D6FPE0	\$3,829	\$5,249	55
MR1636D6FPE0	\$1,699	\$2,329	53	MR1672D6FPE2	\$4,479	\$6,129	55
MR1636D6FPE2	\$2,349	\$3,229	53	MR2030D4FBE0	\$1,499	\$2,049	55
MR1636D6FPE4L	\$3,499	\$4,799	53	MR2030D4FBE2	\$2,149	\$2,949	55
MR1636D6FPE4R	\$3,499	\$4,799	53	MR2030D4FBE4L	\$3,249	\$4,449	55
MR1640D4FBE0	\$1,699	\$2,329	54	MR2030D4FBE4R	\$3,249	\$4,449	55
MR1640D4FBE2	\$2,349	\$3,229	54	MR2030D4FPE0	\$1,499	\$2,049	55
MR1640D4FBE4L	\$3,499	\$4,799	54	MR2030D4FPE2	\$2,149	\$2,949	55
MR1640D4FBE4R	\$3,499	\$4,799	54	MR2030D4FPE4L	\$3,249	\$4,449	55
MR1640D4FPE0	\$1,699	\$2,329	54	MR2030D4FPE4R	\$3,249	\$4,449	55
MR1640D4FPE2	\$2,349	\$3,229	54	MR2030D6FBE0	\$1,799	\$2,479	55
MR1640D4FPE4L	\$3,849	\$4,799	54	MR2030D6FBE2	\$2,449	\$3,349	55
MR1640D4FPE4R	\$3,849	\$4,799	54	MR2030D6FBE4L	\$3,599	\$4,929	55
MR1640D6FBE0	\$1,999	\$2,749	54	MR2030D6FBE4R	\$3,599	\$4,929	55
MR1640D6FBE4L	\$3,849	\$5,279	54	MR2030D6FPE0	\$1,799	\$2,479	55
MR1640D6FBE4R	\$3,849	\$5,279	54	MR2030D6FPE2	\$2,449	\$3,349	55
MR1640D6FPE0	\$1,999	\$2,749	54	MR2030D6FPE4L	\$3,599	\$4,929	55
MR1640D6FBE2	\$2,649	\$3,449	54	MR2030D6FPE4R	\$3,599	\$4,929	55
MR1640D6FPE2	\$2,649	\$3,629	54	MR2036D4FBE0	\$1,649	\$2,249	56
MR1640D6FPE4L	\$3,849	\$5,279	54	MR2036D4FBE2	\$2,299	\$3,149	56
MR1640D6FPE4R	\$3,849	\$5,279	54	MR2036D4FBE4L	\$3,429	\$4,699	56
MR1648D4FBE0	\$1,879	\$2,579	54	MR2036D4FBE4R	\$3,429	\$4,699	56
MR1648D4FBE2	\$2,529	\$3,479	54	MR2036D4FPE0	\$1,649	\$2,249	56
MR1648D4FBE4L	\$3,699	\$5,079	54	MR2036D4FPE2	\$2,299	\$3,149	56
MR1648D4FBE4R	\$3,699	\$5,079	54	MR2036D4FPE4L	\$3,429	\$4,699	56
MR1648D4FBE2	\$2,529	\$3,479	54	MR2036D4FPE4R	\$3,429	\$4,699	56
MR1648D4FPE4R	\$3,699	\$5,079	54	MR2036D6FBE0	\$1,949	\$2,679	56
MR1648D6FBE0	\$2,179	\$2,979	54	MR2036D6FBE2	\$2,599	\$3,549	56
MR1648D6FBE2	\$2,829	\$3,879	54	MR2036D6FBE4L	\$3,779	\$5,179	56
MR1648D4FPE0	\$1,879	\$2,429	54	MR2036D6FBE4R	\$3,779	\$5,179	56
MR1648D4FPE2	\$2,529	\$3,279	54	MR2036D6FPE0	\$1,949	\$2,679	56
MR1648D4FPE4L	\$3,699	\$5,079	54	MR2036D6FPE2	\$2,599	\$3,549	56
MR1648D4FPE4R	\$3,699	\$5,079	54	MR2036D6FPE4L	\$3,779	\$5,179	56
MR1648D6FBE4L	\$4,049	\$5,549	54	MR2036D6FPE4R	\$3,779	\$5,179	56
MR1648D6FBE4R	\$4,049	\$5,549	54	MR2040D4FBE0	\$1,899	\$2,599	56
MR1648D6FPE0	\$2,179	\$2,979	54	MR2040D4FBE2	\$2,549	\$3,499	56
MR1648D6FPE2	\$2,829	\$3,879	54	MR2040D4FBE4L	\$3,729	\$5,099	56
MR1648D6FPE4L	\$4,049	\$5,549	54	MR2040D4FBE4R	\$3,729	\$5,099	56
MR1648D6FPE4R	\$4,049	\$5,549	54	MR2040D4FPE0	\$1,899	\$2,599	56
MR1672D4FBE0	\$3,529	\$4,829	55	MR2040D4FPE2	\$2,549	\$3,499	56
MR1672D4FBE2	\$4,179	\$5,729	55	MR2040D4FPE4L	\$3,729	\$5,099	56
MR1672D4FPE0	\$3,529	\$4,829	55	MR2040D4FPE4R	\$3,729	\$5,099	56
MR1672D4FPE2	\$4,179	\$5,729	55	MR2040D6FBE0	\$2,199	\$2,999	56
MR1672D6FBE0	\$3,829	\$5,249	55	MR2040D6FBE2	\$2,849	\$3,899	56



400



Model	Price USD	Price CAD	Page	Model	Price USD	Price CAD	Page
MR2040D6FBE4L	\$4,079	\$5,579	56	MR2430D6FPE4R	\$3,679	\$5,049	58
MR2040D6FBE4R	\$4,079	\$5,579	56	MR2436D4FBE0	\$1,699	\$2,329	58
MR2040D6FPE0	\$2,199	\$2,999	56	MR2436D4FBE2	\$2,349	\$3,229	58
MR2040D6FPE2	\$2,849	\$3,899	56	MR2436D4FBE4L	\$3,499	\$4,799	58
MR2040D6FPE4L	\$4,079	\$5,579	56	MR2436D4FBE4R	\$3,499	\$4,799	58
MR2040D6FPE4R	\$4,079	\$5,579	56	MR2436D4FPE0	\$1,699	\$2,329	58
MR2048D4FBE0	\$2,079	\$2,849	57	MR2436D4FPE2	\$2,349	\$3,229	58
MR2048D4FBE2	\$2,729	\$3,749	57	MR2436D4FPE4L	\$3,499	\$4,799	58
MR2048D4FBE4L	\$3,929	\$5,379	57	MR2436D4FPE4R	\$3,499	\$4,799	58
MR2048D4FBE4R	\$3,929	\$5,379	57	MR2436D6FBE0	\$1,999	\$2,749	59
MR2048D4FPE0	\$2,079	\$2,989	57	MR2436D6FBE2	\$2,649	\$3,629	59
MR2048D4FPE2	\$2,729	\$3,749	57	MR2436D6FBE4L	\$3,849	\$5,279	59
MR2048D4FPE4L	\$3,929	\$5,379	57	MR2436D6FBE4R	\$3,849	\$5,279	59
MR2048D4FPE4R	\$3,929	\$5,379	57	MR2436D6FPE0	\$1,999	\$2,749	59
MR2048D6FBE0	\$2,379	\$3,249	57	MR2436D6FPE2	\$2,649	\$3,629	59
MR2048D6FBE2	\$3,029	\$4,149	57	MR2436D6FPE4L	\$3,849	\$5,279	59
MR2048D6FBE4L	\$4,299	\$5,899	57	MR2436D6FPE4R	\$3,849	\$5,279	59
MR2048D6FBE4R	\$4,299	\$5,899	57	MR2440D4FBE0	\$1,949	\$2,679	59
MR2048D6FPE0	\$2,379	\$3,249	57	MR2440D4FBE2	\$2,599	\$3,549	59
MR2048D6FPE2	\$3,029	\$4,149	57	MR2440D4FBE4L	\$3,799	\$5,199	59
MR2048D6FPE4L	\$4,299	\$5,899	57	MR2440D4FBE4R	\$3,799	\$5,199	59
MR2048D6FPE4R	\$4,299	\$5,899	57	MR2440D4FPE0	\$1,949	\$2,679	59
MR2072D4FBE0	\$3,699	\$5,079	57	MR2440D4FPE2	\$2,599	\$3,549	59
MR2072D4FBE2	\$4,349	\$5,949	57	MR2440D4FPE4L	\$3,799	\$5,199	59
MR2072D4FPE0	\$3,699	\$5,079	57	MR2440D4FPE4R	\$3,799	\$5,199	59
MR2072D4FPE2	\$4,349	\$5,949	57	MR2440D6FBE0	\$2,249	\$3,079	59
MR2072D6FBE0	\$3,999	\$5,479	58	MR2440D6FBE2	\$2,899	\$3,979	59
MR2072D6FBE2	\$4,649	\$6,379	58	MR2440D6FBE4L	\$4,149	\$5,679	59
MR2072D6FPE0	\$3,999	\$5,479	58	MR2440D6FBE4R	\$4,149	\$5,679	59
MR2072D6FPE2	\$4,649	\$6,379	58	MR2440D6FPE0	\$2,249	\$3,079	59
MR2430D4FBE0	\$1,549	\$2,129	58	MR2440D6FPE2	\$2,899	\$3,979	59
MR2430D4FBE2	\$2,199	\$2,999	58	MR2440D6FPE4L	\$4,149	\$5,679	59
MR2430D4FBE4L	\$3,299	\$4,529	58	MR2440D6FPE4R	\$4,149	\$5,679	59
MR2430D4FBE4R	\$3,299	\$4,529	58	MR2448D4FBE0	\$2,129	\$2,929	59
MR2430D4FPE0	\$1,549	\$2,129	58	MR2448D4FBE2	\$2,779	\$3,799	59
MR2430D4FPE2	\$2,199	\$2,999	58	MR2448D4FBE4L	\$3,999	\$5,479	59
MR2430D4FPE4L	\$3,299	\$4,529	58	MR2448D4FBE4R	\$3,999	\$5,479	59
MR2430D4FPE4R	\$3,299	\$4,529	58	MR2448D4FPE0	\$2,129	\$2,929	59
MR2430D6FBE0	\$1,849	\$2,529	58	MR2448D4FPE2	\$2,779	\$3,799	59
MR2430D6FBE2	\$2,499	\$3,429	58	MR2448D4FPE4L	\$3,999	\$5,479	59
MR2430D6FBE4L	\$3,679	\$5,049	58	MR2448D4FPE4R	\$3,999	\$5,479	59
MR2430D6FBE4R	\$3,679	\$5,049	58	MR2448D6FBE0	\$2,429	\$3,329	60
MR2430D6FPE0	\$1,849	\$2,529	58	MR2448D6FBE2	\$3,079		60
MR2430D6FPE2	\$2,499	\$3,429	58	MR2448D6FBE4L	\$4,349		60
MR2430D6FPE4L	\$3,679	\$5,049	58	MR2448D6FBE4R	\$4,349		60
	Ψ5,575	40,010	55		Ψ 1,0 τ0	40,010	





Madal	Dries USD	Dries CAD	Dage	Model	Dries USD	Dries CAD	Dage
Model MR2448D6FPE0	\$2.429	Price CAD	Page 60	Model MR3040D6FPE0		Price CAD	Page 62
MR2448D6FPE0	\$3,079	\$3,329 \$4,229	60	MR3040D6FPE0	\$3,249 \$3,899	\$4,449 \$5,349	62
MR2448D6FPE4L	\$4,349		60	MR3040D6FPE4L	\$4,879		62
MR2448D6FPE4R	\$4,349	\$5,949	60	MR3048D4FBE0	\$2,629	\$3,599	62
MR2472D4FBE0	\$3,899		60	MR3048D4FBE2	\$3,779		62
MR2472D4FBE2	\$4,549		60	MR3048D4FBE4L	\$4,729	\$6,479	62
MR2472D4FPE0	\$3,899	\$5,349	60	MR3048D4FPE0	\$2.629	\$3,599	62
MR2472D4FPE2	\$4.549		60	MR3048D4FPE2	\$3,779		62
MR2472D6FBE0	\$4,199	\$5,749	60	MR3048D4FPE4L	\$4,729	\$6,479	62
MR2472D6FBE2	\$4,849	\$6,649	60	MR3048D6FBE0	\$2,929	\$3,999	62
MR2472D6FPE0	\$4,199	\$5,749	60	MR3048D6FBE2	\$4,079	\$5,579	62
MR2472D6FPE2	\$4,849	\$6,649	60	MR3048D6FBE4L	\$5,079	\$6,949	62
MR3030D4FBE0	\$2,049	\$2,799	61	MR3048D6FPE0	\$3,429	\$4,699	62
MR3030D4FBE2	\$3,199	\$4,379	61	MR3048D6FPE2	\$4,079	\$5,579	62
MR3030D4FBE4L	\$4,029	\$5,529	61	MR3048D6FPE4L	\$5,079	\$6,949	62
MR3030D4FPE0	\$2,049	\$2,799	61	MSMK30D4P	\$149	\$199	367
MR3030D4FPE2	\$3,199	\$4,379	61	MSMK30D6P	\$279	\$379	368
MR3030D4FPE4L	\$4,029	\$5,529	61	MSMK30D6SRP	\$149	\$199	368
MR3030D6FBE0	\$2,349	\$3,229	61	MSMK40D4P	\$349	\$449	368
MR3030D6FBE2	\$3,499	\$4,799	61	MSMK40D6P	\$479	\$629	368
MR3030D6FBE4L	\$4,399	\$6,029	61	MSMK40D6SRP	\$349	\$449	368
MR3030D6FPE0	\$2,849	\$3,899	61	MSMK48D4P	\$479	\$629	368
MR3030D6FPE2	\$3,499	\$4,799	61	MSMK70D4P	\$629	\$829	368
MR3030D6FPE4L	\$4,399	\$6,029	61	MSMK70D6SRP	\$629	\$829	368
MR3036D4FBE0	\$2,199	\$2,999	61	P2C1230D4FBSC	\$699	\$929	85
MR3036D4FBE2	\$3,349	\$4,579	61	P2C1230D4FPSC	\$699	\$929	85
MR3036D4FBE4L	\$4,199	\$5,749	61	P2C1236D4FBSC	\$779	\$1,029	85
MR3036D4FPE0	\$2,199	\$2,999	61	P2C1236D4FPSC	\$779	\$1,029	85
MR3036D4FPE2	\$3,349	\$4,579	61	P2C1240D4FBSC	\$879	\$1,179	85
MR3036D4FPE4L	\$4,199		61	P2C1240D4FPSC	\$879		85
MR3036D6FBE0	\$2,499		61	P2C1626D4FBFS	\$829		86
MR3036D6FBE2	\$3,649		61	P2C1626D4FBFT	\$1,229		86
MR3036D6FBE4L	\$4,579		61	P2C1626D4FBMM	\$779		86
MR3036D6FPE0	\$2,999		61	P2C1626D4FBSC	\$699		86
MR3036D6FPE2	\$3,649		61	P2C1626D4FBTU	\$1,149		86
MR3036D6FPE4L MR3040D4FBE0	\$4,579		61	P2C1626D4FPFS P2C1626D4FPFT	\$829		86
MR3040D4FBE2	\$2,449 \$3,599		62	P2C1626D4FPF1	\$1,229 \$779		86 86
MR3040D4FBE4L	\$4,529		62 62	P2C1626D4FPMM	\$699		86
MR3040D4FBE0	\$2,449		62	P2C1626D4FPTU	\$1,149		86
MR3040D4FPE0	\$3,599		62	P2C1620D4FP10	\$879		86
MR3040D4FPE4L	\$4,529		62	P2C1630D4FBFT	\$1,299		86
MR3040D6FBE0	\$2,749		62	P2C1630D4FBMM	\$829		86
MR3040D6FBE2	\$3,899		62	P2C1630D4FBSC	\$779		86
MR3040D6FBE4L	\$4,879		62	P2C1630D4FBTU	\$1,229		86
	Ψ.,070	+ 2,0.0			4.,220	+.,020	





Model	Price USD	Price CAD	Page	Model	Price USD	Price CAD	Page
P2C1630D4FPFS	\$879	\$1,179	86	P2C2O36D4FBFS	\$1,029	\$1,379	89
P2C1630D4FPFT	\$1,299	\$1,729	86	P2C2O36D4FBFT	\$1,499	\$1,999	89
P2C1630D4FPMM	\$829	\$1,099	86	P2C2O36D4FBMM	\$979	\$1,299	89
P2C1630D4FPSC	\$779	\$1,029	86	P2C2036D4FBSC	\$929	\$1,229	89
P2C1630D4FPTU	\$1,229	\$1,629	86	P2C2O36D4FBTU	\$1,379	\$1,829	89
P2C1636D4FBFS	\$999	\$1,329	87	P2C2O36D4FPFS	\$1,029	\$1,379	89
P2C1636D4FBFT	\$1,449	\$1,929	87	P2C2O36D4FPFT	\$1,499	\$1,999	89
P2C1636D4FBMM	\$929	\$1,229	87	P2C2O36D4FPMM	\$979	\$1,299	89
P2C1636D4FBSC	\$879	\$1,179	87	P2C2O36D4FPSC	\$929	\$1,229	89
P2C1636D4FBTU	\$1,329	\$1,779	87	P2C2O36D4FPTU	\$1,379	\$1,829	89
P2C1636D4FPFS	\$999	\$1,329	87	P2C2O4OD4FBFS	\$1,129	\$1,499	89
P2C1636D4FPFT	\$1,449	\$1,929	87	P2C2O4OD4FBFT	\$1,579	\$2,099	89
P2C1636D4FPMM	\$929	\$1,229	87	P2C2O4OD4FBMM	\$1,049	\$1,399	89
P2C1636D4FPSC	\$879	\$1,179	87	P2C2O4OD4FBSC	\$999	\$1,329	89
P2C1636D4FPTU	\$1,329	\$1,779	87	P2C2O4OD4FBTU	\$1,449	\$1,929	89
P2C1640D4FBFS	\$1,029	\$1,379	87	P2C2O4OD4FPFS	\$1,129	\$1,499	89
P2C1640D4FBFT	\$1,499	\$1,999	87	P2C2O4OD4FPFT	\$1,579	\$2,099	89
P2C1640D4FBMM	\$979	\$1,299	87	P2C2O4OD4FPMM	\$1,049	\$1,399	89
P2C1640D4FBSC	\$929	\$1,229	87	P2C2040D4FPSC	\$999	\$1,329	89
P2C1640D4FBTU	\$1,379	\$1,829	87	P2C2O4OD4FPTU	\$1,449	\$1,929	89
P2C1640D4FPFS	\$1,029	\$1,379	87	P2C2072D4FBFS	\$3,179	\$4,229	90
P2C1640D4FPFT	\$1,499	\$1,999	87	P2C2072D4FBFT	\$3,729	\$4,949	90
P2C1640D4FPMM	\$979	\$1,299	87	P2C2O72D4FBMM	\$3,099	\$4,129	90
P2C1640D4FPSC	\$929	\$1,229	87	P2C2072D4FBSC	\$2,949	\$3,929	90
P2C1640D4FPTU	\$1,379	\$1,829	87	P2C2072D4FBTU	\$3,399	\$4,529	90
P2C1672D4FBFS	\$2,829	\$3,749	88	P2C2072D4FPFS	\$3,179	\$4,229	90
P2C1672D4FBFT	\$3,249	\$4,329	88	P2C2072D4FPFT	\$3,729	\$4,949	90
P2C1672D4FBMM	\$2,749	\$3,649	88	P2C2O72D4FPMM	\$3,099	\$4,129	90
P2C1672D4FBSC	\$2,679	\$3,549	88	P2C2072D4FPSC	\$2,949	\$3,929	90
P2C1672D4FBTU	\$3,129	\$4,149	88	P2C2072D4FPTU	\$3,399	\$4,529	90
P2C1672D4FPFS	\$2,829	\$3,749	88	P2C2430D4FBFS	\$1,029	\$1,379	90
P2C1672D4FPFT	\$3,249	\$4,329	88	P2C2430D4FBFT	\$1,499	\$1,999	90
P2C1672D4FPMM	\$2,749	\$3,649	88	P2C2430D4FBMM	\$979		90
P2C1672D4FPSC	\$2,679		88	P2C2430D4FBSC	\$929		90
P2C1672D4FPTU	\$3,129	\$4,149	88	P2C2430D4FBTU	\$1,379	\$1,829	90
P2C2030D4FBFS	\$929	\$1,229	88	P2C2430D4FPFS	\$1,029		90
P2C2030D4FBFT	\$1,329	\$1,779	88	P2C2430D4FPFT	\$1,499	\$1,999	90
P2C2O3OD4FBMM	\$879	\$1,179	88	P2C2430D4FPMM	\$979		90
P2C2030D4FBSC	\$829	\$1,099	88	P2C2430D4FPSC	\$929		90
P2C2030D4FBTU	\$1,279		88	P2C2430D4FPTU	\$1,379		90
P2C2O3OD4FPFS	\$929	\$1,229	88	P2C2436D4FBFS	\$1,129		91
P2C2O3OD4FPFT	\$1,329	\$1,779	88	P2C2436D4FBFT	\$1,579		91
P2C2O3OD4FPMM	\$879	\$1,179	88	P2C2436D4FBMM	\$1,049		91
P2C2030D4FPSC	\$829	\$1,099	88	P2C2436D4FBSC	\$999		91
P2C2O3OD4FPTU	\$1,279	\$1,699	88	P2C2436D4FBTU	\$1,449	\$1,929	91





Madal	Daine HCD	Deles CAD	D	Madal	Duine UCD	Delea CAD	D
Model		Price CAD	Page	Model		Price CAD	Page
P2C2436D4FPFS	\$1,129	\$1,499	91	P2SM-GKIT72D6P	\$899	\$1,199	367
P2C2436D4FPFT	\$1,579	\$2,099	91	P2SM-GKIT72D6SR	\$899		367
P2C2436D4FPMM P2C2436D4FPSC	\$1,049	\$1,399	91 91	P2SMEXTENDKIT P2SM-GKIT20D4P	\$149 \$329		370 370
P2C2436D4FP3C	\$999	\$1,329	91	P2SM-GKIT20D4P	\$329 \$329		
	\$1,449	\$1,929		P2SM-GKIT20D4P	\$329 \$329		370
P2C2440D4FBFS	\$1,149	\$1,529	91	P2SM-GKIT30D4P			370
P2C2440D4FBFT	\$1,629 \$1.129	\$2,179	91	P2SM-GKIT30D4P	\$379 \$379		370
P2C2440D4FBMM P2C2440D4FBSC		\$1,499	91 91	P2SM-GKIT30D6SR	\$379 \$449		370 370
P2C2440D4FBTU	\$1,049	\$1,399	91	P2SM-GKIT36D4SP	\$499		370
P2C2440D4FBT0	\$1,499 \$1,149	\$1,999	91	P2SM-GKIT36D4P	\$499		370
P2C2440D4FPFT		\$1,529 \$2,179	91	P2SM-GKIT36D6SR	\$449		370
P2C2440D4FPF1	\$1,629 \$1,129	\$1,499	91	P2SM-GKIT40D4P	\$499		370
P2C2440D4FPSC	\$1,049	\$1,499	91	P2SM-GKIT40D4P	\$499		370
P2C2440D4FPTU	\$1,499	\$1,999	91	P2SM-GKIT40D6SR	\$529		370
P2C2472D4FBFS	\$3.429	\$4,549	92	P2SM-GKIT48D4P	\$599		370
P2C2472D4FBFT	\$3,429	\$5.179	92	P2SM-GKIT48D6P	\$599		370
P2C2472D4FBMM	\$3,399	\$4,529	92	P2SM-GKIT48D6SR	\$879		370
P2C2472D4FBSC	\$3,329	\$4,429	92	P2SM-GKIT72D4P	\$899	. ,	370
P2C2472D4FBTU	\$3,779	\$5,029	92	P2SM-GKIT72D6P	\$899	. ,	370
P2C2472D4FPFS	\$3,429	\$4,549	92	P2SM-GKIT72D6SR	\$149	. ,	370
P2C2472D4FPFT	\$3,899	\$5,179	92	P2SMKIT26D4P	\$149		370
P2C2472D4FPMM	\$3,399	\$4,529	92	P2SMKIT30D4P	\$149		370
P2C2472D4FPSC	\$3,329	\$4,429	92	P2SMKIT30D6P	\$279		370
P2C2472D4FPTU	\$3,779	\$5,029	92	P2SMKIT30D6SRP	\$279		369
P2ELECTRIC	\$450	\$599	365	P2SMKIT36D4P	\$349		367
P2PUSHKIT	\$229	\$299	366	P2SMKIT36D6P	\$429		367
P2RMGKIT	\$87	\$129	370	P2SMKIT36D6SRP	\$429		369
P2RMGKITFL	\$149	\$199	370	P2SMKIT40D4P	\$349		368
P2SMEXTENDKIT	\$149	\$199	370	P2SMKIT40D6P	\$429	\$579	368
P2SM-GKIT20D4P	\$329	\$429	370	P2SMKIT40D6SRP	\$429	\$579	369
P2SM-GKIT26D4P	\$329	\$429	370	P2SMKIT48D4P	\$429	\$579	368
P2SM-GKIT30D4P	\$329	\$429	370	P2SMKIT48D6P	\$499	\$649	368
P2SM-GKIT30D6P	\$379	\$499	370	P2SMKIT48D6SRP	\$499	\$649	369
P2SM-GKIT30D6SR	\$379	\$499	370	P2SMKIT72D4P	\$699	\$929	369
P2SM-GKIT36D4P	\$449	\$599	370	P2SMKIT72D6P	\$699	\$929	369
P2SM-GKIT36D6P	\$499	\$649	370	P2SMKIT72D6SRP	\$699	\$929	369
P2SM-GKIT36D6SR	\$499	\$649	370	PC1630D4TLE76	\$2,299	\$3,049	97
P2SM-GKIT40D4P	\$449	\$599	370	PC1630D4TLE77	\$2,299	\$3,049	97
P2SM-GKIT40D6P	\$499	\$649	370	PC1630D4TLE83	\$2,449	\$3,249	97
P2SM-GKIT40D6SR	\$499	\$649	370	PC1630D4TNN76	\$1,749	\$2,329	97
P2SM-GKIT48D4P	\$529	\$699	370	PC1630D4TNN77	\$1,749	\$2,329	97
P2SM-GKIT48D6P	\$599	\$799	370	PC1630D4TNN83	\$1,929	\$2,579	97
P2SM-GKIT48D6SR	\$599	\$799	370	PC1630D4TRE76	\$2,299	\$3,049	97
P2SM-GKIT72D4P	\$879	\$1,179	367				





m = m							
Model	Price USD	Price CAD	Page	Model	Price USD	Price CAD	Page
PC1630D4TRE77	\$2,299	\$3,049	97	PC2030D4TRE77	\$2,449	\$3,249	98
PC1630D4TRE83	\$2,449	\$3,249	97	PC2030D4TRE83	\$2,629	\$3,499	98
PC1630D6TLE76	\$2,679	\$3,549	97	PC2030D6TLE76	\$2,879	\$3,829	99
PC1630D6TLE77	\$2,679	\$3,549	97	PC2030D6TLE77	\$2,879	\$3,829	99
PC1630D6TLE83	\$2,879	\$3,829	97	PC2030D6TLE83	\$3,049	\$4,049	99
PC1630D6TNN76	\$2,149	\$2,989	97	PC2030D6TNN76	\$2,299	\$3,049	99
PC1630D6TNN77	\$2,149	\$2,989	97	PC2030D6TNN77	\$2,299	\$3,049	99
PC1630D6TNN83	\$2,299	\$3,049	97	PC2030D6TNN83	\$2,449	\$3,249	99
PC1630D6TRE76	\$2,679	\$3,549	97	PC2030D6TRE76	\$2,879	\$3,829	99
PC1630D6TRE77	\$2,679	\$3,549	97	PC2030D6TRE77	\$2,879	\$3,829	99
PC1630D6TRE83	\$2,879	\$3,829	97	PC2030D6TRE83	\$3,049	\$4,049	99
PC1640D4TLE76	\$2,629	\$3,499	97	PC2040D4TLE76	\$2,749	\$3,649	99
PC1640D4TLE77	\$2,629	\$3,499	97	PC2040D4TLE77	\$2,749	\$3,649	99
PC1640D4TLE83	\$2,749	\$3,649	97	PC2040D4TLE83	\$2,999	\$3,999	99
PC1640D4TNN76	\$2,099	\$2,799	97	PC2040D4TNN76	\$2,249	\$2,999	99
PC1640D4TNN77	\$2,099	\$2,799	97	PC2040D4TNN77	\$2,249	\$2,999	99
PC1640D4TNN83	\$2,249	\$2,999	97	PC2040D4TNN83	\$2,349	\$3,129	99
PC1640D4TRE76	\$2,629	\$3,499	97	PC2040D4TRE76	\$2,749	\$3,649	99
PC1640D4TRE77	\$2,629	\$3,499	97	PC2040D4TRE77	\$2,749	\$3,649	99
PC1640D4TRE83	\$2,749	\$3,649	97	PC2040D4TRE83	\$2,999	\$3,999	99
PC1640D6TLE76	\$3,049	\$4,049	98	PC2040D6TLE76	\$3,179	\$4,229	99
PC1640D6TLE77	\$3,049	\$4,049	98	PC2040D6TLE77	\$3,179	\$4,229	99
PC1640D6TLE83	\$3,179	\$4,229	98	PC2040D6TLE83	\$3,349	\$4,449	99
PC1640D6TNN76	\$2,449	\$3,249	98	PC2040D6TNN76	\$2,629	\$3,499	99
PC1640D6TNN77	\$2,449	\$3,249	98	PC2040D6TNN77	\$2,629	\$3,499	99
PC1640D6TNN83	\$2,629	\$3,499	98	PC2040D6TNN83	\$2,749	\$3,649	99
PC1640D6TRE76	\$3,049	\$4,049	98	PC2040D6TRE76	\$3,179	\$4,229	99
PC1640D6TRE77	\$3,049	\$4,049	98	PC2040D6TRE77	\$3,179	\$4,229	99
PC1640D6TRE83	\$3,179	\$4,229	98	PC2040D6TRE83	\$3,349	\$4,449	99
PC1648D4TLE76	\$3,029	\$4,029	98	PC2048D4TLE76	\$3,179		100
PC1648D4TLE77	\$3,029	\$4,029	98	PC2048D4TLE77	\$3,179		100
PC1648D4TLE83	\$3,179	\$4,229	98	PC2048D4TLE83	\$3,299		100
PC1648D4TNN76	\$2,449	\$3,249	98	PC2048D4TNN76	\$2,579		100
PC1648D4TNN77	\$2,449	\$3,249	98	PC2048D4TNN77	\$2,579		100
PC1648D4TNN83	\$2,579	\$3,429	98	PC2048D4TNN83	\$2,679		100
PC1648D4TRE76	\$3,029	\$4,029	98	PC2048D4TRE76	\$3,179		100
PC1648D4TRE77	\$3,029	\$4,029	98	PC2048D4TRE77	\$3,179		100
PC1648D4TRE83	\$3,179	\$4,229	98	PC2048D4TRE83	\$3,299		100
PC2030D4TLE76	\$2,449	\$3,249	98	PC2430D4TLE76	\$2,629		100
PC2030D4TLE77	\$2,449	\$3,249	98	PC2430D4TLE77	\$2,629		100
PC2030D4TLE83	\$2,629	\$3,499	98	PC2430D4TLE83	\$2,749		100
PC2030D4TNN76	\$1,929	\$2,579	98	PC2430D4TNN76	\$2,099		100
PC2030D4TNN77 PC2030D4TNN83	\$1,929	\$2,579 \$2,799	98	PC2430D4TNN77 PC2430D4TNN83	\$2,099 \$2,249		100
	\$2,099	\$2,799	98		\$2,249		
PC2030D4TRE76	\$2,449	\$3,249	98	PC2430D4TRE76	\$2,629	\$3,499	100





Model	Price USD	Price CAD	Page	Model	Price USD	Price CAD	Page
PC2430D4TRE77	\$2,629	\$3,499	100	PL3.530TLSC83D4	\$1,679	\$2,229	150
PC2430D4TRE83	\$2,749	\$3,649	100	PL3.530TLSC83DV	\$1,899	\$2,529	150
PC2430D6TLE76	\$3,049	\$4,049	100	PL3.540TLSC76D3	\$1,799	\$2,399	150
PC2430D6TLE77	\$3,049	\$4,049	100	PL3.540TLSC76D4	\$1,799	\$2,399	150
PC2430D6TLE83	\$3,179	\$4,229	100	PL3.540TLSC76DV	\$2,099	\$2,799	150
PC2430D6TNN76	\$2,449	\$3,249	100	PL3.540TLSC77D3	\$1,799	\$2,399	150
PC2430D6TNN77	\$2,449	\$3,249	100	PL3.540TLSC77D4	\$1,799	\$2,399	150
PC2430D6TNN83	\$2,629	\$3,499	100	PL3.540TLSC77DV	\$2,099	\$2,799	150
PC2430D6TRE76	\$3,049	\$4,049	100	PL3.540TLSC83D3	\$2,029	\$2,699	150
PC2430D6TRE77	\$3,049	\$4,049	100	PL3.540TLSC83D4	\$2,029	\$2,699	150
PC2430D6TRE83	\$3,179	\$4,229	100	PL3.540TLSC83DV	\$2,279	\$3,029	150
PC2440D4TLE76	\$2,999	\$3,999	101	PL5.030TLSC76D3	\$2,029	\$2,699	150
PC2440D4TLE77	\$2,999	\$3,999	101	PL5.030TLSC76D4	\$2,029	\$2,699	150
PC2440D4TLE83	\$3,129	\$4,149	101	PL5.030TLSC76DV	\$2,279	\$3,029	150
PC2440D4TNN76	\$2,349	\$3,129	101	PL5.030TLSC77D3	\$2,029	\$2,699	150
PC2440D4TNN77	\$2,349	\$3,129	101	PL5.030TLSC77D4	\$2,029	\$2,699	150
PC2440D4TNN83	\$2,579	\$3,429	101	PL5.030TLSC77DV	\$2,279	\$3,029	150
PC2440D4TRE76	\$2,999	\$3,999	101	PL5.030TLSC83D3	\$2,179	\$2,899	150
PC2440D4TRE77	\$2,999	\$3,999	101	PL5.030TLSC83D4	\$2,179	\$2,899	150
PC2440D4TRE83	\$3,129	\$4,149	101	PL5.030TLSC83DV	\$2,399	\$3,199	150
PC2440D6TLE76	\$3,349	\$4,449	101	PL5.040TLSC76D3	\$2,349	\$3,129	151
PC2440D6TLE77	\$3,349	\$4,449	101	PL5.040TLSC76D4	\$2,349	\$3,129	151
PC2440D6TLE83	\$3,549	\$4,729	101	PL5.040TLSC76DV	\$2,579	\$3,429	151
PC2440D6TNN76	\$2,749	\$3,649	101	PL5.040TLSC77D3	\$2,349	\$3,129	151
PC2440D6TNN77	\$2,749	\$3,649	101	PL5.040TLSC77D4	\$2,349	\$3,129	151
PC2440D6TNN83	\$2,999	\$3,999	101	PL5.040TLSC77DV	\$2,579	\$3,429	151
PC2440D6TRE76	\$3,349	\$4,449	101	PL5.040TLSC83D3	\$2,449	\$3,249	151
PC2440D6TRE77	\$3,349	\$4,449	101	PL5.040TLSC83D4	\$2,449	\$3,249	151
PC2440D6TRE83	\$3,549	\$4,729	101	PL5.040TLSC83DV	\$2,699	\$3,599	151
PC2448D4TLE76	\$3,299	\$4,379	101	PLGKIT	\$87	\$129	370
PC2448D4TLE77	\$3,299	\$4,379	101	PLM1630G	\$799	\$1,049	127
PC2448D4TLE83	\$3,449	\$4,579	101	PLM1630GB	\$799	\$1,049	127
PC2448D4TNN76	\$2,679	\$3,549	101	PLM1630GBLE	\$1,329	\$1,779	127
PC2448D4TNN77	\$2,679	\$3,549	101	PLM1630GBRE	\$1,329	\$1,779	127
PC2448D4TNN83	\$2,949	\$3,929	101	PLM1630GLE	\$1,329	\$1,779	127
PC2448D4TRE76	\$3,299	\$4,379	101	PLM1630GRE	\$1,329	\$1,779	127
PC2448D4TRE77	\$3,299	\$4,379	101	PLM1640G	\$1,029	\$1,379	127
PC2448D4TRE83	\$3,449	\$4,579	101	PLM1640GB	\$1,029	\$1,379	127
PL3.530TLSC76D3	\$1,479	\$1,979	150	PLM1640GBLE	\$1,449	\$1,929	127
PL3.530TLSC76D4	\$1,479	\$1,979	150	PLM1640GBRE	\$1,449	\$1,929	127
PL3.530TLSC76DV	\$1,729	\$2,199	150	PLM1640GLE	\$1,449	\$1,929	127
PL3.530TLSC77D3	\$1,479	\$1,979	150	PLM1640GRE	\$1,449	\$1,929	127
PL3.530TLSC77D4	\$1,479	\$1,979	150	PLM2030G	\$899	\$1,199	127
PL3.530TLSC77DV	\$1,729	\$2,199	150	PLM2030GB	\$899	\$1,199	127
PL3.530TLSC83D3	\$1,679	\$2,229	150	PLM2030GBLE	\$1,399	\$1,989	127





Model	Price USD	Price CAD	Page	Model	Price USD	Price CAD	Page
PLM2030GBRE	\$1,399	\$1,989	127	RC1626D4FB1	\$649	\$989	122
PLM2030GLE	\$1,399	\$1,989	127	RC1626D4FP1	\$649	\$989	122
PLM2030GRE	\$1,399	\$1,989	127	RC1636D4FB1	\$829	\$1,099	122
PLM2040G	\$1,099	\$1,449	127	RC1636D4FP1	\$829	\$1,099	122
PLM2040GB	\$1,099	\$1,449	127	RC2026D4FB1	\$779	\$1,029	122
PLM2040GBLE	\$1,499	\$1,999	127	RC2026D4FP1	\$779	\$1,029	122
PLM2040GBRE	\$1,499	\$1,999	127	RC2036D4FB1	\$1,049	\$1,399	122
PLM2040GLE	\$1,499	\$1,999	127	RC2036D4FP1	\$1,049	\$1,399	122
PLM2040GRE	\$1,499	\$1,999	127	RC2426D4FB1	\$829	\$1,099	123
PLM2430G	\$1,029	\$1,379	127	RC2426D4FP1	\$829	\$1,099	123
PLM2430GB	\$1,029	\$1,379	127	RC2436D4FB1	\$1,149	\$1,529	123
PLM2430GBLE	\$1,449	\$1,929	127	RC2436D4FP1	\$1,149	\$1,529	123
PLM2430GBRE	\$1,449	\$1,929	127	RSMK20D4P	\$199	\$279	123
PLM2430GLE	\$1,449	\$1,929	127	RSMK26D4P	\$199	\$279	123
PLM2430GRE	\$1,449	\$1,929	127	RSMK36D4P	\$199	\$279	123
PLM2440G	\$1,149	\$1,529	128	SLEDS12	\$429	\$579	266
PLM2440GB	\$1,149	\$1,529	128	SLEDS24	\$479	\$629	266
PLM2440GBLE	\$1,549	\$2,049	128	SLEDS30	\$579	\$779	266
PLM2440GBRE	\$1,549	\$2,049	128	SLEDS36	\$699	\$929	266
PLM2440GLE	\$1,549	\$2,049	128	SWAY _{TM}	\$189	\$249	371
PLM2440GRE	\$1,549	\$2,049	128	TA24MCO102-8CS8	\$1,929	\$2,579	333
PLSMK30D4P	\$199	\$279	367	TA24UCO100-8CS1	\$2,029	\$2,699	333
PLSMK40D4P	\$349	\$449	368	TA24UCO93-8CS1	\$1,799	\$2,399	333
PM2430T76	\$1,499	\$1,999	368	TA24UCO95-8CS1	\$2,279	\$3,029	333
PM2430T77	\$1,499	\$1,999	368	TA24UCO96-8CS1	\$1,949	\$2,599	333
PM2430T83	\$1,629	\$2,179	205	TA24UCO97-8CS1	\$2,029	\$2,699	333
PM2440T76	\$1,629	\$2,179	205	TA30MCO102-8CS8	\$2,029	\$2,699	333
PM2440T77	\$1,629	\$2,179	205	TA30UCO100-8CS1	\$2,649	\$3,529	334
PM2440T83	\$1,879	\$2,499	205	TA30UCO93-8CS1	\$2,349	\$3,129	334
PM3040T76	\$1,749	\$2,329	205	TA30UCO95-8CS1	\$2,899	\$3,989	334
PM3040T77	\$1,749	\$2,329	205	TA30UCO96-8CS1	\$2,549	\$3,399	334
PM3040T83	\$1,979	\$2,629	205	TA30UCO97-8CS1	\$2,649	\$3,529	334
PM3640T76	\$1,979	\$2,629	205	TA36MCO102-8CS8	\$2,199	\$2,929	334
PM3640T77	\$1,979	\$2,629	205	TA36UCO100-8CR1	\$2,929	\$3,879	334
PM3640T83	\$2,149	\$2,989	205	TA36UCO100-8CS2	\$2,849	\$3,799	334
PMGKIT2430	\$549	\$729	205	TA36UCO93-8CR1	\$2,529	\$3,349	334
PMGKIT2440	\$549	\$729	205	TA36UCO93-8CS2	\$2,479		334
PMGKIT3030	\$599	\$799	205	TA36UCO95-8CR1	\$3,179		334
PMGKIT3040	\$599	\$799	205	TA36UCO95-8CS2	\$3,129		334
PMGKIT3630	\$649	\$989	205	TA36UCO96-8CR1	\$2,749		334
PMGKIT3640	\$649	\$989	205	TA36UCO96-8CS2	\$2,699		334
POMM	\$379	\$499	366	TA36UCO97-8CR1	\$2,929		334
QUICKCADDY	\$80	\$100	348	TA36UCO97-8CS2	\$2,849		334
RC1620D4FB1	\$399	\$529	122	TA48MCO102-8CS8	\$2,479		335
RC1620D4FP1	\$399	\$529	122	TA48UCO100-8CS2	\$3,629	\$4,829	335





				I.			
Model	Price USD	Price CAD	Page	Model	Price USD	Price CAD	Page
TA48UCO93-8CS2	\$3,329	\$4,429	335	TB25UCO93-8	\$2,399	\$3,199	333
TA48UCO95-8CS2	\$3,879	\$5,149	335	TB25UCO94-1	\$2,399	\$3,199	333
TA48UCO96-8CS2	\$3,529	\$4,699	335	TB25UCO94-8	\$2,399	\$3,199	333
TA48UCO97-8CS2	\$3,629	\$4,829	335	TB31UCO90-1	\$1,999	\$2,649	333
TA56UCO100-8CR1	\$4,949	\$6,599	335	TB31UCO90-8	\$1,999	\$2,649	333
TA56UCO100-8CS2	\$4,729	\$6,279	335	TB31UCO91-1	\$1,999	\$2,649	333
TA56UCO93-8CR1	\$4,279	\$5,699	335	TB31UCO91-8	\$1,999	\$2,649	333
TA56UCO93-8CS2	\$4,079	\$5,429	335	TB31UCO92-1	\$2,099	\$2,799	333
TA56UCO95-8CR1	\$5,399	\$7,199	335	TB31UCO92-8	\$2,099	\$2,799	333
TA56UCO95-8CS2	\$5,149	\$6,989	335	TB31UCO93-1	\$2,549	\$3,399	333
TA56UCO96-8CR1	\$4,699	\$6,249	335	TB31UCO93-8	\$2,549	\$3,399	333
TA56UCO96-8CS2	\$4,479	\$5,949	335	TB31UCO94-1	\$2,549	\$3,399	333
TA56UCO97-8CR1	\$4,949	\$6,599	335	TB31UCO94-8	\$2,549	\$3,399	333
TA56UCO97-8CS2	\$4,729	\$6,279	335	TB37UCO90-1	\$2,099	\$2,799	334
TA60MDO102-8CS9	\$2,979	\$3,949	336	TB37UCO90-8	\$2,099	\$2,799	334
TA60UDO100-8CS3	\$4,679	\$6,229	336	TB37UCO91-1	\$2,099	\$2,799	334
TA60UDO100-8CS7	\$4,679	\$6,229	336	TB37UCO91-8	\$2,099	\$2,799	334
TA60UDO93-8CS3	\$4,049	\$5,379	336	TB37UCO92-1	\$2,279	\$3,029	334
TA60UDO93-8CS7	\$4,049	\$5,379	336	TB37UCO92-8	\$2,279	\$3,029	334
TA60UDO95-8CS3	\$5,129	\$6,829	336	TB37UCO93-1	\$2,679	\$3,549	334
TA60UDO95-8CS7	\$5,129	\$6,829	336	TB37UCO93-8	\$2,679	\$3,549	334
TA60UDO96-8CS3	\$4,429	\$5,899	336	TB37UCO94-1	\$2,679	\$3,549	334
TA60UDO96-8CS7	\$4,429	\$5,899	336	TB37UCO94-8	\$2,679	\$3,549	334
TA60UDO97-8CS3	\$4,629	\$6,149	336	TB49UCO90-1	\$2,549	\$3,399	335
TA60UDO97-8CS4	\$4,629	\$6,149	314	TB49UCO90-8	\$2,549	\$3,399	335
TA60UDO97-8CS7	\$4,629	\$6,149	336	TB49UCO91-1	\$2,549	\$3,399	335
TA72UDO100-8WD1	\$5,699	\$7,579	337	TB49UCO91-8	\$2,549	\$3,399	335
TA72UDO100-8WM1	\$5,699	\$7,579	336	TB49UCO92-1	\$2,679	\$3,549	335
TA72UDO93-8WD1	\$4,929	\$6,549	337	TB49UCO92-8	\$2,679	\$3,549	335
TA72UDO93-8WM1	\$4,929	\$6,549	336	TB49UCO93-1	\$3,249	\$4,329	335
TA72UDO95-8WD1	\$6,199	\$8,249	337	TB49UCO93-8	\$3,249	\$4,329	335
TA72UDO95-8WM1	\$6,199	\$8,249	336	TB49UCO94-1	\$3,249	\$4,329	335
TA72UDO96-8WD1	\$5,399	\$7,179	337	TB49UCO94-8	\$3,249	\$4,329	335
TA72UDO96-8WM1	\$5,399	\$7,179	336	TB61UDO90-1D2	\$3,299	\$4,379	336
TA72UDO97-8WD1	\$5,699	\$7,579	337	TB61UDO90-8D2	\$3,299	\$4,379	336
TA72UDO97-8WM1	\$5,699	\$7,579	336	TB61UDO91-1D2	\$3,299	\$4,379	336
TA72UDO98-8WD1	\$5,499	\$7,299	336	TB61UDO91-8D2	\$3,299	\$4,379	336
TA72UDO98-8WM1	\$5,499	\$7,299	336	TB61UDO92-1D2	\$3,679	\$4,899	336
TB25UCO90-1	\$1,879	\$2,499	333	TB61UDO92-8D2	\$3,679	\$4,899	336
TB25UCO90-8	\$1,879	\$2,499	333	TB61UDO93-1D2	\$4,229	\$5,629	336
TB25UCO91-1	\$1,879	\$2,499	333	TB61UDO93-8D2	\$4,229		336
TB25UCO91-8	\$1,879	\$2,499	333	TB61UDO94-1D2	\$4,229		336
TB25UCO92-1	\$1,999		333	TB61UDO94-8D2	\$4,229		336
TB25UCO92-8	\$1,999	\$2,649	333	TC25UCN21-1	\$1,429	\$1,949	288
TB25UCO93-1	\$2,399	\$3,199	333	TC25UCN21-8	\$1,429	\$1,949	288





Model	Price USD	Price CAD	Page	Model	Price USD	Price CAD	Page
TC31UCN21-1	\$1,599	\$2,199	288	TF13G91	\$1,099	\$1,449	288
TC31UCN21-8	\$1,599	\$2,199	288	TF13G92	\$1,279	\$1,699	288
TC37UCN21-1	\$1,949	\$2,679	289	TF13G93	\$1,679	\$2,229	288
TC37UCN21-8	\$1,949	\$2,679	289	TF13G94	\$1,679	\$2,229	288
TE13G90	\$1,099	\$1,449	288	TF25G90	\$1,429	\$1,899	288
TE13G91	\$1,099	\$1,449	288	TF25G91	\$1,429	\$1,899	288
TE13G92	\$1,279	\$1,699	288	TF25G92	\$1,579	\$2,099	288
TE13G93	\$1,679	\$2,229	288	TF25G93	\$1,999	\$2,649	288
TE13G94	\$1,679	\$2,229	288	TF25G94	\$1,999	\$2,649	288
TE25G90	\$1,429	\$1,899	288	TF25UCO90-1	\$1,879	\$2,499	288
TE25G91	\$1,429	\$1,899	288	TF25UCO90-8	\$1,879	\$2,499	288
TE25G92	\$1,579	\$2,099	288	TF25UCO91-1	\$1,879	\$2,499	288
TE25G93	\$1,999	\$2,649	288	TF25UCO91-8	\$1,879	\$2,499	288
TE25G94	\$1,999	\$2,649	288	TF25UCO92-1	\$1,999	\$2,649	288
TE31G90	\$1,579	\$2,099	289	TF25UCO92-8	\$1,999	\$2,649	288
TE31G91	\$1,579	\$2,099	289	TF25UCO93-1	\$2,399	\$3,199	288
TE31G92	\$1,679	\$2,229	289	TF25UCO93-8	\$2,399	\$3,199	288
TE31G93	\$2,099	\$2,799	289	TF25UCO94-1	\$2,399	\$3,199	288
TE31G94	\$2,099	\$2,799	289	TF25UCO94-8	\$2,399	\$3,199	288
TE37G90	\$1,679	\$2,229	290	TF31G90	\$1,579	\$2,099	289
TE37G91	\$1,679	\$2,229	290	TF31G91	\$1,579	\$2,099	289
TE37G92	\$1,879	\$2,499	290	TF31G92	\$1,679	\$2,229	289
TE37G93	\$2,279	\$3,029	290	TF31G93	\$2,099	\$2,799	289
TE37G94	\$2,279	\$3,029	290	TF31G94	\$2,099	\$2,799	289
TE43G90	\$1,999	\$2,649	291	TF31UCO90-1	\$1,999	\$2,649	289
TE43G91	\$1,999	\$2,649	291	TF31UCO90-8	\$1,999	\$2,649	289
TE43G92	\$2,099	\$2,799	291	TF31UCO91-1	\$1,999	\$2,649	289
TE43G93	\$2,549	\$3,399	291	TF31UCO91-8	\$1,999	\$2,649	289
TE43G94	\$2,549	\$3,399	291	TF31UCO92-1	\$2,099	\$2,799	289
TE49G90	\$2,099	\$2,799	292	TF31UCO92-8	\$2,099		289
TE49G91	\$2,099	\$2,799	292	TF31UCO93-1	\$2,549	\$3,399	289
TE49G92	\$2,279	\$3,029	292	TF31UCO93-8	\$2,549	\$3,399	289
TE49G93	\$2,849	\$3,799	292	TF31UCO94-1	\$2,549	\$3,399	289
TE49G94	\$2,849	\$3,799	292	TF31UCO94-8	\$2,549	\$3,399	289
TE61G90	\$2,399	\$3,199	294	TF37G90	\$1,679		290
TE61G91	\$2,399	\$3,199	294	TF37G91	\$1,679	\$2,229	290
TE61G92	\$2,549	\$3,399	294	TF37G92	\$1,879		290
TE61G93	\$3,129	\$4,149	294	TF37G93	\$2,279		290
TE61G94	\$3,129	\$4,149	294	TF37G94	\$2,279		290
TE73G90	\$2,849	\$3,799	295	TF37UCO90-1	\$2,099		289
TE73G91	\$2,849	\$3,799	295	TF37UCO90-8	\$2,099		289
TE73G92	\$2,979	\$3,949	295	TF37UCO91-1	\$2,099		289
TE73G93	\$3,299	\$4,379	295	TF37UCO91-8	\$2,099		289
TE73G94	\$3,299	\$4,379	295	TF37UCO92-1	\$2,279		289
TF13G90	\$1,099	\$1,449	288	TF37UCO92-8	\$2,279	\$3,029	289



•

Model	Price USD	Price CAD	Page	Model	Price USD	Price CAD	Page
TF37UCO93-1	\$2,679	\$3,549	289	TF43URO93-1	\$2,979	\$3,949	291
TF37UCO93-8	\$2,679	\$3,549	289	TF43URO93-8	\$2,979	\$3,949	291
TF37UCO94-1	\$2,679	\$3,549	289	TF43URO94-1	\$2,979	\$3,949	291
TF37UCO94-8	\$2,679	\$3,549	289	TF43URO94-8	\$2,979	\$3,949	291
TF37ULO90-1	\$2,099	\$2,799	290	TF49G90	\$2,099	\$2,799	293
TF37ULO90-8	\$2,099	\$2,799	290	TF49G91	\$2,099	\$2,799	293
TF37ULO91-1	\$2,099	\$2,799	290	TF49G92	\$2,279	\$3,029	293
TF37ULO91-8	\$2,099	\$2,799	290	TF49G93	\$2,849	\$3,799	293
TF37ULO92-1	\$2,279	\$3,029	290	TF49G94	\$2,849	\$3,799	293
TF37ULO92-8	\$2,279	\$3,029	290	TF49UCO90-1	\$2,549	\$3,399	292
TF37ULO93-1	\$2,679	\$3,549	290	TF49UCO90-8	\$2,549	\$3,399	292
TF37ULO93-8	\$2,679	\$3,549	290	TF49UCO91-1	\$2,549	\$3,399	292
TF37ULO94-1	\$2,679	\$3,549	290	TF49UCO91-8	\$2,549	\$3,399	292
TF37ULO94-8	\$2,679	\$3,549	290	TF49UCO92-1	\$2,679	\$3,549	292
TF37URO90-1	\$2,099	\$2,799	290	TF49UCO92-8	\$2,679	\$3,549	292
TF37URO90-8	\$2,099	\$2,799	290	TF49UCO93-1	\$3,249	\$4,329	292
TF37URO91-1	\$2,099	\$2,799	290	TF49UCO93-8	\$3,249	\$4,329	292
TF37URO91-8	\$2,099	\$2,799	290	TF49UCO94-1	\$3,249	\$4,329	292
TF37URO92-1	\$2,279	\$3,029	290	TF49UCO94-8	\$3,249	\$4,329	292
TF37URO92-8	\$2,279	\$3,029	290	TF49UDO90-1D1	\$3,249	\$4,329	292
TF37URO93-1	\$2,679	\$3,029	290	TF49UDO90-8D1	\$3,249	\$4,329	292
TF37URO93-8	\$2,679	\$3,029	290	TF49UDO91-1D1	\$3,249	\$4,329	292
TF37URO94-1	\$2,679	\$3,029	290	TF49UDO91-8D1	\$3,249	\$4,329	292
TF37URO94-8	\$2,679	\$3,029	290	TF49UDO92-1D1	\$3,299	\$4,379	292
TF43G90	\$1,999	\$2,649	291	TF49UDO92-8D1	\$3,299	\$4,379	292
TF43G91	\$1,999	\$2,649	291	TF49UDO93-1D1	\$3,949	\$5,249	292
TF43G92	\$2,099	\$2,799	291	TF49UDO93-8D1	\$3,949	\$5,249	292
TF43G93	\$2,549	\$3,399	291	TF49UDO94-1D1	\$3,949	\$5,249	292
TF43G94	\$2,549	\$3,399	291	TF49UDO94-8D1	\$3,949	\$5,249	292
TF43ULO90-1	\$2,399		291	TF49ULO90-1	\$2,549		292
TF43ULO90-8	\$2,399		291	TF49ULO90-8	\$2,549		292
TF43ULO91-1	\$2,399		291	TF49ULO91-1	\$2,549		292
TF43ULO91-8	\$2,399		291	TF49ULO91-8	\$2,549		292
TF43ULO92-1	\$2,549		291	TF49ULO92-1	\$2,679		292
TF43ULO92-8	\$2,549		291	TF49ULO92-8	\$2,679		292
TF43ULO93-1	\$2,979		291	TF49ULO93-1	\$3,249		292
TF43ULO93-8	\$2,979		291	TF49ULO93-8	\$3,249		292
TF43ULO94-1	\$2,979		291	TF49ULO94-1	\$3,249		292
TF43ULO94-8	\$2,979		291	TF49ULO94-8	\$3,249		292
TF43URO90-1 TF43URO90-8	\$2,399		291	TF49URO90-1 TF49URO90-8	\$2,549 \$2,549		292 292
TF43URO90-8 TF43URO91-1	\$2,399		291 291	TF49URO90-8	\$2,549 \$2,549		292
TF43URO91-8	\$2,399 \$2,399		291	TF49URO91-8	\$2,549 \$2,549		292
TF43URO91-8 TF43URO92-1	\$2,599 \$2,549		291	TF49URO91-8	\$2,549 \$2,679		292
TF43URO92-8	\$2,549	\$3,399	291	TF49URO92-8	\$2,679	\$3,549	292





Model	Price USD	Price CAD	Page	Model	Price USD	Price CAD	Page
TF49URO93-1	\$3,249	\$4,329	292	TF73UDO90-1D5	\$3,949	\$5,249	295
TF49URO93-8	\$3,249	\$4,329	292	TF73UDO90-1D6	\$3,949	\$5,249	295
TF49URO94-1	\$3,249	\$4,329	292	TF73UDO90-8D3	\$3,949	\$5,249	294
TF49URO94-8	\$3,249	\$4,329	292	TF73UDO90-8D5	\$3,949	\$5,249	295
TF61G90	\$2,399	\$3,199	294	TF73UDO90-8D6	\$3,949	\$5,249	295
TF61G91	\$2,399	\$3,199	294	TF73UDO91-1D3	\$3,949	\$5,249	294
TF61G92	\$2,549	\$3,399	294	TF73UDO91-1D5	\$3,949	\$5,249	295
TF61G93	\$3,129	\$4,149	294	TF73UDO91-1D6	\$3,949	\$5,249	295
TF61G94	\$3,129	\$4,149	294	TF73UDO91-8D3	\$3,949	\$5,249	294
TF61UCO90-1	\$2,849	\$3,799	293	TF73UDO91-8D5	\$3,949	\$5,249	295
TF61UCO90-8	\$2,849	\$3,799	293	TF73UDO91-8D6	\$3,949	\$5,249	295
TF61UCO91-1	\$2,849	\$3,799	293	TF73UDO92-1D3	\$4,079	\$5,429	294
TF61UCO91-8	\$2,849	\$3,799	293	TF73UDO92-1D5	\$4,079	\$5,429	295
TF61UCO92-1	\$2,979	\$3,949	293	TF73UDO92-1D6	\$4,079	\$5,429	295
TF61UCO92-8	\$2,979	\$3,949	293	TF73UDO92-8D3	\$4,079	\$5,429	294
TF61UCO93-1	\$3,299	\$4,379	293	TF73UDO92-8D5	\$4,079	\$5,429	295
TF61UCO93-8	\$3,299	\$4,379	293	TF73UDO92-8D6	\$4,079	\$5,429	295
TF61UCO94-1	\$3,299	\$4,379	293	TF73UDO93-1D3	\$4,679	\$6,229	294
TF61UCO94-8	\$3,299	\$4,379	293	TF73UDO93-1D5	\$4,679	\$6,229	295
TF61UDO90-1D2	\$3,299	\$4,379	293	TF73UDO93-1D6	\$4,679	\$6,229	295
TF61UDO90-1D4	\$3,299	\$4,379	294	TF73UDO93-8D3	\$4,679	\$6,229	294
TF61UDO90-8D2	\$3,299	\$4,379	293	TF73UDO93-8D5	\$4,679	\$6,229	295
TF61UDO90-8D4	\$3,299	\$4,379	294	TF73UDO93-8D6	\$4,679	\$6,229	295
TF61UDO91-1D2	\$3,299	\$4,379	293	TF73UDO94-1D3	\$4,679	\$6,229	294
TF61UDO91-1D4	\$3,299	\$4,379	294	TF73UDO94-1D5	\$4,679	\$6,229	295
TF61UDO91-8D2	\$3,299	\$4,379	293	TF73UDO94-1D6	\$4,679	\$6,229	295
TF61UDO91-8D4	\$3,299	\$4,379	294	TF73UDO94-8D3	\$4,679	\$6,229	294
TF61UDO92-1D2	\$3,679	\$4,899	293	TF73UDO94-8D5	\$4,679	\$6,229	295
TF61UDO92-1D4	\$3,679	\$4,899	294	TF73UDO94-8D6	\$4,679	\$6,229	295
TF61UDO92-8D2	\$3,679		293	TS25UCN21-1	\$1,429		288
TF61UDO92-8D4	\$3,679		294	TS25UCN21-8	\$1,429		288
TF61UDO93-1D2	\$4,229		293	TS31UCN21-1	\$1,599		289
TF61UDO93-1D4	\$4,229		294	TS31UCN21-8	\$1,599		289
TF61UDO93-8D2	\$4,229		293	UC30276FPNE2N	\$3,579		41
TF61UDO93-8D4	\$4,229		294	UC30276FPNE4N	\$4,299		41
TF61UDO94-1D2	\$4,229		293	UC30276RP3E2N	\$4,299		41
TF61UDO94-1D4	\$4,229		294	UC30276RP3E4N	\$4,979		41
TF61UDO94-8D2	\$4,229		293	UC30276RPTE4N	\$5,229		41
TF61UDO94-8D4	\$4,229		294	UC36276FPNE2N UC36276FPNE4N	\$4,299 \$4,070		41
TF73G90 TF73G91	\$2,849 \$2,849		295 295	UC36276FPNE4N UC36276RP3E2N	\$4,979 \$4,979		41 41
			295				
TF73G92 TF73G93	\$2,979 \$3,299		295 295	UC36276RP3E4N UC36276RPTE4N	\$5,679 \$5,879		41 41
TF73G93	\$3,299		295 295	UC48276FPNE2N	\$5,879 \$5,179		41
TF73UDO90-1D3	\$3,299		293	UC48276FPNE4N	\$5,179 \$5,879		41
11/300030-103	φ3,949	φ5,249	234	JCT02/OFFNE4N	φ5,0/9	φ0,049	41





Model	Price USD	Price CAD	Page	Model	Price USD	Price CAD	Page
UC48276RP3E2N	\$5,879	\$8,049	41	VM1SKH3D18	\$479	\$629	283
UC48276RP3E4N	\$6,579	\$8,999	41	VM1SKH3D21	\$479	\$629	283
UC48276RPTE4N	\$6,799	\$9,329	41	VM1SKH4D18	\$629	\$829	283
UGKIT	\$299	\$399	43	VM1SKH4D21	\$629	\$829	283
UHANDLE3076	\$699	\$929	367	VM24H1D18FN	\$1,429	\$1,899	273
UHANDLE3077	\$699	\$929	367	VM24H1D18FS	\$1,929	\$2,579	273
UHANDLE3082	\$699	\$929	367	VM24H1D18PN	\$1,429	\$1,899	273
UHANDLE3083	\$699	\$929	367	VM24H1D18PS	\$1,929	\$2,579	273
UHANDLE3676	\$749	\$999	367	VM24H1D18RN	\$979	\$1,299	273
UHANDLE3677	\$749	\$999	367	VM24H1D18RS	\$1,379	\$1,829	273
UHANDLE3682	\$779	\$1,029	367	VM24H1D18TN	\$1,429	\$1,899	273
UHANDLE3683	\$779	\$1,029	367	VM24H1D18TS	\$1,929	\$2,579	273
UHANDLE4876	\$829	\$1,099	367	VM24H1D21FN	\$1,429	\$1,899	274
UHANDLE4877	\$829	\$1,099	367	VM24H1D21FS	\$1,929	\$2,579	274
UHANDLE4882	\$879	\$1,179	367	VM24H1D21PN	\$1,429	\$1,899	274
UHANDLE4883	\$879	\$1,179	367	VM24H1D21PS	\$1,929	\$2,579	274
USMK27D6P	\$299	\$399	367	VM24H1D21RN	\$979	\$1,299	274
USMK27D6SRP	\$299	\$399	369	VM24H1D21RS	\$1,379	\$1,829	274
UTK30D6A	\$349	\$449	43	VM24H1D21TN	\$1,429	\$1,899	274
UTK30D6ASR	\$349	\$449	369	VM24H1D21TS	\$1,929	\$2,579	274
UTK36D6A	\$349	\$449	43	VM24H2D18FN	\$1,729	\$2,199	273
UTK36D6ASR	\$349	\$449	369	VM24H2D18FS	\$2,279	\$3,029	273
UTK48D6A	\$349	\$449	43	VM24H2D18PN	\$1,729	\$2,199	273
UTK48D6ASR	\$349	\$449	369	VM24H2D18PS	\$2,279	\$3,029	273
VADRAWER12X	\$799		266	VM24H2D21FN	\$1,729		273
VADRAWER24P	\$999		266	VM24H2D21FS	\$2,279		273
VADRAWER24X	\$999		266	VM24H2D21PN	\$1,729		273
VADRAWER30P	\$1,099		266	VM24H2D21PS	\$2,279		273
VADRAWER30X	\$1,099		266	VM2SKH1D18	\$479		284
VADRAWER36P	\$1,249		266	VM2SKH1D21	\$479 \$630		284
VADRAWER36X VAELECTRIC18	\$1,249 \$699		266 266	VM2SKH2D18 VM2SKH2D21	\$629 \$629		284 284
VAELECTRIC18	\$699		266	VM2SKH3D18	\$879		284
VM12H1D18FN	\$649		272	VM2SKH3D10	\$879		284
VM12H1D18FS	\$1,049		272	VM2SKH4D18-	\$1,049		284
VM12H1D21FN	\$649		272	VM2SKH4D21	\$1,049		284
VM12H1D21FS	\$1,049		272	VM30H1D18FN	\$2,279		276
VM12H2D18FN	\$999		272	VM30H1D18FS	\$2,699		276
VM12H2D18FS	\$1,379		272	VM30H1D18PN	\$2,279		276
 VM12H2D21FN	\$999		272	VM30H1D18PS	\$2,699		276
VM12H2D21FS	\$1,379		272	VM30H1D18RN	\$1,379		276
VM1SKH1D18	\$329		283	VM30H1D18RS	\$1,829		276
VM1SKH1D21	\$329		283	VM30H1D18TN	\$2,279		276
VM1SKH2D18	\$429		283	VM30H1D18TS	\$2,699		276
VM1SKH2D21	\$429		283	VM30H1D21FN	\$2,279		277
				1 ==			





Model	Price USD	Price CAD	Page	Model	Price USD	Price CAD	Page
VM30H1D21FS	\$2,699	\$3,599	277	VMGKITH3	\$329	\$429	285
VM30H1D21PN	\$2,279	\$3,02	277	VMGKITH4	\$329	\$429	285
VM30H1D21PS	\$2,699	\$3,599	277	VP12H1D18FN76	\$999	\$1,329	226
VM30H1D21RN	\$1,379	\$1,82	277	VP12H1D18FN77	\$999	\$1,329	226
VM30H1D21RS	\$1,829	\$2,42	277	VP12H1D18FN82	\$1,179	\$1,579	226
VM30H1D21TN	\$2,279	\$3,029	277	VP12H1D18FN83	\$1,179	\$1,579	226
VM30H1D21TS	\$2,699	\$3,599	277	VP12H1D18FS76	\$1,329	\$1,779	226
VM30H2D18FN	\$2,549	\$3,399	278	VP12H1D18FS77	\$1,329	\$1,779	226
VM30H2D18FS	\$3,129	\$4,149	278	VP12H1D18FS82	\$1,549	\$2,049	226
VM30H2D18PN	\$2,549	\$3,399	278	VP12H1D18FS83	\$1,549	\$2,049	226
VM30H2D18PS	\$3,129	\$4,149	278	VP12H1D21FN76	\$999	\$1,329	227
VM30H2D21FN	\$2,549	\$3,399	278	VP12H1D21FN77	\$999	\$1,329	227
VM30H2D21FS	\$3,129	\$4,149	278	VP12H1D21FN82	\$1,179	\$1,579	227
VM30H2D21PN	\$2,549	\$3,399	278	VP12H1D21FN83	\$1,179	\$1,579	227
VM30H2D21PS	\$3,129	\$4,149	278	VP12H1D21FS76	\$1,329	\$1,779	227
VM36H1D18FN	\$3,029	\$4,029	279	VP12H1D21FS77	\$1,329	\$1,779	227
VM36H1D18FS	\$3,599	\$4,779	279	VP12H1D21FS82	\$1,549	\$2,049	227
VM36H1D18PN	\$3,029	\$4,029	279	VP12H1D21FS83	\$1,549	\$2,049	227
VM36H1D18PS	\$3,599	\$4,779	279	VP12H2D18FN76	\$1,279	\$1,699	228
VM36H1D18RN	\$1,829	\$2,429	279	VP12H2D18FN77	\$1,279	\$1,699	228
VM36H1D18RS	\$2,199	\$2,92	279	VP12H2D18FN82	\$1,399	\$1,849	228
VM36H1D18TN	\$3,029	\$4,029	279	VP12H2D18FN83	\$1,399	\$1,849	228
VM36H1D18TS	\$3,599	\$4,779	279	VP12H2D18FS76	\$1,649	\$2,199	228
VM36H1D21FN	\$3,029	\$4,029	280	VP12H2D18FS77	\$1,649	\$2,199	228
VM36H1D21FS	\$3,599	\$4,779	280	VP12H2D18FS82	\$1,799	\$2,399	228
VM36H1D21PN	\$3,029	\$4,029	280	VP12H2D18FS83	\$1,799	\$2,399	228
VM36H1D21PS	\$3,599	\$4,779	280	VP12H2D21FN76	\$1,279	\$1,699	229
VM36H1D21RN	\$1,829	\$2,429	280	VP12H2D21FN77	\$1,279	\$1,699	229
VM36H1D21RS	\$2,199		280	VP12H2D21FN82	\$1,399		229
VM36H1D21TN	\$3,029	\$4,029	280	VP12H2D21FN83	\$1,399	\$1,849	229
VM36H1D21TS	\$3,599	\$4,779	280	VP12H2D21FS76	\$1,649	\$2,199	229
VM36H2D18FN	\$3,379	\$4,499	281	VP12H2D21FS77	\$1,649	\$2,199	229
VM36H2D18FS	\$3,949		281	VP12H2D21FS82	\$1,799		229
VM36H2D18PN	\$3,379	\$4,499	281	VP12H2D21FS83	\$1,799	\$2,399	229
VM36H2D18PS	\$3,949	\$5,249	281	VP24H1D18FN76	\$1,729	\$2,199	230
VM36H2D21FN	\$3,379	\$4,499	281	VP24H1D18FN77	\$1,729	\$2,199	231
VM36H2D21FS	\$3,949		281	VP24H1D18FN82	\$1,899		232
VM36H2D21PN	\$3,379		281	VP24H1D18FN83	\$1,899		233
VM36H2D21PS	\$3,949		281	VP24H1D18FS76	\$2,249		230
VMAKITH1	\$149		285	VP24H1D18FS77	\$2,249		231
VMAKITH2	\$149		285	VP24H1D18FS82	\$2,379		232
VMAKITH3	\$329		285	VP24H1D18FS83	\$2,379		233
VMAKITH4	\$329		285	VP24H1D18PN76	\$1,729		230
VMGKITH1	\$149		285	VP24H1D18PN77	\$1,729		231
VMGKITH2	\$149	\$199	285	VP24H1D18PN82	\$1,899	\$2,529	232





Model	Price USD	Price CAD	Page	Model	Price USD	Price CAD	Page
VP24H1D18PN83	\$1,899	\$2,529	233	VP24H1D21TN76	\$1,729	\$2,199	234
VP24H1D18PS76	\$2,249	\$2,999	230	VP24H1D21TN77	\$1,729	\$2,199	235
VP24H1D18PS77	\$2,249	\$2,999	231	VP24H1D21TN82	\$1,899	\$2,529	236
VP24H1D18PS82	\$2,379	\$3,149	232	VP24H1D21TN83	\$1,899	\$2,529	237
VP24H1D18PS83	\$2,379	\$3,149	233	VP24H1D21TS76	\$2,249	\$2,999	234
VP24H1D18RN76	\$1,279	\$1,699	230	VP24H1D21TS77	\$2,249	\$2,999	235
VP24H1D18RN77	\$1,279	\$1,699	231	VP24H1D21TS82	\$2,379	\$3,149	236
VP24H1D18RN82	\$1,399	\$1,849	232	VP24H1D21TS83	\$2,379	\$3,149	237
VP24H1D18RN83	\$1,399	\$1,849	233	VP24H2D18FN76	\$2,099	\$2,799	238
VP24H1D18RS76	\$1,729	\$2,199	230	VP24H2D18FN77	\$2,099	\$2,799	238
VP24H1D18RS77	\$1,729	\$2,199	231	VP24H2D18FN82	\$2,249	\$2,999	239
VP24H1D18RS82	\$1,849	\$2,449	232	VP24H2D18FN83	\$2,249	\$2,999	239
VP24H1D18RS83	\$1,849	\$2,449	233	VP24H2D18FS76	\$2,529	\$3,349	238
VP24H1D18TN76	\$1,729	\$2,199	230	VP24H2D18FS77	\$2,529	\$3,349	238
VP24H1D18TN77	\$1,729	\$2,199	231	VP24H2D18FS82	\$2,629	\$3,499	239
VP24H1D18TN82	\$1,899	\$2,529	232	VP24H2D18FS83	\$2,629	\$3,499	239
VP24H1D18TN83	\$1,899	\$2,529	233	VP24H2D18PN76	\$2,099	\$2,799	238
VP24H1D18T\$76	\$2,249	\$2,999	230	VP24H2D18PN77	\$2,099	\$2,799	238
VP24H1D18TS77	\$2,249	\$2,999	231	VP24H2D18PN82	\$2,249	\$2,999	239
VP24H1D18TS82	\$2,379	\$3,149	232	VP24H2D18PN83	\$2,249	\$2,999	239
VP24H1D18TS83	\$2,379	\$3,149	233	VP24H2D18PS76	\$2,529	\$3,349	238
VP24H1D21FN76	\$1,729	\$2,199	234	VP24H2D18PS77	\$2,529	\$3,349	238
VP24H1D21FN77	\$1,729	\$2,199	235	VP24H2D18PS82	\$2,629	\$3,499	239
VP24H1D21FN82	\$1,899	\$2,529	236	VP24H2D18PS83	\$2,629	\$3,499	239
VP24H1D21FN83	\$1,899	\$2,529	237	VP24H2D21FN76	\$2,099	\$2,799	240
VP24H1D21F\$76	\$2,249	\$2,999	234	VP24H2D21FN77	\$2,099	\$2,799	240
VP24H1D21FS77	\$2,249	\$2,999	235	VP24H2D21FN82	\$2,249	\$2,999	241
VP24H1D21F\$82	\$2,379	\$3,149	236	VP24H2D21FN83	\$2,249	\$2,999	241
VP24H1D21FS83	\$2,379	\$3,149	237	VP24H2D21FS76	\$2,529	\$3,349	240
VP24H1D21PN76	\$1,729	\$2,199	234	VP24H2D21FS77	\$2,529	\$3,349	240
VP24H1D21PN77	\$1,729	\$2,199	235	VP24H2D21F\$82	\$2,629	\$3,499	241
VP24H1D21PN82	\$1,899	\$2,529	236	VP24H2D21FS83	\$2,629	\$3,499	241
VP24H1D21PN83	\$1,899	\$2,529	237	VP24H2D21PN76	\$2,099	\$2,799	240
VP24H1D21PS76	\$2,249	\$2,999	234	VP24H2D21PN77	\$2,099	\$2,799	240
VP24H1D21P\$77	\$2,249	\$2,999	235	VP24H2D21PN82	\$2,249	\$2,999	241
VP24H1D21P\$82	\$2,379	\$3,149	236	VP24H2D21PN83	\$2,249	\$2,999	241
VP24H1D21PS83	\$2,379	\$3,149	237	VP24H2D21P\$76	\$2,529	\$3,349	240
VP24H1D21RN76	\$1,279	\$1,699	234	VP24H2D21P\$77	\$2,529	\$3,349	240
VP24H1D21RN77	\$1,279	\$1,699	235	VP24H2D21PS82	\$2,629	\$3,499	241
VP24H1D21RN82	\$1,399	\$1,849	236	VP24H2D21PS83	\$2,629	\$3,499	241
VP24H1D21RN83	\$1,399	\$1,849	237	VP30H1D18FN76	\$2,529	\$3,349	242
VP24H1D21R\$76	\$1,729	\$2,199	234	VP30H1D18FN77	\$2,529	\$3,349	243
VP24H1D21R\$77	\$1,729	\$2,199	235	VP30H1D18FN82	\$2,629	\$3,499	244
VP24H1D21R\$82	\$1,849	\$2,449	236	VP30H1D18FN83	\$2,629	\$3,499	245
VP24H1D21RS83	\$1,849	\$2,449	237	VP30H1D18FS76	\$3,099	\$4,129	242





Model	Price USD	Price CAD	Page	Model	Price USD	Price CAD	Page
VP30H1D18FS77	\$3,099	\$4,129	243	VP30H1D21RN82	\$2,099	\$2,799	248
VP30H1D18FS82	\$3,199	\$4,249	244	VP30H1D21RN83	\$2,099	\$2,799	249
VP30H1D18F\$83	\$3,199	\$4,249	245	VP30H1D21R\$76	\$2,449	\$3,249	246
VP30H1D18PN76	\$2,529	\$3,349	242	VP30H1D21R\$77	\$2,449	\$3,249	247
VP30H1D18PN77	\$2,529	\$3,349	243	VP30H1D21R\$82	\$2,579	\$3,429	248
VP30H1D18PN82	\$2,629	\$3,499	244	VP30H1D21R\$83	\$2,579	\$3,429	249
VP30H1D18PN83	\$2,629	\$3,499	245	VP30H1D21TN76	\$2,529	\$3,349	246
VP30H1D18P\$76	\$3,099	\$4,129	242	VP30H1D21TN77	\$2,529	\$3,349	247
VP30H1D18PS77	\$3,099	\$4,129	243	VP30H1D21TN82	\$2,629	\$3,499	248
VP30H1D18PS82	\$3,199	\$4,249	244	VP30H1D21TN83	\$2,629	\$3,499	249
VP30H1D18PS83	\$3,199	\$4,249	245	VP30H1D21TS76	\$3,099	\$4,129	246
VP30H1D18RN76	\$1,949	\$2,599	242	VP30H1D21TS77	\$3,099	\$4,129	247
VP30H1D18RN77	\$1,949	\$2,599	243	VP30H1D21TS82	\$3,199	\$4,249	248
VP30H1D18RN82	\$2,099	\$2,799	244	VP30H1D21TS83	\$3,199	\$4,249	249
VP30H1D18RN83	\$2,099	\$2,799	245	VP30H2D18FN76	\$2,849	\$3,799	250
VP30H1D18RS76	\$2,449	\$3,249	242	VP30H2D18FN77	\$2,849	\$3,799	250
VP30H1D18RS77	\$2,449	\$3,249	243	VP30H2D18FN82	\$3,029	\$4,029	251
VP30H1D18RS82	\$2,579	\$3,429	244	VP30H2D18FN83	\$3,029	\$4,029	251
VP30H1D18RS83	\$2,579	\$3,429	245	VP30H2D18FS76	\$3,399	\$4,529	250
VP30H1D18TN76	\$2,529	\$3,349	242	VP30H2D18FS77	\$3,399	\$4,529	250
VP30H1D18TN77	\$2,529	\$3,349	243	VP30H2D18FS82	\$3,529	\$4,699	251
VP30H1D18TN82	\$2,629	\$3,499	244	VP30H2D18FS83	\$3,529	\$4,699	251
VP30H1D18TN83	\$2,629	\$3,499	245	VP30H2D18PN76	\$2,849	\$3,799	250
VP30H1D18TS76	\$3,099	\$4,129	242	VP30H2D18PN77	\$2,849	\$3,799	250
VP30H1D18TS77	\$3,099	\$4,129	243	VP30H2D18PN82	\$3,029	\$4,029	251
VP30H1D18TS82	\$3,199	\$4,249	244	VP30H2D18PN83	\$3,029	\$4,029	251
VP30H1D18TS83	\$3,199	\$4,249	245	VP30H2D18PS76	\$3,399	\$4,529	250
VP30H1D21FN76	\$2,529	\$3,349	246	VP30H2D18PS77	\$3,399	\$4,529	250
VP30H1D21FN77	\$2,529	\$3,349	247	VP30H2D18PS82	\$3,529	\$4,699	251
VP30H1D21FN82	\$2,629	\$3,499	248	VP30H2D18PS83	\$3,529	\$4,699	251
VP30H1D21FN83	\$2,629	\$3,499	249	VP30H2D21FN76	\$2,849	\$3,799	252
VP30H1D21FS76	\$3,099	\$4,129	246	VP30H2D21FN77	\$2,849	\$3,799	252
VP30H1D21FS77	\$3,099	\$4,129	247	VP30H2D21FN82	\$3,029	\$4,029	253
VP30H1D21FS82	\$3,199	\$4,249	248	VP30H2D21FN83	\$3,029	\$4,029	253
VP30H1D21FS83	\$3,199	\$4,249	249	VP30H2D21FS76	\$3,399	\$4,529	252
VP30H1D21PN76	\$2,529	\$3,349	246	VP30H2D21FS77	\$3,399	\$4,529	252
VP30H1D21PN77	\$2,529	\$3,349	247	VP30H2D21FS82	\$3,529	\$4,699	253
VP30H1D21PN82	\$2,629	\$3,499	248	VP30H2D21FS83	\$3,529	\$4,699	253
VP30H1D21PN83	\$2,629	\$3,499	249	VP30H2D21PN76	\$2,849	\$3,799	252
VP30H1D21PS76	\$3,099	\$4,129	246	VP30H2D21PN77	\$2,849	\$3,799	252
VP30H1D21PS77	\$3,099	\$4,129	247	VP30H2D21PN82	\$3,029	\$4,029	253
VP30H1D21PS82	\$3,199	\$4,249	248	VP30H2D21PN83	\$3,029	\$4,029	253
VP30H1D21PS83	\$3,199	\$4,249	249	VP30H2D21PS76	\$3,399	\$4,529	252
VP30H1D21RN76	\$1,949	\$2,599	246	VP30H2D21PS77	\$3,399	\$4,529	252
VP30H1D21RN77	\$1,949	\$2,599	247	VP30H2D21PS82	\$3,529	\$4,699	253



•

				l			
Model		Price CAD	Page	Model		Price CAD	Page
VP30H2D21P\$83	\$3,529		253	VP36H1D21PS76	\$3,899		258
VP36H1D18FN76	\$3,329		254	VP36H1D21PS77	\$3,899		259
VP36H1D18FN77	\$3,329		255	VP36H1D21PS82	\$4,099		260
VP36H1D18FN82	\$3,449		256	VP36H1D21PS83	\$4,099		261
VP36H1D18FN83	\$3,449		257	VP36H1D21RN76	\$2,629		258
VP36H1D18F\$76	\$3,899		254	VP36H1D21RN77	\$2,629		259
VP36H1D18FS77	\$3,899		255	VP36H1D21RN82	\$2,799		260
VP36H1D18FS82	\$4,099		256	VP36H1D21RN83	\$2,799		261
VP36H1D18FS83	\$4,099		257	VP36H1D21RS76	\$3,199		258
VP36H1D18PN76	\$3,329		254	VP36H1D21RS77	\$3,199		259
VP36H1D18PN77	\$3,329		255	VP36H1D21RS82	\$3,329		260
VP36H1D18PN82	\$3,449		256	VP36H1D21RS83	\$3,329		261
VP36H1D18PN83	\$3,449		257	VP36H1D21TN76	\$3,329		258
VP36H1D18P\$76	\$3,899		254	VP36H1D21TN77	\$3,329		259
VP36H1D18PS77	\$3,899		255	VP36H1D21TN82	\$3,449		260
VP36H1D18PS82	\$4,099		256	VP36H1D21TN83	\$3,449		261
VP36H1D18PS83	\$4,099		257	VP36H1D21TS76	\$3,899		258
VP36H1D18RN76	\$2,629		254	VP36H1D21TS77	\$3,899		259
VP36H1D18RN77	\$2,629		255	VP36H1D21TS82	\$4,099		260
VP36H1D18RN82	\$2,799		256	VP36H1D21TS83	\$4,099		261
VP36H1D18RN83	\$2,799		257	VP36H2D18FN76	\$3,579		262
VP36H1D18RS76	\$3,199		254	VP36H2D18FN77	\$3,579		262
VP36H1D18RS77	\$3,199		255	VP36H2D18FN82	\$3,729		264
VP36H1D18RS82	\$3,329		256	VP36H2D18FN83	\$3,729		264
VP36H1D18RS83	\$3,329		257	VP36H2D18FS76	\$4,229		262
VP36H1D18TN76	\$3,329		254	VP36H2D18FS77	\$4,229		262
VP36H1D18TN77	\$3,329		224	VP36H2D18FS82	\$4,379		264
VP36H1D18TN82	\$3,449		256	VP36H2D18FS83	\$4,379		263
VP36H1D18TN83	\$3,449		257	VP36H2D18PN76	\$3,579		262
VP36H1D18T\$76	\$3,899		254	VP36H2D18PN77	\$3,579		262
VP36H1D18TS77	\$3,899		255	VP36H2D18PN82	\$3,729		263
VP36H1D18TS82	\$4,099		256	VP36H2D18PN83	\$3,729		263
VP36H1D18TS83	\$4,099		257	VP36H2D18PS76	\$4,229		262
VP36H1D21FN76	\$3,329		258	VP36H2D18PS77	\$4,229		262
VP36H1D21FN77	\$3,329		259	VP36H2D18PS82	\$4,379		263
VP36H1D21FN82	\$3,449		260	VP36H2D18PS83	\$4,379		263
VP36H1D21FN83	\$3,449		261	VP36H2D21FN76	\$3,579		264
VP36H1D21F\$76	\$3,899		258	VP36H2D21FN77	\$3,579		264
VP36H1D21FS77	\$3,899		259	VP36H2D21FN82	\$3,729		265
VP36H1D21FS82	\$4,099		260	VP36H2D21FN83	\$3,729		265
VP36H1D21FS83	\$4,099		261	VP36H2D21FS76	\$4,229		264
VP36H1D21PN76	\$3,329		258	VP36H2D21FS77	\$4,229		264
VP36H1D21PN77	\$3,329		259	VP36H2D21FS82	\$4,379		265
VP36H1D21PN82	\$3,449		260	VP36H2D21FS83	\$4,379		265
VP36H1D21PN83	\$3,449	\$4,579	261	VP36H2D21PN76	\$3,579	\$4,749	264





Model	Price USD	Price CAD	Page	Model	Price USD	Price CAD	Page
VP36H2D21PN77	\$3,579	\$4,749	264	YM2531RPSMD382	\$1,799	\$2,399	190
VP36H2D21PN82	\$3,729	\$4,949	265	YM2531RPSMD383	\$1,799	\$2,399	190
VP36H2D21PN83	\$3,729	\$4,949	265	YM2531RPSMD3K76	\$1,799	\$2,399	190
VP36H2D21PS76	\$4,229	\$5,629	264	YM2531RPSMD3K77	\$1,799	\$2,399	190
VP36H2D21PS77	\$4,229	\$5,629	264	YM2531RPSMD3K82	\$1,999	\$2,649	190
VP36H2D21PS82	\$4,379	\$5,829	265	YM2531RPSMD3K83	\$1,999	\$2,649	190
VP36H2D21PS83	\$4,379	\$5,829	265	YM2541RPSMD376	\$1,999	\$2,649	190
VT-PUSHKIT	\$119	\$149	366	YM2541RPSMD377	\$1,999	\$2,649	190
VT-SPOMM	\$349	\$479	366	YM2541RPSMD382	\$2,449	\$3,249	190
VT-SPOMM-L	\$449	\$599	366	YM2541RPSMD383	\$2,449	\$3,249	190
VT-WIREORG	\$49	\$69	365	YM2541RPSMD3K76	\$2,449	\$3,249	190
YC2430D4P1L3	\$1,749	\$2,329	111	YM2541RPSMD3K77	\$2,449	\$3,249	190
YC2430D4P1R3	\$1,749	\$2,329	111	YM2541RPSMD3K82	\$2,579	\$3,429	190
YC2440D4P1L3	\$2,149	\$2,989	111	YM2541RPSMD3K83	\$2,579	\$3,429	190
YC2440D4P1R3	\$2,149	\$2,989	111	YM2733RPCMD376	\$2,249	\$2,999	191
YM0030CIFPD3	\$1,329	\$1,779	199	YM2733RPCMD377	\$2,249	\$2,999	191
YM0030CIFPD4	\$1,329	\$1,779	199	YM2733RPCMD382	\$2,629	\$3,499	191
YM0030CPFPD3	\$1,279	\$1,699	199	YM2733RPCMD383	\$2,629	\$3,499	191
YM0040CIFPD3	\$1,649	\$2,199	199	YM2733RPCMD3K76	\$2,449	\$3,249	191
YM0040CIFPD4	\$1,649	\$2,199	199	YM2733RPCMD3K77	\$2,449	\$3,249	191
YM0040CPFPD3	\$1,529	\$2,029	199	YM2733RPCMD3K82	\$2,749	\$3,649	191
YM2033ANPFNZH83	\$1,639	\$2,179	208	YM2733RPCMD3K83	\$2,749	\$3,649	191
YM2033ANPFNZH84	\$1,639	\$2,179	208	YM2743RPCMD376	\$2,579	\$3,429	191
YM2033ANPFNZH86	\$1,639	\$2,179	208	YM2743RPCMD377	\$2,579	\$3,429	191
YM2040SNPFNZH83	\$1,679	\$2,229	208	YM2743RPCMD382	\$2,879	\$3,829	191
YM2040SNPFNZH84	\$1,679	\$2,229	208	YM2743RPCMD383	\$2,879	\$3,829	191
YM2040SNPFNZH86	\$1,679	\$2,229	208	YM2743RPCMD3K76	\$2,699	\$3,599	191
YM2430RCFPD3	\$899	\$1,199	199	YM2743RPCMD3K77	\$2,699	\$3,599	191
YM2430RCFPD4	\$899	\$1,199	199	YM2743RPCMD3K82	\$3,079	\$4,099	191
YM2430RGFPD3	\$1,049	\$1,399	199	YM2743RPCMD3K83	\$3,079	\$4,099	191
YM2430RIFPD3	\$1,199		199	YM3030RCFPD4	\$1,079		199
YM2430RIFPD4	\$1,199	\$1,599	199	YM3040RCFPD3	\$1,129		200
YM2430RPFPD3	\$1,129	\$1,499	199	YM3040RCFPD4	\$1,129		200
YM2430RPFPD3K	\$1,399	\$1,989	199	YM3040RGFPD3	\$1,279		200
YM2430RSFPD3	\$1,049	\$1,399	199	YM3040RIFPD3	\$1,449	\$1,929	200
YM2440RCFPD3	\$949	\$1,249	199	YM3040RIFPD4	\$1,449		200
YM2440RCFPD4	\$949	\$1,249	199	YM3040RPFPD3K	\$1,649		200
YM2440RGFPD3	\$1,099	\$1,449	199	YM3040RSFPD3	\$1,279		200
YM2440RIFPD3	\$1,279	\$1,699	199	YM3141RPSMD376	\$2,249		190
YM2440RIFPD4	\$1,279	\$1,699	199	YM3141RPSMD377	\$2,249		190
YM2440RPFPD3	\$1,199	\$1,599	199	YM3141RPSMD382	\$2,629		190
YM2440RPFPD3K	\$1,449	\$1,929	199	YM3141RPSMD383	\$2,629		190
YM2440RSFPD3	\$1,099	\$1,449	199	YM3141RPSMD3K76	\$2,349		190
YM2531RPSMD376	\$1,649	\$2,199	190	YM3141RPSMD3K77	\$2,349		190
YM2531RPSMD377	\$1,649	\$2,199	190	YM3141RPSMD3K82	\$2,699	\$3,599	190





Model	Price USD	Price CAD	Page
YM3141RPSMD3K83	\$2,699	\$3,599	190
YM3343RPCMD376	\$2,729	\$3,629	191
YM3343RPCMD377	\$2,729	\$3,629	191
YM3343RPCMD382	\$3,129	\$4,149	191
YM3343RPCMD383	\$3,129	\$4,149	191
YM3343RPCMD3K76	\$2,799	\$3,729	191
YM3343RPCMD3K77	\$2,799	\$3,729	191
YM3343RPCMD3K82	\$3,249	\$4,329	191
YM3343RPCMD3K83	\$3,249	\$4,329	191
YM3630RCFPD3	\$1,199	\$1,599	200
YM3630RIFPD3	\$1,529	\$2,029	200
YM3640RCFPD3	\$1,279	\$1,699	200
YM3640RCFPD4	\$1,279	\$1,699	200
YM3640RGFPD3	\$1,449	\$1,929	200
YM3640RIFPD3	\$1,649	\$2,199	200
YM3640RIFPD4	\$1,649	\$2,199	200
YM3640RPFPD3	\$1,529	\$2,029	200
YM3640RPFPD3K	\$1,799	\$2,399	200
YM3640RSFPD3	\$1,449	\$1,929	200
YM4836RCFPD3P	\$1,699	\$2,249	200
YM4836RCFPD4P	\$1,699	\$2,249	200
YM4836RGFPD3P	\$1,899	\$2,529	200
YM4836RIFPD3P	\$2,149	\$2,989	200
YM4836RIFPD4P	\$2,149	\$2,989	200
YM4836RPFPD3P	\$2,079	\$2,779	200
YM4836RSFPD3P	\$1,899	\$2,529	200









COLORS AND FINISHES

robern.com/colors-finishes

GLASS ESSENTIAL PALETTE





MATTE SLATE (17)

MATTE BLACK (28)

BRUSHED BRONZE (75)

MATTE BLACK (83)





GLASS INSPIRE PALETTE



SATIN WHITE (19)

SATIN BRONZE (12)

MATTE SAND (16)

GLASS CLASSIC PALETTE

MATTE GRAY (27)

METAL FINISHES



CHROME (76)

MATTE GOLD (82)



BRUSHED BLACK (74)

MATTE WHITE (63)

MINERAL CAST VANITY TOPS



GLASS VANITY TOPS



CRAFT SERIES WOOD FINISHES



NATURAL GRAY (201)



LIGHT GRAY OAK (203)



GRAY OAK (205)



HONEY OAK (207)





DARK BURNT OAK (212)



MATTE BLACK OAK (215)



WALNUT (218)

NORI (221)



CRAFT SERIES METAL FINISHES





LIGHT BURNT OAK (206) IRON BLACK (68)



LIGHT OAK (208)

GREIGE OAK (202)



WEATHERED OAK DRIFT (210)



DRIFTED MATTE BROWN







ENGINEERED STONE VANITY TOPS








BRUSHED PEWTER (69)

AGED BRASS (87)











robern

Designed to feel beautiful

At Robern, beauty isn't just seen, it's felt.

Every single product we make puts you at the heart of its design – so, they not only look beautiful, but also instill a sense of joy, confidence and satisfaction to those who use them.

Since 1968, Robern has become a symbol of American craftsmanship, weaving thoughtful technology and seamless design to reimagine the spaces that make us feel beautiful.

robern.com contactus@robern.com 800-877-2376









Scan for product lead times





Scan for product literature

